1.a.	APPOINTMENT TO PART-TIM							
	EMPLOYEE TYPE	NAME	POSITION	FTE	SALARY	CLASS, STEP	EFFECTIVE DATE	EXPIRATION DATI
	Part-time	Shane Batyr	Physical Education Teacher	0.10	\$5,723.33	B, Step 1	9/14/2023	6/30/2023
	Fait-time	Share batyr	Filysical Education Teacher	0.10	<i>ŞJ,123.33</i>	в, этер 1	5/14/2025	0/30/2023
1.b.	ANNUAL STIPENDS							
	PROGRAM	LOCATION	NAME			STIPEND		EFFECTIVE DATE
	Team Leader	Middle School	Valentina Gatti			\$500.00	per year	9/1/23 - 6/30/24
	Team Leader	Middle School	Bonnie Hersch			\$500.00	per year	9/1/23 - 6/30/24
	Team Leader	Middle School	Thomas Vereline			\$1,000.00	per year	9/1/23 - 6/30/24
	Team Leader	Middle School	Erin Sherlock			\$1,000.00	per year	9/1/23 - 6/30/24
	Team Leader	Middle School	Christina Bewick			\$1,000.00	per year	9/1/23 - 6/30/24
	Team Leader	Middle School	Christen Bellucci			\$1,000.00	per year	9/1/23 - 6/30/24
	Team Leader	Middle School	Victoria Briguglio			\$1,000.00	per year	9/1/23 - 6/30/24
	Elementary Model Teacher	Forest Lake	Robin Conte			\$1,000.00	per year	9/1/23 - 6/30/24
1.c.	EXTRA HOURS EMPLOYEE TYPE	NAME	POSITION		LOCATION	Max	SALARY	
	Summer	Hildi Dzigas	Nurse		Middle School	25.5 hours	per contract	
	Summer	Laurie Puglisi Combs	Nurse		High School	65 hours	per contract	
	Jummer	Laune rugiisi comos	Nulse			05 110013	per contract	
1.d.	RESCISSION OF CLUB/EXTRAC	URRICULAR APPOINTMENTS						
	BUILDING	ACTIVITY	POSITION		ADVISOR	STIPEND		
	Middle School	Homework Central (1)	Advisor		Jaclyn Gentilesco	\$867.83		
	Middle School	Homework Central (2)	Advisor		Corrie Harris	\$867.83		
	Middle School	Homework Central (3)	Advisor		Tina Ward	\$867.83		
	Middle School	Homework Central (4)	Advisor		Ashley Azzata	\$867.83		
	Middle School	Homework Central (5)	Advisor		Kristy Morgan	\$867.83		
	Middle School	Homework Central (6)	Advisor		Jennifer Holden	\$867.83		
1.e.	EXTRACURRICULAR CLUB OFF	FRING						
	BUILDING	CLUB			FREQUENCY	STIPEND		
		Math Honor Society				\$808.75		
	High School							
	High School	Wath Honor Society						
L.f.	APPOINTMENT TO CLUB/EXT	RACURRICULAR ACTIVITIES						
L.f.	APPOINTMENT TO CLUB/EXTI BUILDING	RACURRICULAR ACTIVITIES ACTIVITY	POSITION		ADVISOR	STIPEND		
L.f.	APPOINTMENT TO CLUB/EXTI BUILDING Middle School	RACURRICULAR ACTIVITIES ACTIVITY Homework Central (1)	Advisor		Jaclyn Gentilesco	\$650.88		
L.f.	APPOINTMENT TO CLUB/EXTI BUILDING Middle School Middle School	RACURRICULAR ACTIVITIES ACTIVITY Homework Central (1) Homework Central (2)	Advisor Advisor		Jaclyn Gentilesco Corrie Harris	\$650.88 \$650.88		
L.f.	APPOINTMENT TO CLUB/EXTI BUILDING Middle School Middle School Middle School	RACURRICULAR ACTIVITIES ACTIVITY Homework Central (1) Homework Central (2) Homework Central (3)	Advisor Advisor Advisor		Jaclyn Gentilesco Corrie Harris Tina Ward	\$650.88 \$650.88 \$650.88		
l.f.	APPOINTMENT TO CLUB/EXT BUILDING Middle School Middle School Middle School Middle School	RACURRICULAR ACTIVITIES ACTIVITY Homework Central (1) Homework Central (2) Homework Central (3) Homework Central (4)	Advisor Advisor Advisor Advisor		Jaclyn Gentilesco Corrie Harris Tina Ward Ashley Azzata	\$650.88 \$650.88 \$650.88 \$650.88		
L.f.	APPOINTMENT TO CLUB/EXT BUILDING Middle School Middle School Middle School Middle School Middle School Middle School	RACURRICULAR ACTIVITIES ACTIVITY Homework Central (1) Homework Central (2) Homework Central (3) Homework Central (4) Homework Central (5)	Advisor Advisor Advisor Advisor Advisor		Jaclyn Gentilesco Corrie Harris Tina Ward Ashley Azzata Kristy Morgan	\$650.88 \$650.88 \$650.88 \$650.88 \$650.88 \$650.88		
l.f.	APPOINTMENT TO CLUB/EXT BUILDING Middle School Middle School Middle School Middle School Middle School Middle School Middle School	RACURRICULAR ACTIVITIES ACTIVITY Homework Central (1) Homework Central (2) Homework Central (3) Homework Central (4) Homework Central (5) Homework Central (6)	Advisor Advisor Advisor Advisor Advisor Advisor		Jaclyn Gentilesco Corrie Harris Tina Ward Ashley Azzata Kristy Morgan Jennifer Holden	\$650.88 \$650.88 \$650.88 \$650.88 \$650.88 \$650.88 \$650.88		
L.f.	APPOINTMENT TO CLUB/EXT BUILDING Middle School Middle School Middle School Middle School Middle School Middle School Middle School Middle School	RACURRICULAR ACTIVITIES ACTIVITY Homework Central (1) Homework Central (2) Homework Central (3) Homework Central (4) Homework Central (5) Homework Central (6) Homework Central (7)	Advisor Advisor Advisor Advisor Advisor Advisor Advisor Advisor		Jaclyn Gentilesco Corrie Harris Tina Ward Ashley Azzata Kristy Morgan Jennifer Holden Diane Garey	\$650.88 \$650.88 \$650.88 \$650.88 \$650.88 \$650.88 \$650.88 \$650.88		
l.f.	APPOINTMENT TO CLUB/EXT BUILDING Middle School Middle School Middle School Middle School Middle School Middle School Middle School Middle School Middle School	RACURRICULAR ACTIVITIES ACTIVITY Homework Central (1) Homework Central (2) Homework Central (3) Homework Central (4) Homework Central (5) Homework Central (6) Homework Central (7) Homework Central (8)	Advisor Advisor Advisor Advisor Advisor Advisor Advisor Advisor		Jaclyn Gentilesco Corrie Harris Tina Ward Ashley Azzata Kristy Morgan Jennifer Holden Diane Garey Debra Nimmo	\$650.88 \$650.88 \$650.88 \$650.88 \$650.88 \$650.88 \$650.88 \$650.88 \$650.88		
l.f.	APPOINTMENT TO CLUB/EXT BUILDING Middle School Middle School Middle School Middle School Middle School Middle School Middle School Middle School Middle School Middle School	RACURRICULAR ACTIVITIES ACTIVITY Homework Central (1) Homework Central (2) Homework Central (3) Homework Central (4) Homework Central (5) Homework Central (6) Homework Central (7) Homework Central (8) 6th Grade Advisor	Advisor Advisor Advisor Advisor Advisor Advisor Advisor Advisor Co-advisor		Jaclyn Gentilesco Corrie Harris Tina Ward Ashley Azzata Kristy Morgan Jennifer Holden Diane Garey Debra Nimmo Coleen Nicolosi	\$650.88 \$650.88 \$650.88 \$650.88 \$650.88 \$650.88 \$650.88 \$650.88 \$650.88 \$650.88 \$419.88		
L.f.	APPOINTMENT TO CLUB/EXT BUILDING Middle School Middle School	RACURRICULAR ACTIVITIES ACTIVITY Homework Central (1) Homework Central (2) Homework Central (3) Homework Central (4) Homework Central (5) Homework Central (6) Homework Central (7) Homework Central (8) 6th Grade Advisor 6th Grade Advisor	Advisor Advisor Advisor Advisor Advisor Advisor Advisor Advisor		Jaclyn Gentilesco Corrie Harris Tina Ward Ashley Azzata Kristy Morgan Jennifer Holden Diane Garey Debra Nimmo	\$650.88 \$650.88 \$650.88 \$650.88 \$650.88 \$650.88 \$650.88 \$650.88 \$650.88 \$650.88 \$419.88 \$419.88		
L.f.	APPOINTMENT TO CLUB/EXT BUILDING Middle School Middle School Middle School Middle School Middle School Middle School Middle School Middle School Middle School Middle School	RACURRICULAR ACTIVITIES ACTIVITY Homework Central (1) Homework Central (2) Homework Central (3) Homework Central (4) Homework Central (5) Homework Central (6) Homework Central (7) Homework Central (8) 6th Grade Advisor	Advisor Advisor Advisor Advisor Advisor Advisor Advisor Advisor Co-advisor		Jaclyn Gentilesco Corrie Harris Tina Ward Ashley Azzata Kristy Morgan Jennifer Holden Diane Garey Debra Nimmo Coleen Nicolosi	\$650.88 \$650.88 \$650.88 \$650.88 \$650.88 \$650.88 \$650.88 \$650.88 \$650.88 \$650.88 \$419.88		
L.f.	APPOINTMENT TO CLUB/EXT BUILDING Middle School Middle School	RACURRICULAR ACTIVITIES ACTIVITY Homework Central (1) Homework Central (2) Homework Central (3) Homework Central (4) Homework Central (5) Homework Central (6) Homework Central (7) Homework Central (8) 6th Grade Advisor 6th Grade Advisor	Advisor Advisor Advisor Advisor Advisor Advisor Advisor Advisor Co-advisor Co-advisor		Jaclyn Gentilesco Corrie Harris Tina Ward Ashley Azzata Kristy Morgan Jennifer Holden Diane Garey Debra Nimmo Coleen Nicolosi Ashley Chamberlain	\$650.88 \$650.88 \$650.88 \$650.88 \$650.88 \$650.88 \$650.88 \$650.88 \$650.88 \$650.88 \$419.88 \$419.88		
1.f.	APPOINTMENT TO CLUB/EXTI BUILDING Middle School Middle School	RACURRICULAR ACTIVITIES ACTIVITY Homework Central (1) Homework Central (2) Homework Central (3) Homework Central (4) Homework Central (5) Homework Central (6) Homework Central (7) Homework Central (8) 6th Grade Advisor 6th Grade Advisor Dance (Fall & Winter)	Advisor Advisor Advisor Advisor Advisor Advisor Advisor Co-advisor Co-advisor Advisor		Jaclyn Gentilesco Corrie Harris Tina Ward Ashley Azzata Kristy Morgan Jennifer Holden Diane Garey Debra Nimmo Coleen Nicolosi Ashley Chamberlain Jaclyn Williams	\$650.88 \$650.88 \$650.88 \$650.88 \$650.88 \$650.88 \$650.88 \$650.88 \$650.88 \$419.88 \$419.88 \$419.88 \$3,023.50		
l.f.	APPOINTMENT TO CLUB/EXTI BUILDING Middle School Middle School	RACURRICULAR ACTIVITIES ACTIVITY Homework Central (1) Homework Central (2) Homework Central (3) Homework Central (4) Homework Central (5) Homework Central (6) Homework Central (7) Homework Central (8) 6th Grade Advisor 6th Grade Advisor Dance (Fall & Winter) MS Art Jr. Honor Society	Advisor Advisor Advisor Advisor Advisor Advisor Advisor Co-advisor Co-advisor Advisor Advisor Advisor Advisor		Jaclyn Gentilesco Corrie Harris Tina Ward Ashley Azzata Kristy Morgan Jennifer Holden Diane Garey Debra Nimmo Coleen Nicolosi Ashley Chamberlain Jaclyn Williams Jamie Rash-Flynn	\$650.88 \$650.88 \$650.88 \$650.88 \$650.88 \$650.88 \$650.88 \$650.88 \$419.88 \$419.88 \$419.88 \$3,023.50 \$808.75		
l.f.	APPOINTMENT TO CLUB/EXTI BUILDING Middle School Middle School	RACURRICULAR ACTIVITIES ACTIVITY Homework Central (1) Homework Central (2) Homework Central (3) Homework Central (4) Homework Central (5) Homework Central (6) Homework Central (7) Homework Central (8) 6th Grade Advisor 6th Grade Advisor Dance (Fall & Winter) MS Art Jr. Honor Society Drama Production Director	Advisor Advisor Advisor Advisor Advisor Advisor Advisor Co-advisor Co-advisor Advisor Advisor Advisor Advisor Advisor Advisor		Jaclyn Gentilesco Corrie Harris Tina Ward Ashley Azzata Kristy Morgan Jennifer Holden Diane Garey Debra Nimmo Coleen Nicolosi Ashley Chamberlain Jaclyn Williams Jamie Rash-Flynn Kristin Piciullo	\$650.88 \$650.88 \$650.88 \$650.88 \$650.88 \$650.88 \$650.88 \$650.88 \$419.88 \$419.88 \$419.88 \$3,023.50 \$808.75 \$2,939.50		
l.f.	APPOINTMENT TO CLUB/EXTI BUILDING Middle School Middle School	RACURRICULAR ACTIVITIES ACTIVITY Homework Central (1) Homework Central (2) Homework Central (3) Homework Central (4) Homework Central (5) Homework Central (6) Homework Central (7) Homework Central (8) 6th Grade Advisor 6th Grade Advisor Dance (Fall & Winter) MS Art Jr. Honor Society Drama Production Director Drama Asst. Director	Advisor Advisor Advisor Advisor Advisor Advisor Advisor Co-advisor Advisor Advisor Advisor Advisor Advisor Advisor Advisor Advisor		Jaclyn Gentilesco Corrie Harris Tina Ward Ashley Azzata Kristy Morgan Jennifer Holden Diane Garey Debra Nimmo Coleen Nicolosi Ashley Chamberlain Jaclyn Williams Jamie Rash-Flynn Kristin Piciullo Sameerah Cassidy	\$650.88 \$650.88 \$650.88 \$650.88 \$650.88 \$650.88 \$650.88 \$650.88 \$419.88 \$419.88 \$419.88 \$3,023.50 \$808.75 \$2,939.50 \$2,519.50		

.f.	APPOINTMENT TO CLUB/E	EXTRACURRICULAR ACTIVITIES (cont'o	d)				
	BUILDING	ACTIVITY	POSITION	ADVISOR	STIPEND		
	Wantagh Elementary	Student Council	Co-advisor	Grace Hostetter	\$404.38		
	Wantagh Elementary	Student Council	Co-advisor	Jillian leRoy	\$404.38		
	High School	Dance (Fall & Winter)	Co-advisor	Danielle Fisher	\$4,429.50		
	High School	Dance (Fall & Winter)	Co-advisor	Kimberly Davis	\$2,953.00		
g.	APPOINTMENT TO COACH	ING ASSIGNMENT					
0	SEASON	ACTIVITY	POSITION	ADVISOR	STIPEND		
	Fall	Soccer - Boys	8th Grade Head Coach	Joseph Moritz	\$4,429.00		
h.	APPOINTMENT OF INSTRU	ICTIONAL SUBSTITUTES					
	EMPLOYEE TYPE	NAME	POSITION	LOCATION	RATE		EFFECTIVE DATES
	Part-time	Kristian Abuin	Permanent Substitute	Middle School	\$130.00	per day	9/15/23 - 5/31/2
	Part-time	Demetra Spirou	Permanent Substitute	Middle School	\$130.00	per day	9/11/23 - 5/31/2
	Part-time	Raymond Grohosky	Permanent Substitute	Middle School	\$130.00	per day	9/13/23 - 5/31/2
	Part-time	Breanne Kelleher	Permanent Substitute	Forest Lake Elementary	\$130.00	per day	10/2/23 - 5/31/2
	Part-time	Wendy Badillo	Per Diem Substitute	Districtwide	\$130.00	per day	2023 - 2024
	Part-time	Kristin Tassone	Per Diem Substitute	Districtwide	\$130.00	per day	2023 - 2024 2023 - 2024
KSC a.	ONNEL ACTIONS - CI	VIL SERVICE					
a .	EMPLOYEE TYPE	NAME	POSITION	LOCATION			EFFECTIVE DATE
	and the second se						9/5/2023
b.	Full-time REQUEST FOR LEAVE OF A LEAVE TYPE	Gina Wright BSENCE NAME	Teacher Aide POSITION	Wantagh Elementary			
.b.	REQUEST FOR LEAVE OF A	BSENCE					EFFECTIVE DATES
	REQUEST FOR LEAVE OF A LEAVE TYPE	BSENCE NAME	POSITION	LOCATION			EFFECTIVE DATE
	REQUEST FOR LEAVE OF A LEAVE TYPE FMLA	BSENCE NAME	POSITION	LOCATION	то		EFFECTIVE DATES
	REQUEST FOR LEAVE OF A LEAVE TYPE FMLA CHANGES IN FTE	BSENCE NAME Kathleen Lux	POSITION Teacher Aide	LOCATION High School	TO 1.00		EFFECTIVE DATE 9/1/23 - 11/23/2
	REQUEST FOR LEAVE OF A LEAVE TYPE FMLA CHANGES IN FTE EMPLOYEE TYPE	BSENCE NAME Kathleen Lux NAME	POSITION Teacher Aide POSITION	LOCATION High School			EFFECTIVE DATE 9/1/23 - 11/23/2 EFFECTIVE DATE
с.	REQUEST FOR LEAVE OF A LEAVE TYPE FMLA CHANGES IN FTE EMPLOYEE TYPE Full-time	BSENCE NAME Kathleen Lux NAME Judy Wing Valerie Mazzuka	POSITION Teacher Aide POSITION Account Clerk	LOCATION High School FROM 0.75	1.00		EFFECTIVE DATE 9/1/23 - 11/23/2 EFFECTIVE DATE 10/1/2023
2.	REQUEST FOR LEAVE OF A LEAVE TYPE FMLA CHANGES IN FTE EMPLOYEE TYPE Full-time Part-time	BSENCE NAME Kathleen Lux NAME Judy Wing Valerie Mazzuka	POSITION Teacher Aide POSITION Account Clerk	LOCATION High School FROM 0.75	1.00	CLASS, STEP	EFFECTIVE DATE: 9/1/23 - 11/23/2 EFFECTIVE DATE 10/1/2023
с.	REQUEST FOR LEAVE OF A LEAVE TYPE FMLA CHANGES IN FTE EMPLOYEE TYPE Full-time Part-time APPOINTMENT OF CIVIL SU	BSENCE NAME Kathleen Lux NAME Judy Wing Valerie Mazzuka ERVICE PERSONNEL	POSITION Teacher Aide POSITION Account Clerk School Monitor	LOCATION High School FROM 0.75 0.36	1.00 0.64	CLASS, STEP per hour	EFFECTIVE DATES 9/1/23 - 11/23/2 EFFECTIVE DATE 10/1/2023 9/26/2023
2.	REQUEST FOR LEAVE OF A LEAVE TYPE FMLA CHANGES IN FTE EMPLOYEE TYPE Full-time Part-time APPOINTMENT OF CIVIL SI EMPLOYEE TYPE	BSENCE NAME Kathleen Lux NAME Judy Wing Valerie Mazzuka ERVICE PERSONNEL NAME	POSITION Teacher Aide POSITION Account Clerk School Monitor POSITION	LOCATION High School FROM 0.75 0.36 LOCATION	1.00 0.64 SALARY	-	EFFECTIVE DATES 9/1/23 - 11/23/2 EFFECTIVE DATE 10/1/2023 9/26/2023 EFFECTIVE DATE
с.	REQUEST FOR LEAVE OF A LEAVE TYPE FMLA CHANGES IN FTE EMPLOYEE TYPE Full-time APPOINTMENT OF CIVIL SI EMPLOYEE TYPE Full-time Full-time	BSENCE NAME Kathleen Lux NAME Judy Wing Valerie Mazzuka ERVICE PERSONNEL NAME Leah Kauderer	POSITION Teacher Aide POSITION Account Clerk School Monitor POSITION Teacher Aide	LOCATION High School FROM 0.75 0.36 LOCATION Wantagh Elementary	1.00 0.64 SALARY per contract	per hour	EFFECTIVE DATES 9/1/23 - 11/23/2 EFFECTIVE DATE 10/1/2023 9/26/2023 EFFECTIVE DATE 9/18/2023
с.	REQUEST FOR LEAVE OF A LEAVE TYPE FMLA CHANGES IN FTE EMPLOYEE TYPE Full-time APPOINTMENT OF CIVIL SI EMPLOYEE TYPE Full-time Full-time Full-time Full-time Full-time Full-time Full-time	BSENCE NAME Kathleen Lux NAME Judy Wing Valerie Mazzuka ERVICE PERSONNEL NAME Leah Kauderer Christina Heisler	POSITION Teacher Aide POSITION Account Clerk School Monitor POSITION Teacher Aide Teacher Aide	LOCATION High School FROM 0.75 0.36 LOCATION Wantagh Elementary Wantagh Elementary	1.00 0.64 SALARY per contract per contract per contract	per hour per hour per hour	EFFECTIVE DATE: 9/1/23 - 11/23/2 EFFECTIVE DATE 10/1/2023 9/26/2023 EFFECTIVE DATE 9/18/2023 9/22/2023 9/22/2023
c.	REQUEST FOR LEAVE OF A LEAVE TYPE FMLA CHANGES IN FTE EMPLOYEE TYPE Full-time APPOINTMENT OF CIVIL SI EMPLOYEE TYPE Full-time	BSENCE NAME Kathleen Lux NAME Judy Wing Valerie Mazzuka ERVICE PERSONNEL NAME Leah Kauderer Christina Heisler Marian Albano	POSITION Teacher Aide POSITION Account Clerk School Monitor POSITION Teacher Aide Teacher Aide Teacher Aide Teacher Aide Lunch Monitor	LOCATION High School FROM 0.75 0.36 LOCATION Wantagh Elementary Wantagh Elementary Wantagh Elementary Wantagh Elementary Wantagh Elementary Wantagh Elementary	1.00 0.64 SALARY per contract per contract per contract per contract	per hour per hour per hour per hour	EFFECTIVE DATE 9/1/23 - 11/23/2 EFFECTIVE DATE 10/1/2023 9/26/2023 EFFECTIVE DATE 9/18/2023 9/22/2023 9/22/2023 9/22/2023
с.	REQUEST FOR LEAVE OF A LEAVE TYPE FMLA CHANGES IN FTE EMPLOYEE TYPE Full-time APPOINTMENT OF CIVIL SI EMPLOYEE TYPE Full-time	BSENCE NAME Kathleen Lux NAME Judy Wing Valerie Mazzuka ERVICE PERSONNEL NAME Leah Kauderer Christina Heisler Marian Albano Monica Maresca Alexander Stacy	POSITION Teacher Aide POSITION Account Clerk School Monitor POSITION Teacher Aide Teacher Aide Teacher Aide Teacher Aide Lunch Monitor Teacher Aide	LOCATION High School FROM 0.75 0.36 LOCATION Wantagh Elementary Wantagh Elementary Wantagh Elementary Wantagh Elementary Wantagh Elementary High School	1.00 0.64 SALARY per contract per contract per contract per contract per contract	per hour per hour per hour per hour per hour	EFFECTIVE DATE: 9/1/23 - 11/23/2 EFFECTIVE DATE 10/1/2023 9/26/2023 EFFECTIVE DATE 9/18/2023 9/22/2023 9/22/2023 9/22/2023 9/22/2023
c.	REQUEST FOR LEAVE OF A LEAVE TYPE FMLA CHANGES IN FTE EMPLOYEE TYPE Full-time APPOINTMENT OF CIVIL SI EMPLOYEE TYPE Full-time	BSENCE NAME Kathleen Lux NAME Judy Wing Valerie Mazzuka ERVICE PERSONNEL NAME Leah Kauderer Christina Heisler Marian Albano Monica Maresca	POSITION Teacher Aide POSITION Account Clerk School Monitor POSITION Teacher Aide Teacher Aide Teacher Aide Teacher Aide Lunch Monitor	LOCATION High School FROM 0.75 0.36 LOCATION Wantagh Elementary Wantagh Elementary Wantagh Elementary Wantagh Elementary Wantagh Elementary Wantagh Elementary	1.00 0.64 SALARY per contract per contract per contract per contract	per hour per hour per hour per hour	EFFECTIVE DATES 9/1/23 - 11/23/23 EFFECTIVE DATE 10/1/2023 9/26/2023 EFFECTIVE DATE 9/18/2023 9/22/2023 9/22/2023 9/22/2023
c. d.	REQUEST FOR LEAVE OF A LEAVE TYPE FMLA CHANGES IN FTE EMPLOYEE TYPE Full-time Part-time FUIL-time FUIL-time Full-time	BSENCE NAME Kathleen Lux Judy Wing Valerie Mazzuka ERVICE PERSONNEL NAME Leah Kauderer Christina Heisler Marian Albano Monica Maresca Alexander Stacy Angelo Pizzicarola Gabriella Delwey	POSITION Teacher Aide POSITION Account Clerk School Monitor POSITION Teacher Aide Teacher Aide Teacher Aide Lunch Monitor Teacher Aide Cleaner	LOCATION High School FROM 0.75 0.36 LOCATION Wantagh Elementary Wantagh Elementary Wantagh Elementary Wantagh Elementary Wantagh Elementary High School TBD	1.00 0.64 SALARY per contract per contract per contract per contract per contract \$43,443.00	per hour per hour per hour per hour per hour per year	EFFECTIVE DATES 9/1/23 - 11/23/2 EFFECTIVE DATE 10/1/2023 9/26/2023 EFFECTIVE DATE 9/18/2023 9/22/2023 9/22/2023 9/22/2023 9/22/2023 10/2/2023
c. d.	REQUEST FOR LEAVE OF A LEAVE TYPE FMLA CHANGES IN FTE EMPLOYEE TYPE Full-time Part-time FUIL-time FUIL-time Full-time	BSENCE NAME Kathleen Lux NAME Judy Wing Valerie Mazzuka ERVICE PERSONNEL NAME Leah Kauderer Christina Heisler Marian Albano Monica Maresca Alexander Stacy Angelo Pizzicarola	POSITION Teacher Aide POSITION Account Clerk School Monitor POSITION Teacher Aide Teacher Aide Teacher Aide Lunch Monitor Teacher Aide Cleaner	LOCATION High School FROM 0.75 0.36 LOCATION Wantagh Elementary Wantagh Elementary Wantagh Elementary Wantagh Elementary Wantagh Elementary High School TBD	1.00 0.64 SALARY per contract per contract per contract per contract per contract \$43,443.00	per hour per hour per hour per hour per hour per year	EFFECTIVE DATES 9/1/23 - 11/23/2 EFFECTIVE DATE 10/1/2023 9/26/2023 EFFECTIVE DATE 9/18/2023 9/22/2023 9/22/2023 9/22/2023 9/22/2023 10/2/2023
c. d.	REQUEST FOR LEAVE OF A LEAVE TYPE FMLA CHANGES IN FTE EMPLOYEE TYPE Full-time Part-time Full-time	BSENCE NAME Kathleen Lux NAME Judy Wing Valerie Mazzuka ERVICE PERSONNEL NAME Leah Kauderer Christina Heisler Marian Albano Monica Maresca Alexander Stacy Angelo Pizzicarola Gabriella Delwey	POSITION Teacher Aide POSITION Account Clerk School Monitor POSITION Teacher Aide Teacher Aide Teacher Aide Lunch Monitor Teacher Aide Cleaner Occupational Therapist	LOCATION High School FROM 0.75 0.36 LOCATION Wantagh Elementary Wantagh Elementary Wantagh Elementary Wantagh Elementary Wantagh Elementary High School TBD Mandalay Elementary	1.00 0.64 SALARY per contract per contract per contract per contract per contract \$43,443.00 \$63,000.00 RATE	per hour per hour per hour per hour per hour per year per year	EFFECTIVE DATES 9/1/23 - 11/23/2 EFFECTIVE DATE 10/1/2023 9/26/2023 EFFECTIVE DATE 9/18/2023 9/22/2023 9/22/2023 9/22/2023 9/22/2023 10/22/2023 10/20/2023
c. d.	REQUEST FOR LEAVE OF A LEAVE TYPE FMLA CHANGES IN FTE EMPLOYEE TYPE Full-time Part-time Full-time Part-time	BSENCE NAME Kathleen Lux NAME Judy Wing Valerie Mazzuka ERVICE PERSONNEL NAME Leah Kauderer Christina Heisler Marian Albano Monica Maresca Alexander Stacy Angelo Pizzicarola Gabriella Delwey NSTRUCTIONAL SUBSTITUTES NAME Kyle Naverson	POSITION Teacher Aide POSITION Account Clerk School Monitor POSITION Teacher Aide Teacher Aide Teacher Aide Lunch Monitor Teacher Aide Cleaner Occupational Therapist POSITION Teacher Aide	LOCATION High School FROM 0.75 0.36 LOCATION Wantagh Elementary Wantagh Elementary Wantagh Elementary Wantagh Elementary High School TBD Mandalay Elementary LOCATION Districtwide	1.00 0.64 SALARY per contract per contract per contract per contract per contract \$43,443.00 \$63,000.00 RATE \$16.00	per hour per hour per hour per hour per year per year per year	EFFECTIVE DATES 9/1/23 - 11/23/2 EFFECTIVE DATE 10/1/2023 9/26/2023 EFFECTIVE DATE 9/18/2023 9/22/2023 9/22/2023 9/22/2023 10/22/2023 10/22/2023 10/20/2023 EFFECTIVE DATE 9/18/2023
c. d.	REQUEST FOR LEAVE OF A LEAVE TYPE FMLA CHANGES IN FTE EMPLOYEE TYPE Full-time Part-time Full-time Part-time Part-time Part-time Part-time Part-time	BSENCE NAME Kathleen Lux NAME Judy Wing Valerie Mazzuka ERVICE PERSONNEL NAME Leah Kauderer Christina Heisler Marian Albano Monica Maresca Alexander Stacy Angelo Pizzicarola Gabriella Delwey STRUCTIONAL SUBSTITUTES NAME Kyle Naverson Angela Mansfield	POSITION Teacher Aide POSITION Account Clerk School Monitor POSITION Teacher Aide Teacher Aide Teacher Aide Lunch Monitor Teacher Aide Cleaner Occupational Therapist POSITION Teacher Aide Teacher Aide	LOCATION High School FROM 0.75 0.36 LOCATION Wantagh Elementary Wantagh Elementary Wantagh Elementary Wantagh Elementary Wantagh Elementary High School TBD Mandalay Elementary LOCATION Districtwide Districtwide	1.00 0.64 SALARY per contract per contract per contract per contract per contract \$43,443.00 \$63,000.00 RATE \$16.00 \$16.00	per hour per hour per hour per hour per year per year per hour per hour	EFFECTIVE DATES 9/1/23 - 11/23/23 EFFECTIVE DATE 10/1/2023 9/26/2023 EFFECTIVE DATE 9/18/2023 9/22/2023 9/22/2023 9/22/2023 10/22/2023 10/20/2023 EFFECTIVE DATE 9/18/2023 9/22/2023
c. d.	REQUEST FOR LEAVE OF A LEAVE TYPE FMLA CHANGES IN FTE EMPLOYEE TYPE Full-time Part-time Full-time Part-time Part-time Part-time Part-time Part-time Part-time Part-time	BSENCE NAME Kathleen Lux NAME Judy Wing Valerie Mazzuka ERVICE PERSONNEL NAME Leah Kauderer Christina Heisler Marian Albano Monica Maresca Alexander Stacy Angelo Pizzicarola Gabriella Delwey STRUCTIONAL SUBSTITUTES NAME Kyle Naverson Angela Mansfield Aida Gress	POSITION Teacher Aide POSITION Account Clerk School Monitor POSITION Teacher Aide Teacher Aide Teacher Aide Lunch Monitor Teacher Aide Cleaner Occupational Therapist POSITION Teacher Aide Teacher Aide Teacher Aide	LOCATION High School FROM 0.75 0.36 LOCATION Wantagh Elementary Wantagh Elementary Wantagh Elementary Wantagh Elementary Wantagh Elementary High School TBD Mandalay Elementary ELOCATION Districtwide Districtwide Districtwide	1.00 0.64 SALARY per contract per contract per contract per contract s43,443.00 \$63,000.00 RATE \$16.00 \$16.00 \$16.00	per hour per hour per hour per hour per year per year per year per hour per hour per hour	EFFECTIVE DATES 9/1/23 - 11/23/23 EFFECTIVE DATE 10/1/2023 9/26/2023 9/22/2023 9/22/2023 9/22/2023 9/22/2023 10/2/2023 10/2/2023 10/20/2023 EFFECTIVE DATE 9/18/2023 9/22/2023 9/22/2023
b. c. d.	REQUEST FOR LEAVE OF A LEAVE TYPE FMLA CHANGES IN FTE EMPLOYEE TYPE Full-time Part-time Full-time Part-time Part-time Part-time Part-time Part-time	BSENCE NAME Kathleen Lux NAME Judy Wing Valerie Mazzuka ERVICE PERSONNEL NAME Leah Kauderer Christina Heisler Marian Albano Monica Maresca Alexander Stacy Angelo Pizzicarola Gabriella Delwey STRUCTIONAL SUBSTITUTES NAME Kyle Naverson Angela Mansfield	POSITION Teacher Aide POSITION Account Clerk School Monitor POSITION Teacher Aide Teacher Aide Teacher Aide Lunch Monitor Teacher Aide Cleaner Occupational Therapist POSITION Teacher Aide Teacher Aide	LOCATION High School FROM 0.75 0.36 LOCATION Wantagh Elementary Wantagh Elementary Wantagh Elementary Wantagh Elementary Wantagh Elementary High School TBD Mandalay Elementary LOCATION Districtwide Districtwide	1.00 0.64 SALARY per contract per contract per contract per contract per contract \$43,443.00 \$63,000.00 RATE \$16.00 \$16.00	per hour per hour per hour per hour per year per year per hour per hour	EFFECTIVE DATES 9/1/23 - 11/23/23 EFFECTIVE DATE 10/1/2023 9/26/2023 9/22/2023 9/22/2023 9/22/2023 9/22/2023 9/22/2023 10/2/2023 10/20/2023 EFFECTIVE DATE 9/18/2023 9/22/2023

NOTE: ITEMS MAY BE DELETED OR ADDED UP UNTIL THE TIME OF THE MEETING

WANTAGH PUBLIC SCHOOLS AGENDA SEPTEMBER 21, 2023

A. <u>Determination of Quorum and Call to Order</u>

- B. <u>Salute to the Flag</u>
- C. <u>Moment of Silence</u>

Joshua Encarnacion Father of Susan Jung Mother of William Bogatz Retiree: Angelo D'Andre

D. <u>Approval of Minutes</u>

August 24, and September 7, 2023

- E. Acknowledgement and Acceptance of Financial Reports and Budget Transfers as Printed
- F. <u>Communications to the Board of Education</u>

A communication was received from:

Katelyn and Liam Hughes Shannon and Joe Dunn Addison Vezzuto Gina Diegnan Katie and Bill Matthies Leanne Forsberg Alyssa Sonnenschien Amanda Abrams Melissa Conroy

- G. <u>Superintendent's Report</u>
- H. <u>Report of the Administration</u>
 - 1. <u>Personnel Actions Instructional Staff</u>
 - a. <u>Appointment to Part-Time Teaching Position</u>

RECOMMENDED MOTION:

"that the attached part-time teacher be approved."

b. <u>Annual Stipends</u>

RECOMMENDED MOTION:

"that the attached annual stipends be approved."

c. <u>Appointment for Extra Hours</u>

<u>RECOMMENDED MOTION</u>:

"that the attached extra hours be approved."

d. <u>Rescission of Club/Extracurricular Appointments</u>

<u>RECOMMENDED MOTION</u>:

"that the attached club/extracurricular rescissions be approved."

e. <u>Extracurricular Club Offering</u>

RECOMMENDED MOTION:

"that the attached extracurricular club offering be approved."

f. Appointment of Club/Extracurricular Activities

RECOMMENDED MOTION:

"that the attached club/extracurricular appointments be approved."

g. <u>Appointment to Coaching Assignment</u>

<u>RECOMMENDED MOTION</u>:

"that the attached coaching assignment be approved."

h. <u>Appointment of Instructional Substitutes</u>

<u>RECOMMENDED MOTION</u>:

"that the attached instructional substitutes be approved."

2. <u>Personnel Actions - Civil Service</u>

a. <u>Retirement</u>

A letter of resignation for the purpose of retirement has been received from a member of our civil service staff. We wish Gina Wright health and happiness in her retirement and thank her for her years of dedicated service.

RECOMMENDED MOTION:

"that the attached resignation for the purpose of retirement be approved."

b. <u>Request for Leave of Absence</u>

RECOMMENDED MOTION:

"that the attached leave of absence be approved."

c. <u>Changes in FTE</u>

RECOMMENDED MOTION:

"that the attached changes in FTE be approved."

d. <u>Appointment of Civil Service Personnel</u>

<u>RECOMMENDED MOTION</u>:

"that the attached civil service personnel appointments be approved."

e. <u>Appointment of Non-Instructional Substitutes</u>

<u>RECOMMENDED MOTION</u>:

"that the attached non-instructional substitute appointments be approved."

3. <u>Contractual and Other Authorizations</u>

a. <u>Special Education Tuition Agreements</u>

Children from the Wantagh School District are attending programs in outof-district placement in other public/private schools in accordance with recommendations of the Committee on Special Education, as approved by the Board of Education.

RECOMMENDED MOTION:

"that the Board of Education approve the following agreements for the 2023-24 school year, and hereby authorize the Board President to execute said agreements:

School_	# of <u>Students</u>	<u>Ref. #</u>
Abilities, Inc. Center Based	3	080640011 080640010 073380005
The Hagedorn Little Village School	1	760835342
Glen Cove City SD	1	110410000"

b. <u>Special Education Services Agreement</u>

The district requests approval of a special education services agreement.

RECOMMENDED MOTION:

"that the Board of Education approve a special education services agreement for related services for parentally placed students for the 2023-24 school year, and hereby authorize the Board President to execute said agreement:

<u>School</u>	# of <u>Students</u>	<u>Ref. #</u>
Hicksville UFSD	2	760837279 760834888"

c. <u>Wantagh-Seaford TRACT Center</u>

The district requests approval of TRACT Center directors and stipends.

RECOMMENDED MOTION:

"that the Board of Education appoint Heather Naughton as Wantagh's Co-Director, Sarah Busch as Seaford's Co-Director, and Stacey Ranzie, as the Mentor of the Wantagh-Seaford TRACT Center for the 2023-24 school year, and further approve a stipend of \$11,000 for each Co-Director and \$5,000 for the Mentor funded through a New York State grant."

d. <u>Wantagh-Seaford TRACT Center Courses Fall/Winter Program</u>

The district requests approval of payment for Wantagh-Seaford TRACT Center instructors, funded through a New York State grant.

RECOMMENDED MOTION:

"that the Board of Education approve payment to instructors for the attached Wantagh-Seaford TRACT Center courses for the fall/winter 2023-24 school year, funded through a New York State grant: (all courses are for 15 hours at \$60 per hour)."

e. <u>Mascot Advisory Committee</u>

The district requests approval of a Mascot Advisory Committee.

RECOMMENDED MOTION:

"that the Board of Education approve the following:

In order to comply with new NYSED regulations regarding the use of indigenous mascots, the Board of Education will form an advisory committee to develop ideas for a new mascot. The Wantagh UFSD Mascot Committee is charged with reviewing the current WHS and WMS

mascot, nickname, and associated imagery and complete two separate tasks:

- 1. Develop ideas for new imagery/logo to accompany the current nickname "the Warriors."
- 2. Develop a completely new nickname, imagery and logo for the district.

This will allow the district to move forward regardless of the outcome of any potential litigation on this topic. The committee will be made up of students, staff, administrators, parents, and alumni."

f. <u>Memorandum of Agreement</u>

A Memorandum of Agreement regarding a WUT employee has been received.

<u>RECOMMENDED MOTION</u>:

"that the Board of Education approve the following resolution:

RESOLVED, that the Board of Education hereby approve the Memorandum of Agreement with a WUT employee, which is on file with the District, and hereby authorize the Board President to execute said agreement."

g. <u>Memorandum of Agreement</u>

A Memorandum of Agreement for an Alternative Retiree Health Insurance Plan has been received.

RECOMMENDED MOTION:

"that the Board of Education approve the following resolution:

RESOLVED, that the Board of Education hereby approve the Memorandum of Agreement from the following units regarding an offer to an alternative health insurance plan to current and future retirees who are Medicare eligible, and hereby authorize the Board President to execute said agreement:

School Administrators Association of Wantagh (SAAW) Wantagh Supervisors Association (WSA) Civil Service Employees' Association (CSEA)"

h. Donation

The district requests approval of a donation.

RECOMMENDED MOTION:

"that the Board of Education approve a donation from the Wantagh Foundation for Educational Excellence of \$18,950.75 to help pay for staffing for the Summer Reading Support Program at the Mandalay Elementary School and the Summer Support Academy at the Middle School."

i. <u>Disposal of Obsolete Equipment</u>

The district has equipment that is in disrepair and needs to be declared obsolete.

RECOMMENDED MOTION:

"that the Board of Education approve the disposal of the following obsolete equipment:

<u>Qty.</u>	<u>Item</u>	Model	<u>Serial/Tag #</u>	Location
1	Standard upright piano	Yamaha M204	U116476	HS-Band Rm."

j. <u>Disposal of Obsolete Books</u>

The district requests approval for the disposal of obsolete books.

RECOMMENDED MOTION:

"that the Board of Education approve the disposal of obsolete books from the Middle School Library, as attached."

I. <u>Unfinished Business</u>

J. <u>New Business</u>

1. <u>Approval of Committees on Special Education and Pre-School Special Education</u> <u>Recommendations</u>

<u>RECOMMENDED MOTION</u>:

"that the recommendations of the Committees on Special Education and Preschool Special Education be approved as specified in the minutes of the meetings of June 29, July 11, 20, August 8, 15, 22, 24, 28, 29, September 6, 8, 11, 12, and 14, 2023."

The Wantagh Board of Education welcomes public comments at this portion of the meeting. To maintain an orderly and efficient meeting, the Board has established the following guidelines which are further outlined in Policy 1230 for those wishing to address the Board.

• Persons wishing to address the Board shall state their name, town of residence, and name of organization represented (if any). Any group or organization wishing to address the Board must identify a single spokesperson.

• Each Speaker is permitted a reasonable time for comments and must be recognized by the Board President, who may discontinue a discussion due to time or appropriateness of the subject matter.

• The Board will not permit in public session discussion involving individual district personnel or students. Persons wishing to discuss matters involving individual district personnel or students should present their comments and/or concerns to the Superintendent during regular business hours.

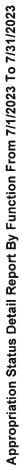
Wantagh-Seaford TRACT Center Courses Fall/Winter Program 2023-24

	Course Name	Instructor	Amount
IS.40.1	A Window Into the Reading Process: Empowering Educators an Readers through Retrospec Miscue Analysis		\$900
IS.40.2	Advanced Retrospective Miscue Analysis (RMA) - from "A Window Into the Process"	Part II	\$900
IS.40.3	"Empowering Educators - The Four Agreements Tead Circle"		\$900
IS.40.4	Tech-Up Your Teaching	Angela Buffalino- Morgan	\$900
IS.40.5	Intermediate Math Center Games (Grades 3-5)	Angela Buffalino- Morgan	\$900
IS.40.6	Organizing Elementary Teachers	Angela Buffalino- Morgan	\$900
IS.40.7	Primary Math Center Games (Grades K-2)	Angela Buffalino- Morgan	\$900
IS.40.8	Classroom Management	Kerri Chiara	\$900
IS.40.9	The Behavior Code	Kerri Chiara	\$900
IS.40.10	Using Historical Fiction Read Alouds Coupled with Curriculum Based Activiti and Lessons to Enhance Y Social Studies Curriculum	es	\$900
IS.40.11	Rigorous Reading of Complex Texts	Renee Hauser	\$900

	AUTHOR	COPY	ISBN	CONDITION
BOOK TITLE	Author	RIGHT		CONDITION
WE AMERICANS	THOMAS B. ALLEN - EDITOR	1975		POOR/OUTDATED
200 YEARS - VOLUMES 1 AND 2	JOSEPH NEWMAN - EDITOR	1973	73-77836	POOR/OUTDATED
PROSPECTOR, COWHAND, AND SOLDBUSTER	ROGER G. FERRIS		66-60014	DAMAGED/OUTDATED
AUTHORS AND ARTISTS FOR YOUNG ADULTS - COMPLETE COLLECTION	AGNES GARRETT	1989	0-8103-2763-5	POOR/OUTDATED
HOME LIFE IN COLONIAL DAYS	ALICE MORSE EARLE	1974	0-912944-23-4	POOR/OUTDATED
A DICTIONARY OF HERALDRY AND RELATED SUBJECTS	COL. A.G. PUTTOCK	1985	0-668-06572-9	POOR/OUTDATED
POMPEII	PETER CONNOLLY	1990	0-19-917159-9	DAMAGED/OUTDATED
THE EARLY ROMANS	KENNETH D. MATTHEWS		73-614	DAMAGED
	WILLIAM STEARNS DAVIS	1951	COULD NOT FIND	DAMAGED
PT 109 JOHN F. KENNEDY IN WORLD WAR II	ROBERT J. DONOVAN	1961	61-18168	DAMAGED
GUADAL CANAL	IRVING WERSTEIN	1963	63-15099	DAMAGED
THE HISTORY OF THE FIVE INDIAN NATIONS	CADWALLADER COLDEN	1969	8014-9086-3	POOR
MYTHS & LEGENDS OF THE NEW YORK IROQUOIS	HARRIET MAXWELL CONVERSE	1962	62-15665	POOR
LEAGUE OF THE IROQUOIS	LEWIS HENRY MORGAN	1962	62-10042	DAMAGED
INDIAN SIGN LANGUAGE	ROBERT HOFSINDE	1956	56-5178	POOR
THE SUN DANCE PEOPLE	RICHARD ERDOES	1972	0-394-823-16-8	POOR
WOMAN'S LIFE IN COLONIAL DAYS	CARL HOLLIDAY	1968	COULD NOT FIND	
ALBUM OF AMERICAN HISTORY ALL SIX VOLUMES	J.G. E. HOPKINS	1960	684-61580-0	POOR/OUTDATED
CONCISE DICTIONARY OF AMERICAN HISTORY	THOMAS C. COCHRAN	1962	684-10075-4	DAMAGED
ENCYCLOPEDIA OF AMERICAN HISTORY	THE READER'S DIGEST	1975	74-15994	DAMAGED
THE OXFORD COMPANION TO AMERICAN HISTORY	THOMAS H. JOHNSON	1966	66-22263	POOR
ENCYCLOPEDIA OF AMERICAN HISTORY, ENLARGED AND UPDATED	RICHARD B. MORRIS	1970	73-95647	POOR
AMERICAN REFORMERS	ALDEN WHITMAN	1985	0-8242-0705-X	POOR
THE PRESIDENTS; A REFERENCE HISORY	HENRY F. GRAFF, EDITOR	1984	0-684-17607-6	POOR
OUR COUNTRY'S FIRST LADIES	ANN BAUSUM	2007	13-978-1-4263-000	
AMERICAN ERAS; THE REVOLUTIONARY ERA 1754-1783	ROBERT J. ALLISON	1998	0-7876-1480-7	DAMAGED
GOLDEN TREASURY OF POETRY	JOAN WALSH ANGLUND	1965	COULD NOT FIND	
SELECTIONS FROM SPANISH POETRY	SEYMOUR RESNICK	1962	62-17259	POOR
THE NEW OXFORD BOOK OF ENGLISH VERSE	SIR ARTHUR QUILLER-COUCH	1961	COULD NOT FIND	DAMAGED
SPANISH-AMERICAN POETRY	SEYMOUR RESNICK	1964	64-14514	DAMAGED
THE AENEID; A RETELLING FOR YOUNG PEOPLE	FLORENCE MARIE GERDES, C.S.J.	1969	COULD NOT FIND	POOR
THE LOST SHIPS; AN ADVENTURE IN UNDERSEA ARCHAEOLOGY	PETER THROCKMORTON	1964	64-15049	POOR
STATESMEN WHO CHANGED THE WORLD	DIANA BRISCOE	1994	0-7910-2762-7	POOR
THE OXFORD BOOK OF BALLADS	SIR ARTHUR QUILLER-COUCH	1963	COULD NOT FIND	POOR
BEST LOVED AMERICAN FOLK SONGS	JOHN A. LOMAX	1947	COULD NOT FIND	POOR
DAWN AND DUSK	CHARLES CAUSLEY	1963	63-16441	POOR
GOOD HOUSEKEEPING BOOK OF CAKE DECORATING	DOROTHY B. MARSH	1961	61-10646	POOR
MOUNTAIN MAN INDIAN CHIEF	BETTY SHEPARD	1968	68-25196	POOR
THE VIRGINIA COLONY	ELSWYTH THANE	1969	69-16488	DAMAGED
FIRST BULL RUN	BRUCE PALMER	1965	65-20511	POOR
INDIAN ART IN AMERICA	FREDERICK J. DOCKSTADER	1966	60-8921	DAMAGED
MCGRAW-HILL DICTIONARY OF ART	BERNARD S. MYERS	1969	68-26314	POOR
MCGRAW-HILL ENCYCLOPDIA OF WORLD BIOGRAPHY	MQHAYI POWHATAN	1973	70-37402	POOR
FRONTIER FORT ON THE OREGON TRAIL	SCOTT STEEDMAN	1994	0-87226-371-1	POOR
THE ERIE CANAL	RALPH K. ADRIST	1964	64-13898	DAMAGED
THE ATLANTIC FRONTIER	ALFRED A. KNOPF, INC.	1965	COULD NOT FIND	POOR
THE SEARCH FOR ATLANTIS	HENRY CHAPIN	1968	68-12715	POOR
THE HORIZON BOOK OF ANCIENT ROME	WILLIAM HARLAN HALE		- 66-18667	DAMAGED
CHAMBERS BIOGRAPHICAL DICTIONARY	J.O. THORNE	1969	COULD NOT FIND	DAMAGED
WEBSTER'S AMERICAN BIOGRAPHIES	CHARLES VAN DOREN	1974	0-87779-053-1	DAMAGED
WHO'S WHO IN AMERICAN HISTORY 5 VOLUMES	MARQUIS	1966	COULD NOT FIND	DAMAGED
A TO Z OF WOMEN IN WORLD HISTORY	ERIKA KUHLMAN	2002	10:0-8160-4334-5	POOR/OUTDATED

E	XTRAORDINARY ASIAN AMERICANS AND PACIFIC ISLANDERS	SUSAN SINNOTT	2003	0-516-22655-X	POOR
E	XTRAORDINARY JEWISH AMERICANS	PHILIP BROOKS	1963	0-516-20609-5	POOR
E	XTRAORDINARY PEOPLE OF THE CIVIL RIGHTS MOVEMENT	SHEILA/P. STEPHEN HARDY	2017	10:516-25461-8	POOR
E	XTRAORDINARY PATRIOTS OF THE UNITED STATES OF AMERICA	NANCY ROBINSON MASTERS	2005	0-516-24404-3	POOR
E	XTRAORDINARY PEOPLE OF THE HARLEM RENAISSANCE	SHEILA/P. STEPHEN HARDY	2000	0-516-21201-X	POOR
E	XTRAORDINARY WOMEN OF THE AMERICAN WEST	JUDY ALTER	1999	0-516-20974-4	POOR
Т	HE CAT ATE MY GYMSUIT - 21 BOOKS	PAULA DANZINGER	1974	0-440-91612-7	DAMAGED
10	GY'S HOUSE - 10 BOOKS	JUDY BLUME	1970	0-440-44062-9	DAMAGED
Μ	RS. FRISBY AND THE RATS OF NIMH - 9 BOOKS	ROBERT C. O'BRIEN	1971	0-689-71068-2	DAMAGED
T	HE WITCH OF BLACKBIRD POND - 33 BOOKS	ELIZABETH GEORGE SPEARE	1986	0-440-99577-9	DAMAGED
Т	HE DOOR IN THE WALL - 40 BOOKS	MARGUERITE DE ANGELI	1949	0-590-02980-0	DAMAGED
A	DAM OF THE ROAD - 39 BOOKS	ELIZABETH JANET GRAY	1942	0-590-339883-4	DAMAGED
S	LENT TO THE BONE - 1 BOOK	E.L. KONIGSBURG	2000	0-689-83602-3	DAMAGED
Μ	Y BROTHER SAM IS DEAD	JAMES LINCOLN/CHRISTOPHER COLLINS	1974	0-590-42792-X	DAMAGED
Т	HE AMERICAN HERITAGE DICTIONARY - 27 COPIES	DELL PUBLISHING	2001	0-385-99576-8	POOR/OUTDATED
W	EBSTERS CHILDREN'S DICTIONARY - 1 COPY	WEBSTER	2006	0-471-72688-8	POOR/OUTDATED
B	ASIC ENGLISH DICTIONARY - 4 COPIES	WEBSTER	2000	0-877779-150-3	POOR/OUTDATED
S	TUDENT'S DICTIONARY- 4 COPIES	WEBSTER	1996	0-02-861319-8	POOR/OUTDATED
W	EBSTER SCHOOL DICTIONARY - 5 COPIES	WEBSTER	1980	0-87779-380-8	POOR/OUTDATED
Μ	ERRIAM WEBSTER COLLEGE SCHOOL THESAURUS - 4 COPIES	MERRIAM WEBSTER	1998	0-87779-169-4	POOR/OUTDATED
IN	ITERMEDIATE DICTIONARY - 23 COPIES	MERRIAM WEBSTER	1998	0-87779-479-0	POOR/OUTDATED
S	CHOLASTIC STUDENT THESAURUS - 15 COPIES	SCHOLASTIC			POOR/OUTDATED
W	'EBSTER'S NEW WORLD THESAURUS - 1 COPY	WEBSTER	1999	0-02856122-6	POOR/OUTDATED
S	COTT FOREMAN DICTIONARY - 2 COPIES	THORNDIKE-BARNHART	1979	0-673-12327-8	POOR/OUTDATED
A	MERICAN HERITAGE CONCISE DICTIONARY	HOUGHTON MUFFLIN	1994	0-395-69187-7	POOR/OUTDATED
R	OGETS II THE NEW THESAURUS	HOUGHTON MUFFLIN	1980	0-395-29605-6	POOR/OUTDATED
W	EBSTERS NORTH NEW COLLEGIATE DICTIONARY	HOUGHTON MUFFLIN	1987	0-87779-578-8	POOR/OUTDATED
T/	ALES FROM SHAKESPEARE	ROGER LANCELYN GREEN	1964	65-21725	POOR
FI	ROM THE MIXED UP FILES OF MRS. BASIL E. FRANKWEILER 117 BOOKS	E. L KONIGSBURG	1967	0-440-95180-0	DAMAGED/POOR

	1
	ļ
BOCES	
S	
ğ	
au	
Vassal	
Na	
at	
te	
nsi	
) onsite a	
SD	
Ľ	
I	
NANTAGH UFSD	
LN.	
M	
5	





Account	Description	Budget	Adjustments	Adj. Budget	Expensed	Encumbered	Available
A 1010.160-07-0000	NON-INST SALARIES	0.00	0.00	0.00	13,750.00	0.00	-13,750.00
A 1010.400-07-0000	BOE CONTRACTUAL EXPENSE	5,350.00	0.00	5,350.00	74.02	2,450.00	2,825.98
A 1010.450-07-0000	BOE SUPPLIES	3,315.00	0.00	3,315.00	0.00	2,750.00	565.00
A 1010.490-07-3047	BOCES - BOLD SYSTEM	14,685.00	0.00	14,685.00	0.00	00.0	14,685.00
A 1010.490-07-3088	BOCES - BOARD DOCS	13,200.00	0.00	13,200.00	0.0	0.0	13,200.00
1010	BOARD OF EDUCATION	36,550.00	0.00	36,550.00	13,824.02	5,200.00	17,525.98
A 1040.160-07-0000	DISTRICT CLERK SALARY	40,000.00	0.00	40,000.00	3,333.34	0.00	36,666.66
A 1040.400-07-0000	DISTRICT CLERK CONTRACTUAL EXPENSE	100.00	0.00	100.00	0.00	00.0	100.00
A 1040.450-07-0000	DISTRICT CLERK SUPPLIES	500.00	0.00	500.00	0.0	0.0	500.00
1040	DISTRICT CLERK	40,600.00	0.00	40,600.00	3,333.34	0.00	37,266.66
A 1060.160-07-0000	DISTRICT MEETING ELECTION WORKERS	400.00	0.00	400.00	00.00	00.0	400.00
A 1060.400-07-0000	DISTRICT MEETING CONTRACTUAL EXP	50,900.00	0.00	50,900.00	0.00	23,500.00	27,400.00
A 1060.450-07-0000	DISTRICT MEETING SUPPLIES	750,00	0.00	750.00	0.00	275.55	474.45
1060	DISTRICT MEETING	52,050.00	0.00	52,050.00	0.00	23,775.55	28,274.45
10	BOARD OF EDUCATION	129,200.00	0.00	129,200.00	17,157.36	28,975.55	83,067.09
A 1240.156-07-0000	SUPT OFFICE INSTRUCTIONAL SALARIES	256,942.00	0.00	256,942.00	21,411.84	0.00	235,530.16
A 1240.160-07-0000	SUPT OFFICE NON-INSTRUCTIONAL SALARIES	81,225.00	0.00	81,225.00	6,830.84	0.00	74,394.16
A 1240.164-07-0053	SUPT OFFICE CLERICAL OVERTIME	500.00	0.00	500.00	00.0	00'0	500.00
A 1240.198-07-0000	SUPT OFFICE ALLOWANCE TAXABLE	4,600.00	0.00	4,600.00	383.34	0.00	4,216.66
A 1240.199-07-0000	SUPT OFFICE REIMBURSEMENT NONTAXABLE	1,200.00	0.00	1,200.00	100.00	0.00	1,100.00
A 1240.400-07-0000	SUPT OFFICE CONTRACTUAL	8,000.00	0.00	8,000.00	3,734.00	1,249.00	3,017.00
A 1240.450-07-0000	SUPT OFFICE SUPPLIES	750.00	0.00	750.00	95.60	387,45	266.95
1240	SUPERINTENDENT OF SCHOOLS *	353,217.00	0.00	353,217.00	32,555.62	1,636.45	319,024.93
12	SUPERINTENDENT OF SCHOOLS **	353,217.00	0.00	353,217.00	32,555.62	1,636.45	319,024.93
A 1310.156-07-0000	BUSINESS OFFICE INSTRUCTIONAL SALARIES	367,038.00	0.00	367,038.00	31,620.00	0.00	335,418.00
A 1310.160-07-0000	BUSINESS OFFICE NON-INSTRUCTIONAL SALARIES	459,230.00	-10,000.00	449,230.00	28,113.85	0.00	421,116.15
A 1310.164-07-0053	BUSINESS OFFICE CLERICAL OVERTIME	5,000.00	0.00	5,000.00	1,615.40	00.0	3,384.60
A 1310.200-07-0000	BUSINESS OFFICE FURNITURE	3,000.00	0.00	3,000.00	00.0	00.00	3,000.00
A 1310.400-07-0000	BUSINESS OFFICE CONTRACTUAL	20,700.00	12,460.60	33,160.60	6,325.03	26,074.97	760.60
A 1310.450-07-0000	BUSINESS OFFICE SUPPLIES	5,600.00	0.00	5,600.00	170.00	2,913.14	2,516.86
A 1310.490-07-3001	BOCES - GASB45 ACTUARIAL SERVICES	4,627.00	1,713.00	6,340.00	00.0	0.00	6,3
09/11/2023 11:15 AM						Ра	Page 1/31

S	om 7/1/2023 To 7/31/2023
WANTAGH UFSD onsite at Nassau BOCES	Appropriation Status Detail Report By Function From 7/1/2023 To 7/31/202

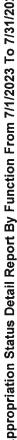


Account	Description	Budget	Adjustments	Adj. Budget	Expensed	Encumbered	Available
A 1310.490-07-3045	BOCES - STATE AID PLANNING	3,619.00	0.00	3,619.00	0.00	00'0	3,619.00
A 1310.490-07-3046	BOCES - FINANCIAL SYSTEM	46,549.00	-3,653.00	42,896.00	0.00	00.00	42,896.00
1310 A 1320.400-07-0000	BUSINESS ADMINISTRATION * AUDITING AUDITOR'S FEES	915,363.00 101,643.00	520.60 26,500.00	915,883.60 128,143.00	67,844.28 0.00	28,988.11 125,443.00	819,051.21 2,700.00
1320	* *	101,643.00	26,500.00	128,143.00	0.00	125,443.00	2,700.00
A 1325.160-07-0000	TREASURER SALARY	19,500.00	0.00	19,500.00	1,657.50	0.00	17,842.50
A 1325.400-07-0000	TREASURER CONTRACTUAL	29,400.00	0.00	29,400.00	0.00	18,000.00	11,400.00
1325	TREASURER *	48,900.00	0.00	48,900.00	1,657.50	18,000.00	29,242.50
A 1345.400-07-0000	PURCHASING CONTRACTUAL	14,662.00	0.00	14,662.00	3,183.75	9,601.25	1,877.00
A 1345.490-07-3002	BOCES - PURCHASING SERVICES	8,142.00	0.00	8,142.00	0.00	0.00	8,142.00
1345	PURCHASING *	22,804.00	0.00	22,804.00	3,183.75	9,601.25	10,019.00
13	FINANCE **	1,088,710.00	27,020.60	1,115,730.60	72,685.53	182,032.36	861,012.71
A 1430.150-07-0000	PERSONNEL INSTRUCTIONAL SALARY	165,000.00	0.00	165,000.00	0.00	0.00	165,000.00
A 1430.160-07-0000	PERSONNEL NON INSTRUCTIONAL SALARY	117,743.00	0.00	117,743.00	9,930.67	0.00	107,812.33
A 1430.164-07-0053	PERSONNEL CLERICAL OVERTIME	2,000.00	0.00	2,000.00	0.00	0.00	2,000.00
A 1430 400-07-0000	PERSONNEL CONTRACTUAL	16,900.00	0.00	16,900.00	0.00	0.00	16,900.00
A 1430.401-07-0000	PERSONNEL ADVERTISING	5,000.00	0.00	5,000.00	00'0	5,000.00	0.00
A 1430.404-07-0000	PERSONNEL LEGAL	137,600.00	0.00	137,600.00	3,833.33	104,066.67	29,700.00
A 1430 450-07-0000	PERSONNEL SUPPLIES	2,000.00	0.00	2,000.00	0.00	0.00	2,000.00
A 1430.490-07-3004	BOCES - OLAS	6,243.00	0.00	6,243.00	0.00	0.00	6,243.00
A 1430.490-07-3048	BOCES - RECORDS RETENTION	9,373.00	-4,111.00	5,262.00	0.00	0.00	5,262.00
A 1430.490-07-3049	BOCES - NIS	4,728.00	0.00	4,728.00	0.00	0.00	4,728.00
A 1430.490-07-3050	BOCES - AESOP	7,508.00	359.00	7,867.00	0.00	0.00	7,867.00
A 1430.490-07-3051	BOCES - REGIONAL CERTIFICATION	4,880.00	0.0	4,880.00	0.00	0.00	4,880.00
A 1430.490-07-3074	BOCES - COMPLIANCE TRAINING	1,208.00	0.00	1,208.00	0,00	0.00	1,208.00
A 1430.490-07-3080	BOCES - FRONTLINE CENTRAL	11,845.00	0.0	11,845.00	0.00	0.00	11,845.00
1430	PERSONNEL *	492,028.00	-3,752.00	488,276.00	13,764.00	109,066.67	365,445.33
A 1480.160-07-0000	PUBLIC INFO NON INSTRUCTIONAL SALARY	65,000.00	0.00	65,000.00	5,416.66	0.00	59,583.34
A 1480.403-07-0000	PUBLIC INFO COMMUNITY RELATIONS	300.00	0.00	300.00	0.00	300.00	0.00
A 1480.404-07-0000	PUBLIC INFO POSTAGE / BULK MAIL PERMIT	10,000.00	0.00	10,000.00	310.00	0.00	9,690.00
A 1480.450-07-0000	PUBLIC INFO MATERIALS & SUPPLIES	1,000.00	0.0	1,000.00	0.00	00.0	1,000.00
A 1480.490-07-3005	BOCES - PUBLIC RELATIONS	46,608.00	681.00	47,289.00	0.00	0.00	47,289.00

09/11/2023 11:15 AM

2/31 Page

VANTAGH UFSD onsite at Nassau BOCES	ion Status Detail Report By Function From 7/1/2023 To 7/31/2023
WANTAGH UFSD	Appropriation Status





Account	Description	Budget	Adjustments	Adj. Budget	Expensed	Encumbered	Available
1480	PUBLIC INFORMATION & SERVICES *	122,908.00	681.00	123,589.00	5,726.66	300.00	117,562.34
14	PERSONNEL & PUBLIC INFORMATION ** SERVICES	614,936.00	-3,071.00	611,865.00	19,490.66	109,366.67	483,007.67
<u>A 1620.160-07-0000</u>	OP OF PLANT FACILITIES DIRECTOR & ASST SALARIES	240,453.00	0.00	240,453.00	11,453.38	0.00	228,999.62
A 1620.161-07-0000	OP OF PLANT HEAD CUSTODIAN SALARIES	357,538.00	0.00	357,538.00	30,817.66	0.00	326,720.34
<u>A 1620.162-07-0000</u>	OP OF PLANT CUSTODIAN/CLEANER SALARIES	1,568,345.00	0.00	1,568,345.00	145,317.96	0.00	1,423,027.04
A 1620.163-07-9998	BLDGS & GROUNDS CLERICAL	00.0	0.00	0.00	4,377,84	0.00	-4,377.84
A 1620.164-07-0000	OP OF PLANT NON-INSTRUCTIONAL SALARIES	52,534.00	0.00	52,534.00	2,725,53	0.00	49,808.47
A 1620.164-07-0053	OP OF PLANT CLERICAL OVERTIME	5,000.00	0.00	5,000.00	00.0	0.00	5,000.00
A 1620 165-07-0052	OP OF PLANT SECURITY AIDES	684,000.00	0.00	684,000.00	35,509.75	0.00	648,490.25
A 1620.165-07-0054	OP OF PLANT STUDENT WORKERS	23,000.00	0.00	23,000.00	0.00	23,000.00	0.00
A 1620.166-07-0052	OP OF PLANT SECURITY AIDES OVERTIME	00'0	0.00	0.00	657.00	0.00	-657.00
A 1620.166-07-0053	OP OF PLANT CUSTODIAL OVERTIME	220,000.00	0.00	220,000.00	19,087.35	20,000.00	180,912.65
A 1620 167-07-0000	OP OF PLANT HALL MONITORS	117,191.00	0.00	117,191.00	3,968.66	0.00	113,222.34
A 1620.168-07-0053	OP OF PLANT MANDATED CONTRACTUAL OVERTIME	30,000.00	0.00	30,000.00	0.00	00.0	30,000.00
A 1620.169-07-0054	OP OF PLANT SUBSTITUTES	100,000.00	0.00	100,000.00	11,354.02	25,000.00	63,645.98
A 1620.200-05-0000	M.S. EQUIPMENT	0.00	2,125.00	2,125.00	0.00	2,125.00	0.00
A 1620.201-07-0000	OP OF PLANT BUILDING EQUIPMENT <\$5000	13,200.00	0.00	13,200.00	0.00	0.00	13,200.00
A 1620.202-07-0000	OP OF PLANT BUILDING EQUIPMENT >\$\$5000	55,100.00	0.00	55,100.00	0.00	0.00	55,100.00
A 1620.400-07-0000	OP OF PLANT DUMP FEES & DUMPSTER RENTAL	12,000.00	1,171.90	13,171.90	0.00	9,171.90	4,000.00
A 1620.401-07-0000	OP OF PLANT HEALTH & SAFETY	153,500.00	6,635.36	160,135.36	2,713.57	99,678.01	57,743.78
A 1620.402-07-0000	OP OF PLANT HVAC CONTRACTUAL MAINTENANCE & REPAIRS	90,500.00	14,494.29	104,994.29	5,335.46	71,308.83	28,350.00
A 1620.405-07-0000	OP OF PLANT CERTIFICATIONS & PROFESSIONAL DEVELOPMENT	6,500.00	00.0	6,500.00	725.00	0.00	5,775.00
A 1620.406-07-0000	OP OF PLANT CONTRACTUAL	74,000.00	44,601.50	118,601.50	3,234.70	79,012.26	36,354.54
A 1620.411-07-0052	OP OF PLANT SECURITY SERVICES	48,000.00	0.00	48,000.00	0.00	2,400.00	45,600.00
A 1620 412-07-0000	OP OF PLANT RESIDENCY INVESTIGATIONS	3,500.00	0.00	3,500.00	0.00	0.00	3,500.00
A 1620.414-07-0051	OP OF PLANT SECURITY ATHLETIC EVENTS	30,000.00	0.00	30,000.00	0.00	0.00	30,000.00
A 1620-415-07-0052	OP OF PLANT SECURITY CONTRACTUAL	33,500.00	2,601.00	36,101.00	6,088.00	15,576.00	14,437.00
09/11/2023 11:15 AM						Pa	Page 3/31

Appropriation Sta	Appropriation Status Detail Report By Function From 7/1/2023 To 7/31/2023	o 7/31/2023				Z	
Account	Description	Budget	Adjustments	Adj. Budget	Expensed	Encumbered	Available
A 1620.450-07-0000	OP OF PLANT MATERIALS & SUPPLIES	136,000.00	4,571.54	140,571.54	2,296.46	82,767.46	55,507.62
A 1620.452-07-0000	OP OF PLANT PAPER & PLASTIC SUPPLIES	100,000.00	0.00	100,000.00	0.00	100,000.00	00.0
A 1620 456-07-0052	OP OF PLANT SECURITY MATERIAL & SUPPLIES	16,000.00	0.00	16,000.00	0.00	0.00	16,000.00
A 1620.470-07-0000	OP OF PLANT FUEL	50,000.00	0.00	50,000.00	0.00	50,000.00	00.0
A 1620.471-07-0000	OP OF PLANT ELECTRIC & GAS	985,000,00	0.00	985,000.00	3,013.28	946,986.72	35,000.00
A 1620.472-07-0000	OP OF PLANT WATER	35,000.00	4,221.22	39,221.22	1,602.61	34,618.61	3,000.00
A 1620.473-07-0000	OP OF PLANT TELEPHONE	3,000.00	0.00	3,000.00	34.73	2,315.27	650.00
A 1620.490-07-3006	BOCES - SCHOLARCHIP	10,168.00	182.00	10,350.00	0.00	00.0	10,350.00
A 1620.490-07-3007	BOCES - HEALTH & SAFETY	13,998.00	-182.00	13,816.00	0.00	00.0	13,816.00
A 1620.490-07-3052	BOCES - SCHOOLDUDE	6,200.00	0.00	6,200.00	0.00	00'0	6,200.00
A 1620 500-07-0000	OP OF PLANT BUILDING PROJECTS	55,000.00	703.75	55,703.75	703.75	25,000.00	30,000.00
1620	OPERATION OF PLANT	5,328,227.00	81,125.56	5,409,352.56	291,016.71	1,588,960.06	3,529,375.79
A 1621.160-07-0000	MAINT OF PLANT MAINTENANCE SALARIES	532,855.00	00.0	532,855.00	36,750.59	00.00	496,104.41
A 1621.161-07-0053	MAINT OF PLANT MAINTENANCE OVERTIME	75,000.00	0.00	75,000.00	0.00	0.00	75,000.00
A 1621.200-07-0000	MAINTENANCE FURNITURE	10,000.00	31,394.00	41,394.00	0.00	31,394.00	10,000.00
A 1621.201-07-0000	MAINTENANCE EQUIPMENT <\$5000	5,000.00	0.00	5,000.00	0.00	00.0	5,000.00
A 1621.400-07-0000	MAINT OF PLANT PLANNED MAINTENANCE	149,000.00	0.00	149,000.00	0.00	77,545.00	71,455.00
A 1621.402-07-0000	MAINT OF PLANT REPAIRS	150,000.00	16,145.50	166,145.50	2,360.56	64,284.94	99,500.00
A 1621 403-07-0000	MAINT OF PLANT PLUMBING	25,000.00	0.00	25,000.00	0.00	0.00	25,000.00
A 1621.450-07-0000	MAINT OF PLANT SUPPLIES	97,500.00	500.00	98,000.00	1,120.92	54,018.17	42,860.91
A 1621.452-07-0000	MAINT OF PLANT HARDWARE & SMALL TOOLS	26,000.00	00.0	26,000.00	0.00	2,250.00	23,750.00
A 1621.453-07-0000	MAINT OF PLANT GROUNDS SUPPLIES	28,000.00	0.00	28,000,00	0.00	1,250.00	26,750.00
A 1621.454-07-0000	MAINT OF PLANT FUEL FOR DISTRICT VEHICLES & EQUIP	25,000.00	1,191.15	26,191.15	1,191.15	22,000.00	3,000.00
A 1621.500-07-0000	MAINT OF PLANT MAINTENANCE PROJECTS	305,550.00	0.00	305,550.00	10,447.71	182,569.20	112,533.09
1621	MAINTENANCE OF PLANT	1,428,905.00	49,230.65	1,478,135.65	51,870.93	435,311.31	990,953.41
A 1670.160-07-0000	CENTRAL PRINTING NON-INSTRUCTIONAL SALARIES	21,266.00	0.00	21,266.00	4,114.84	0.00	17,151.16
A 1670.160-07-0053	CENTRAL PRINTING NON-INSTRUCTIONAL OVERTIME	0.00	0.00	0.00	1,142.00	0.00	-1,142.00
A 1670.400-07-0000	CENTRAL PRINTING MAILINGS	28,550.00	449.03	28,999.03	10,192.31	756.72	18,050.00
A 1670.401-07-0000	CENTRAL PRINTING CONTRACTUAL	500.00	0.00	500.00	0.00	0.00	500.00
09/11/2023 11:15 AM						Ра	Page 4/31

NUISIAN

WANTAGH UFSD onsite at Nassau BOCES

S	
IN BOCE	
it Nassa	
onsite a	
H UFSD	
WANTAG	



Account	Decription	Budaet	Adjustmente	Adi Budaat	Evnoneod	Enclimborod	Audicho
וווי	Description	nunger	Superior	Puj. Duuger	rypelisen		Available
A 1670.450-07-0000	CENTRAL PRINTING MAILING SUPPLIES	1,000.00	0.00	1,000.00	00.00	00.00	1,000.00
1670	CENTRAL PRINTING & MAILING *	51,316.00	449.03	51,765.03	15,449.15	756.72	35,559.16
A 1680.490-07-3008	BOCES - MY LEARNING PLAN	10,770.00	0.00	10,770.00	0.00	0.00	10,770.00
A 1680 490-07-3053	BOCES - STUDENT INFORMATION SYSTEM	150,898.00	00.00	150,898.00	0.00	0.00	150,898.00
A 1680.490-07-3054	BOCES - FAMILY ID	5,005.00	00.0	5,005,00	0.00	0.00	5,005.00
A 1680.490-07-3057	BOCES - PRINTING SERVICES	11,000.00	500.00	11,500.00	0.00	0.00	11,500.00
A 1680.490-07-3079	BOCES - COPIER EQUIPMENT	124,667.00	00.00	124,667.00	0.00	0.00	124,667.00
A 1680.490-07-3081	BOCES - MISC ADMIN COMPUTING	9,676.00	0.00	9,676.00	0,00	0.00	9,676.00
A 1680.490-07-3082	BOCES - MULTI-YEAR PROJECTS	67,615.00	0.00	67,615.00	0.00	0.00	67,615.00
A 1680.490-07-3083	BOCES - STAFF EVALUATION SOFTWARE	9,437.00	184.00	9,621.00	0.00	0.00	9,621.00
A 1680.490-07-3084	BOCES - DATA PRIVACY	4,058.00	00.0	4,058.00	0.00	0.00	4,058.00
A 1680.490-07-3089	BOCES - SHARED DATA COORDINATOR	37,875.00	00.0	37,875.00	0.00	0.00	37,875.00
A 1680.490-07-3094	BOCES - SCHOOL MESSENGER WEB	0.00	13,895.00	13,895.00	0.00	0.00	13,895.00
1680	CENTRAL DATA PROCESSING *	431,001.00	14,579.00	445,580.00	00.0	0.00	445,580.00
16	OPERATION & MAINT OF PLANT, CENTRAL ** PRINTING, MAILING & DATA PROCESSING	7,239,449.00	145,384.24	7,384,833.24	358,336.79	2,025,028.09	5,001,468.36
A 1910 400-07-0000	INSURANCE PREMIUMS	567,300.00	0.00	567,300.00	549,028.00	10,174.00	8,098.00
A 1910.401-07-0000	INSURANCE STUDENT ACCIDENT	52,000.00	0.00	52,000.00	49,095.00	0.00	2,905.00
1910	INSURANCE *	619,300.00	0.00	619,300.00	598,123.00	10,174.00	11,003.00
A 1920.400-07-0000	DUES TO SCHOOL ASSOCIATIONS	15,557.00	0.00	15,557.00	14,860.00	0.00	697.00
<u>A 1920.401-07-0000</u>	DUES ASSOCIATION MEMBERSHIPS	1,500.00	00.00	1,500.00	0.00	0.00	1,500.00
1920	DUES AND MEMBERSHIPS *	17,057.00	0.00	17,057.00	14,860.00	0.00	2,197.00
A 1981.490-07-3009	BOCES - ADMINISTRATIVE CHARGES	436,780.00	-1,131.00	435,649,00	0.00	0.00	435,649.00
1981	BOCES ADMINISTRATIVE COSTS *	436,780.00	-1,131.00	435,649.00	0.00	0.00	435,649.00
19	INSURANCE, DUES & BOCES ADMIN **	1,073,137.00	-1,131.00	1,072,006.00	612,983.00	10,174.00	448,849.00
-	GENERAL ADMINISTRATIVE EXPENSES ***	10,498,649.00	168,202.84	10,666,851.84	1,113,208.96	2,357,213.12	7,196,429.76
A 2010.156-07-0000	CURRICULUM DEVELOPMENT INSTRUCTIONAL SALARIES	202,470.00	00.0	202,470.00	0.00	00.0	202,470.00
A 2010.400-07-0000	CURRICULUM DEVELOPMENT CONTRACTUAL & TRAVEL	10,000.00	0.0	10,000.00	0.00	500.00	9,500.00
A 2010.450-07-0000	CURRICULUM DEVELOPMENT SUPPLIES	1,000.00	0.00	1,000.00	0.00	179.39	820.61
2010	CURRICULUM DEVEL & SUPERVISION *	213,470.00	0.00	213,470.00	0.00	679.39	212,790.61
A 2020.150-01-0000	BUILDING ADMIN PRINCIPAL - FL	176,948.00	0.00	176,948.00	14,750.00	0.00	162,198.00
A 2020 150-02-0000	BUILDING ADMIN PRINCIPAL - MES	178,963.00	0.00	178,963.00	7,389.62	0.00	171,573.38
09/11/2023 11:15 AM						ä	Page 5/31

SOCES
Vassau E
at N
onsite
UFSD
GH
ANT ^A
3

NVISION

Appropriation Status Detail Report By Function From 7/1/2023 To 7/31/2023

D BUILDING ADMIN PRINCIPAL & ASSISTANT - 329,38 WES BUILDING ADMIN PRINCIPAL & ASSISTANT - 532,53 BUILDING ADMIN PRINCIPAL & ASSISTANT - 532,53 BUILDING ADMIN CHAIRPERSONS & 138,65 BUILDING ADMIN CHAIRPERSONS & 138,65 BUILDING ADMIN CHAIRPERSONS & 105,25 BUILDING ADMIN CHAIRPERSONS & 294,25 BUILDING ADMIN NON-INSTRUCTIONAL 56,64	Account	Description	Budget	Adjustments	Adj. Budget	Expensed	Encumbered	Available
BUILDING ADMIN PRINCIPAL & ASSISTANT - 354.4C WMS BUILDING ADMIN PRINCIPAL & ASSISTANT - 532.53 BUILDING ADMIN CHAIRPERSONS & 138.65 BUILDING ADMIN CHAIRPERSONS & 138.65 BUILDING ADMIN CHAIRPERSONS & 105.25 BUILDING ADMIN CHAIRPERSONS & 294.75 BUILDING ADMIN CHAIRPERSONS & 249.47 BUILDING ADMIN CHAIRPERSONS & 249.61 BUILDING ADMIN CHAIRPERSONS & 249.65 BUILDING ADMIN CHAIRPERSONS & 249.65 BUILDING ADMIN CHAIRPERSONS & 244.61 BUILDING ADMIN CHAIRPERSONS & 244.61 BUILDING ADMIN CHAIRPERSONS & 244.65 BUILDING ADMIN NON-INSTRUCTIONAL BUILDING ADMIN NON-	A 2020.150-04-0000	BUILDING ADMIN PRINCIPAL & ASSISTANT - WES	329,389.00	0.00	329,389.00	13,600.92	0.00	315,788.08
BUILDING ADMIN PRINCIPAL & ASSISTANT - 532.53 WHS BUILDING ADMIN CHAIRPERSONS & 138.65 BUILDING ADMIN CHAIRPERSONS & 136.55 BUILDING ADMIN CHAIRPERSONS & 106.25 BUILDING ADMIN CHAIRPERSONS & 249.47 BUILDING ADMIN CHAIRPERSONS & 249.47 BUILDING ADMIN CHAIRPERSONS & 249.45 BUILDING ADMIN CHAIRPERSONS & 249.45 BUILDING ADMIN CHAIRPERSONS & 294.25 BUILDING ADMIN CHAIRPERSONS & 294.61 BUILDING ADMIN CHAIRPERSONS & 294.61 BUILDING ADMIN NON-INSTRUCTIONAL 93.81 BUILDING ADMIN NON-INSTRUCTIONAL 10.61 BUILDING ADMIN NON-INSTRUCTIONAL 93.81 BUILDING ADMIN NON-INSTRUCTIONAL 289.05	A 2020 150-05-0000	BUILDING ADMIN PRINCIPAL & ASSISTANT - WMS	354,402.00	00.00	354,402.00	14,633.71	0.00	339,768.29
BUILDING ADMIN CHAIRPERSONS & 138.65 DIRECTORS - FL 105.25 BUILDING ADMIN CHAIRPERSONS & 105.25 DIRECTORS - MES 105.25 BUILDING ADMIN CHAIRPERSONS & 249.47 BUILDING ADMIN CHAIRPERSONS & 249.45 BUILDING ADMIN CHAIRPERSONS & 249.461 BUILDING ADMIN CHAIRPERSONS & 294.25 BUILDING ADMIN CHAIRPERSONS & 294.26 BUILDING ADMIN CHAIRPERSONS & 294.61 BUILDING ADMIN CHAIRPERSONS & 294.61 BUILDING ADMIN NCHAIRPERSONS & 294.61 BUILDING ADMIN NON-INSTRUCTIONAL 93.81 BUILDING ADMIN NON-INSTRUCTIONAL 93.81 BUILDING ADMIN NON-INSTRUCTIONAL 93.81 BUILDING ADMIN NON-INSTRUCTIONAL 110.81 SALARIES - WES BUILDING ADMIN NON-INSTRUCTIONAL 56.94 BUILDING ADMIN NON-INSTRUCTIONAL 25.00 BUILDING ADMIN NON-INSTRUCTIONAL 25.00 BUILDING ADMIN NON-INSTRUCTIONAL 56.00 BUILDING ADMIN NON-INSTRUCTIONAL 25.00 BUILDING ADMIN NON-INSTRUCTIONAL 25.00 BUILDING ADMIN NON-INSTRUCTIONAL 25.00 BUILDING AD	<u>A 2020.150-06-0000</u>	BUILDING ADMIN PRINCIPAL & ASSISTANT - WHS	532,530.00	0.00	532,530.00	21,988.83	0.00	510,541.17
BUILDING ADMIN CHAIRPERSONS & 105.25 DIRECTORS - MES 249,47 BUILDING ADMIN CHAIRPERSONS & 249,47 DIRECTORS - WES 244,61 BUILDING ADMIN CHAIRPERSONS & 294,25 BUILDING ADMIN CHAIRPERSONS & 294,61 BUILDING ADMIN CHAIRPERSONS & 294,65 BUILDING ADMIN CHAIRPERSONS & 294,65 BUILDING ADMIN NON-INSTRUCTIONAL 58,67 SALARIES - FL 93,81 BUILDING ADMIN NON-INSTRUCTIONAL 93,81 SALARIES - WES BUILDING ADMIN NON-INSTRUCTIONAL BUILDING ADMIN NON-INSTRUCTIONAL 10,63 SALARIES - WES BUILDING ADMIN NON-INSTRUCTIONAL BUILDING ADMIN NON-INSTRUCTIONAL 10,63 BUILDING ADMIN NON-INSTRUCTIONAL 269,05 BUILDING ADMIN NON-INSTRUCTIONAL 269,05 BUILDING ADMIN NON-INSTRUCTIONAL 10,63 BUILDING ADMIN NON-INSTRUCTIONAL 269,05 BUILDING ADMIN NON-INSTRUCTIONAL 269,05 BUILDING ADMIN CONTRACTUAL - WES	A 2020.158-01-0000	BUILDING ADMIN CHAIRPERSONS & DIRECTORS - FL	138,655.00	0.00	138,655.00	3,557.71	0.00	135,097.29
BUILDING ADMIN CHAIRPERSONS & 249,47 DIRECTORS - WES BUILDING ADMIN CHAIRPERSONS & 294,25 BUILDING ADMIN CHAIRPERSONS & 294,61 BUILDING ADMIN CHAIRPERSONS & 404,61 BUILDING ADMIN CHAIRPERSONS & 294,56 BUILDING ADMIN CHAIRPERSONS & 404,61 BUILDING ADMIN CHAIRPERSONS & 93,81 BUILDING ADMIN NON-INSTRUCTIONAL 58,67 SALARIES - FL BUILDING ADMIN NON-INSTRUCTIONAL 93,81 SALARIES - MES BUILDING ADMIN NON-INSTRUCTIONAL 110,81 SALARIES - WES BUILDING ADMIN NON-INSTRUCTIONAL 155,94 BUILDING ADMIN NON-INSTRUCTIONAL 155,94 SALARIES - WES BUILDING ADMIN NON-INSTRUCTIONAL 269,05 BUILDING ADMIN NON-INSTRUCTIONAL 155,94 SALARIES - WES BUILDING ADMIN NON-INSTRUCTIONAL 269,05 BUILDING ADMIN NON-INSTRUCTIONAL 155,94 BUILDING ADMIN NON-INSTRUCTIONAL 269,05	A 2020.158-02-0000	BUILDING ADMIN CHAIRPERSONS & DIRECTORS - MES	105,252.00	00.0	105,252.00	2,906.32	0.00	102,345.68
BUILDING ADMIN CHAIRPERSONS & 294,25 DIRECTORS - WMS BUILDING ADMIN CHAIRPERSONS & 404,61 BUILDING ADMIN CHAIRPERSONS & 404,61 BUILDING ADMIN CHAIRPERSONS & 404,61 BUILDING ADMIN NON-INSTRUCTIONAL 58,67 BUILDING ADMIN NON-INSTRUCTIONAL 93,81 BUILDING ADMIN NON-INSTRUCTIONAL 93,81 BUILDING ADMIN NON-INSTRUCTIONAL 56,00 BUILDING ADMIN NON-INSTRUCTIONAL 110,81 SALARIES - VES BUILDING ADMIN NON-INSTRUCTIONAL 55,00 BUILDING ADMIN NON-INSTRUCTIONAL 269,05 SALARIES - WHS BUILDING ADMIN NON-INSTRUCTIONAL 250,05 BUILDING ADMIN CONTRACTUAL - WMS 2,00 BUILDING ADMIN CONTRACTUAL - WMS 2,00 BUILDING ADMIN SUPPLIES - FL 2,50 BUILDING ADMIN SUPPLIES - WMS 2,00 <t< td=""><td>A 2020.158-04-0000</td><td>BUILDING ADMIN CHAIRPERSONS & DIRECTORS - WES</td><td>249,474.00</td><td>0.00</td><td>249,474.00</td><td>6,694.77</td><td>0.00</td><td>242,779.23</td></t<>	A 2020.158-04-0000	BUILDING ADMIN CHAIRPERSONS & DIRECTORS - WES	249,474.00	0.00	249,474.00	6,694.77	0.00	242,779.23
BUILDING ADMIN CHAIRPERSONS & 404,61 DIRECTORS - WHS BUILDING ADMIN CHAIRPERSONS & 404,61 BUILDING ADMIN CHAIRPERSONS & 93,81 BUILDING ADMIN NON-INSTRUCTIONAL 58,67 SALARIES - FL 93,81 BUILDING ADMIN NON-INSTRUCTIONAL 93,81 BUILDING ADMIN NON-INSTRUCTIONAL 10,81 SALARIES - MES BUILDING ADMIN NON-INSTRUCTIONAL BUILDING ADMIN NON-INSTRUCTIONAL 155,94 BUILDING ADMIN NON-INSTRUCTIONAL 155,94 BUILDING ADMIN NON-INSTRUCTIONAL 155,94 BUILDING ADMIN NON-INSTRUCTIONAL 269,05 BUILDING ADMIN NON-INSTRUCTIONAL 269,05 BUILDING ADMIN NON-INSTRUCTIONAL 26,00 BUILDING ADMIN NON-INSTRUCTIONAL 26,00 BUILDING ADMIN NON-INSTRUCTIONAL 26,00 BUILDING ADMIN NON-INSTRUCTIONAL 26,00 BUILDING ADMIN CONTRACTUAL - WHS 5,00 BUILDING ADMIN CONTRACTUAL - WHS 26,00 BUILDING ADMIN SUPPLIES - WES 200 BUILDING ADMIN SUPPLIES - WES 2,00 BUILDING ADMIN SUPPLIES - WES 2,00 BUILDING ADMIN SUPPLIES - WES 2,00 <td><u>A 2020.158-05-0000</u></td> <td>BUILDING ADMIN CHAIRPERSONS & DIRECTORS - WMS</td> <td>294,257.00</td> <td>0.00</td> <td>294,257.00</td> <td>12,551.20</td> <td>0.00</td> <td>281,705.80</td>	<u>A 2020.158-05-0000</u>	BUILDING ADMIN CHAIRPERSONS & DIRECTORS - WMS	294,257.00	0.00	294,257.00	12,551.20	0.00	281,705.80
BUILDING ADMIN CHAIRPERSONS & DIRECTORS BUILDING ADMIN NON-INSTRUCTIONAL SALARIES - FL BUILDING ADMIN NON-INSTRUCTIONAL SALARIES - FL BUILDING ADMIN NON-INSTRUCTIONAL SALARIES - MES BUILDING ADMIN NON-INSTRUCTIONAL BUILDING ADMIN NON-INSTRUCTIONAL SALARIES - WES BUILDING ADMIN NON-INSTRUCTIONAL SALARIES - WMS BUILDING ADMIN NON-INSTRUCTIONAL BUILDING ADMIN CONTRACTUAL - WMS BUILDING ADMIN CONTRACTUAL - WMS BUILDING ADMIN SUPPLIES - FL BUILDING ADMIN SUPPLIES - WMS BUILDING ADMIN SUPPLIES - WMS	<u>A 2020.158-06-0000</u>	BUILDING ADMIN CHAIRPERSONS & DIRECTORS - WHS	404,612.00	0.00	404,612.00	17,293.33	0.00	387,318.67
BUILDING ADMIN NON-INSTRUCTIONAL 58 SALARIES - FL 93 BUILDING ADMIN NON-INSTRUCTIONAL 93 SALARIES - MES 93 BUILDING ADMIN NON-INSTRUCTIONAL 110 SALARIES - WES 93 BUILDING ADMIN NON-INSTRUCTIONAL 155 BUILDING ADMIN NON-INSTRUCTIONAL 156 SALARIES - WMS 93 BUILDING ADMIN NON-INSTRUCTIONAL 269 BUILDING ADMIN NON-INSTRUCTIONAL 260 BUILDING ADMIN CONTRACTUAL - WES 261 BUILDING ADMIN CONTRACTUAL - WES 261 BUILDING ADMIN SUPPLIES - FL 27 BUILDING ADMIN SUPPLIES - WMS 27 BUILDING ADMIN SUPPLIES - WMS 27	<u>A 2020.158-07-0000</u>	BUILDING ADMIN CHAIRPERSONS & DIRECTORS	0.00	0.00	0.00	15,130.00	0.00	-15,130.00
BUILDING ADMIN NON-INSTRUCTIONAL 93 SALARIES - MES 110 BUILDING ADMIN NON-INSTRUCTIONAL 110 SALARIES - WES 110 BUILDING ADMIN NON-INSTRUCTIONAL 155 BUILDING ADMIN NON-INSTRUCTIONAL 155 BUILDING ADMIN NON-INSTRUCTIONAL 269 BUILDING ADMIN CONTRACTUAL - WES 51 BUILDING ADMIN CONTRACTUAL - WES 26, 51 BUILDING ADMIN CONTRACTUAL - WES 26, 51 BUILDING ADMIN SUPPLIES - FL 2 BUILDING ADMIN SUPPLIES - WMS 2 BUILDING ADMIN SUPPLIES - WMS 2	<u>A 2020.160-01-0000</u>	BUILDING ADMIN NON-INSTRUCTIONAL SALARIES - FL	58,670.00	0.00	58,670.00	1,012.80	0.00	57,657.20
BUILDING ADMIN NON-INSTRUCTIONAL 10 SALARIES - WES 155 BUILDING ADMIN NON-INSTRUCTIONAL 155 SALARIES - WMS 269 BUILDING ADMIN NON-INSTRUCTIONAL 269 SALARIES - WMS 260 BUILDING ADMIN NON-INSTRUCTIONAL 269 BUILDING ADMIN NON-INSTRUCTIONAL 269 BUILDING ADMIN NON-INSTRUCTIONAL 269 BUILDING ADMIN NON-INSTRUCTIONAL 269 BUILDING ADMIN NON-INSTRUCTIONAL 265 BUILDING ADMIN CLERICAL OVERTIME 5 BUILDING ADMIN CONTRACTUAL - WES 26 BUILDING ADMIN CONTRACTUAL - WMS 26 BUILDING ADMIN SUPPLIES - FL 2 BUILDING ADMIN SUPPLIES - WMS 2 BUILDING ADMIN SUPPLIES - WMS 2	<u>A 2020.160-02-0000</u>	BUILDING ADMIN NON-INSTRUCTIONAL SALARIES - MES	93,812.00	0.00	93,812.00	675.20	0.0	93,136.80
BUILDING ADMIN NON-INSTRUCTIONAL 155 SALARIES - WMS BUILDING ADMIN NON-INSTRUCTIONAL 269 BUILDING ADMIN NON-INSTRUCTIONAL 269 SALARIES - WHS BUILDING ADMIN NON-INSTRUCTIONAL 269 BUILDING ADMIN NON-INSTRUCTIONAL 269 BUILDING ADMIN NON-INSTRUCTIONAL 269 BUILDING ADMIN CLERICAL OVERTIME 5 BUILDING ADMIN CLERICAL SUBSTITUTES 26, BUILDING ADMIN CONTRACTUAL - WES 26, BUILDING ADMIN CONTRACTUAL - WES 26, BUILDING ADMIN CONTRACTUAL - WES 26, BUILDING ADMIN SUPPLIES - FL 2, BUILDING ADMIN SUPPLIES - WES 2, BUILDING ADMIN SUPPLIES - WMS 2,	A 2020.160-04-0000	BUILDING ADMIN NON-INSTRUCTIONAL SALARIES - WES	110,818.00	0.00	110,818.00	5,201.08	0.00	105,616.92
BUILDING ADMIN NON-INSTRUCTIONAL SALARIES - WHS BUILDING ADMIN NON-INSTRUCTIONAL SALARIES BUILDING ADMIN NON-INSTRUCTIONAL SALARIES BUILDING ADMIN CLERICAL OVERTIME 5 BUILDING ADMIN CONTRACTUAL - WMS BUILDING ADMIN CONTRACTUAL - WHS BUILDING ADMIN SUPPLIES - FL BUILDING ADMIN SUPPLIES - WMS BUILDING ADMIN SUPPLIES - WMS 22, BUILDING ADMIN SUPPLIES - WMS	A 2020.160-05-0000	BUILDING ADMIN NON-INSTRUCTIONAL SALARIES - WMS	155,949.00	0.00	155,949.00	3,273.90	0.00	152,675.10
BUILDING ADMIN NON-INSTRUCTIONAL SALARIES BUILDING ADMIN CLERICAL OVERTIME 5 BUILDING ADMIN CLERICAL OVERTIME 5 BUILDING ADMIN CONTRACTUAL - WES BUILDING ADMIN CONTRACTUAL - WHS BUILDING ADMIN SUPPLIES - FL BUILDING ADMIN SUPPLIES - WES 2, BUILDING ADMIN SUPPLIES - WMS 2,	<u>A 2020.160-06-0000</u>	BUILDING ADMIN NON-INSTRUCTIONAL SALARIES - WHS	269,055.00	0.00	269,055.00	12,130.82	0.0	256,924.18
BUILDING ADMIN CLERICAL OVERTIME 5, BUILDING ADMIN CLERICAL SUBSTITUTES 25, BUILDING ADMIN CONTRACTUAL - WES 26, BUILDING ADMIN CONTRACTUAL - WMS 21, BUILDING ADMIN CONTRACTUAL - WMS 21, BUILDING ADMIN CONTRACTUAL - WMS 21, BUILDING ADMIN SUPPLIES - FL 2, BUILDING ADMIN SUPPLIES - WMS 2, BUILDING ADMIN SUPPLIES - WMS 2,	<u>A 2020.160-07-0000</u>	BUILDING ADMIN NON-INSTRUCTIONAL SALARIES	0.00	0.00	0.00	45,559.23	0.0	-45,559.23
BUILDING ADMIN CLERICAL SUBSTITUTES 25, BUILDING ADMIN CONTRACTUAL - WES 21, BUILDING ADMIN CONTRACTUAL - WMS 21, BUILDING ADMIN CONTRACTUAL - WMS 2, BUILDING ADMIN SUPPLIES - FL 2, BUILDING ADMIN SUPPLIES - WMS 2, BUILDING ADMIN SUPPLIES - WMS 2,	A 2020.164-07-0053	BUILDING ADMIN CLERICAL OVERTIME	5,000.00	00.0	5,000.00	121.32	0.00	4,878.68
BUILDING ADMIN CONTRACTUAL - WES BUILDING ADMIN CONTRACTUAL - WMS BUILDING ADMIN CONTRACTUAL - WHS BUILDING ADMIN SUPPLIES - FL BUILDING ADMIN SUPPLIES - WMS BUILDING ADMIN SUPPLIES - WMS	A 2020.169-07-0054	BUILDING ADMIN CLERICAL SUBSTITUTES	25,000.00	00.0	25,000.00	3,755.50	0.00	21,244.50
BUILDING ADMIN CONTRACTUAL - WMS BUILDING ADMIN CONTRACTUAL - WHS BUILDING ADMIN SUPPLIES - FL BUILDING ADMIN SUPPLIES - WES BUILDING ADMIN SUPPLIES - WMS	<u>A 2020.400-04-0000</u>	BUILDING ADMIN CONTRACTUAL - WES	800.00	0.00	800.00	0.00	656.00	144.00
BUILDING ADMIN CONTRACTUAL - WHS BUILDING ADMIN SUPPLIES - FL BUILDING ADMIN SUPPLIES - WES BUILDING ADMIN SUPPLIES - WMS 2.	A 2020.400-05-0000	BUILDING ADMIN CONTRACTUAL - WMS	700.00	0.00	700.00	0.00	0.00	700.00
BUILDING ADMIN SUPPLIES - FL BUILDING ADMIN SUPPLIES - WES BUILDING ADMIN SUPPLIES - WMS	A 2020.400-06-0000	BUILDING ADMIN CONTRACTUAL - WHS	300.00	00*0	300.00	17.99	00.0	282.01
BUILDING ADMIN SUPPLIES - WES BUILDING ADMIN SUPPLIES - WMS	A 2020.450-01-0000	BUILDING ADMIN SUPPLIES - FL	2,500.00	2,000.00	4,500.00	74.17	2,907.18	1,518.65
BUILDING ADMIN SUPPLIES - WMS	A 2020.450-04-0000	BUILDING ADMIN SUPPLIES - WES	2,000.00	00.00	2,000.00	0.00	0.00	2,000.00
	<u>A 2020.450-05-0000</u>	BUILDING ADMIN SUPPLIES - WMS	2,000.00	0.00	2,000.00	0.00	0.00	2,000.00

09/11/2023 11:15 AM

Page 6/31

VANTAGH UFSD onsite at Nassau BOCES ppropriation Status Detail Report By Function From 7/1/2023 To 7/31/202
--



Account	Description	Budget	Adjustments	Adj. Budget	Expensed	Encumbered	Available
A 2020.450-06-0000	BUILDING ADMIN SUPPLIES - WHS	9,045.00	00.0	9,045.00	525.33	0.00	8,519.67
A 2020.450-07-0052	BUILDING ADMIN SECURITY SUPPLIES	600.00	00.00	600.00	0.00	346.00	254.00
2020	BUILDING ADMINISTRATION	3,500,731.00	2,000.00	3,502,731.00	202,843.75	3,909.18	3,295,978.07
A 2021.150-07-0000	SPECIAL ED ADMIN CSE CHAIRPERSON & ASST SALARIES	348,783.00	0.00	348,783.00	6,095.83	0.00	342,687.17
<u>A 2021.160-07-0000</u>	SPECIAL ED ADMIN CLERICAL SALARIES	151,001.00	0.00	151,001.00	0.00	0.00	151,001.00
A 2021 164-07-0053	SPECIAL ED ADMIN CLERICAL OVERTIME	5,000.00	0.00	5,000.00	1,532.85	0.00	3,467.15
A 2021 450-07-0000	SPECIAL ED ADMIN MATERIALS & SUPPLIES	2,500.00	0.00	2,500.00	0.00	0.00	2,500.00
2021	SPECIAL ED ADMIN	507,284.00	0.00	507,284.00	7,628.68	0.00	499,655.32
A 2060.150-07-0000	STAFF DEVEL-TEACHER LEADERSHIP PROGS	30,000.00	0.00	30,000.00	0.00	0.00	30,000.00
A 2060.404-07-0000	PLANNING STAFF DEVELOPMENT DISTRICT PROGRAMS	41,525.00	0.0	41,525,00	0.00	306.99	41,218.01
A 2060.450-07-0000	PLANNING MATERIAL & SUPPLIES	1,500.00	0.00	1,500.00	0.00	0.00	1,500.00
2060	* *	73,025.00	0.00	73,025.00	0.00	306.99	72,718.01
A 2070.150-07-0000	INSERVICE TEACHER PAYMENTS	0.00	0.00	00.00	500.00	0.00	-500.00
A 2070.400-07-0000	INSERVICE TRAINING CONTRACTUAL	82,500.00	88.00	82,588.00	456.37	688.00	81,443.63
A 2070.490-07-3013	BOCES - PROFESSIONAL DEVELOPMENT	80,000.00	-9,511.00	70,489.00	0.00	0.00	70,489.00
2070	INSERVICE TRAINING-INSTRUCTION *	162,500.00	-9,423.00	153,077.00	956.37	688.00	151,432.63
20	CENTRAL & BUILDING ADMIN, PROF ** DEVELOPMENT	4,457,010.00	-7,423.00	4,449,587.00	211,428.80	5,583.56	4,232,574.64
A 2110.120-01-0000	GEN ED TEACHER SALARIES SPECIALS - FL	989,574.00	0.00	989,574.00	0.00	0.00	989,574.00
A 2110.120-01-1003	GEN ED TEACHER SALARIES K-3 - FL	1,358,583.00	0.00	1,358,583.00	0.00	00.0	1,358,583.00
A 2110.120-01-4006	GEN ED TEACHER SALARIES 4-6 - FL	655,766.00	0.00	655,766.00	00.0	0.00	655,766.00
A 2110.120-02-0000	GEN ED TEACHER SALARIES SPECIALS - MES	661,279.00	0.00	661,279.00	0.00	0.00	661,279.00
A 2110.120-02-1003	GEN ED TEACHER SALARIES K-3 - MES	976,201.00	0.00	976,201.00	0.00	0.00	976,201.00
<u>A 2110.120-02-4006</u>	GEN ED TEACHER SALARIES 4-6 - MES	379,005.00	0.00	379,005.00	0.00	0.00	379,005.00
A 2110.120-04-0000	GEN ED TEACHER SALARIES SPECIALS - WES	1,759,029.00	00.0	1,759,029.00	0.00	0.00	1,759,029.00
A 2110.120-04-1003	GEN ED TEACHER SALARIES K-3 - WES	2,217,518.00	0.00	2,217,518.00	0.00	0.00	2,217,518.00
A 2110.120-04-4006	GEN ED TEACHER SALARIES 4-6 - WES	946,270.00	0.00	946,270.00	0.00	00.00	946,270.00
A 2110.120-05-4006	GEN ED TEACHER SALARIES 6TH GRADE - WMS	1,063,887.00	0.00	1,063,887.00	0.00	0.00	1,063,887.00
A 2110.120-07-0000	GEN ED TEACHER SALARIES	434,000.00	0.00	434,000.00	0.00	434,000.00	00.00
A 2110.120-07-0020	GEN ED TEACHER SALARIES HORIZON	58,613.00	0.00	58,613.00	00.0	0.00	58,61
09/11/2023 11:15 AM						<u>a</u>	Page 7/31

NUISION

Account	Description	Budget	Adjustments	Adj. Budget	Expensed	Encumbered	Available
	PROGRAM						
A 2110.130-05-0000	GEN ED TEACHER SALARIES 7-8 - WMS	4,838,126.00	0.00	4,838,126.00	0.00	0.00	4,838,126.00
A 2110.130-06-0000	GEN ED TEACHER SALARIES 9-12 - WHS	7,360,004.00	0.00	7,360,004.00	0.00	00.0	7,360,004.00
A 2110.130-06-0026	GEN ED DRIVER'S ED SALARIES	864.00	0.00	864.00	0.00	00.00	864.00
A 2110.131-06-0000	GEN ED DETENTION SUPERVISOR - WHS	10,301.00	0.00	10,301.00	0.00	0.00	10,301.00
A 2110.140-07-0054	GEN ED PER DIEM SUBSTITUTES	500,000.00	0.00	500,000.00	22,923,36	00.0	477,076.64
A 2110.141-07-0053	GEN ED PREP COVERAGE	50,000.00	0.00	50,000.00	405.00	00.0	49,595,00
A 2110.152-07-0000	GEN ED CURRICULUM WRITING	30,000.00	0.00	30,000.00	2,250.00	0,00	27,750.00
A 2110.169-07-0054	SUBSTITUTE TEACHER AIDES/MONITORS	0.00	0.00	00'0	422.03	0.00	-422.03
A 2110.200-01-0000	GEN ED FURNITURE - INSTRUCTIONAL - FL	18,200.00	0.00	18,200.00	00.0	2,859.11	15,340.89
A 2110.200-01-0010	GEN ED EQUIPMENT - ART - FL	2,200.00	0.00	2,200.00	0.00	0.00	2,200.00
<u>A 2110.200-02-0000</u>	GEN ED FURNITURE - INSTRUCTIONAL - MES	5,344.00	00.0	5,344.00	0.00	0.00	5,344.00
A 2110.200-02-0010	GEN ED EQUIPMENT - ART - MES	2,200.00	0.00	2,200.00	0.00	00.0	2,200.00
A 2110.200-04-0007	GEN ED FURNITURE - MUSIC - WES	0.00	351.50	351.50	00.0	351.50	0.00
A 2110.200-04-0010	GEN ED EQUIPMENT - ART - WES	4,500.00	0.00	4,500.00	0.00	00.0	4,500.00
A 2110.200-05-0000	GEN ED FURNITURE - INSTRUCTIONAL - WMS	48,000.00	0.00	48,000.00	0.00	0.00	48,000.00
<u>A 2110.200-05-0007</u>	GEN ED FURNITURE - MUSIC - WMS	0'00	1,250.00	1,250.00	0.00	1,250.00	00.0
<u>A 2110.200-05-0010</u>	GEN ED FURNITURE - ART - WMS	20,000.00	0.00	20,000.00	00.0	00.00	20,000.00
A 2110.200-06-0000	GEN ED FURNITURE - INSTRUCTIONAL - WHS	41,824.00	0.00	41,824.00	0.00	0.00	41,824.00
A 2110.200-06-0010	GEN ED FURNITURE - ART - WHS	0.00	8,080.85	8,080.85	0.00	8,080.85	00.0
A 2110.201-01-0000	GEN ED EQUIPMENT <\$5000 - INSTRUCTIONAL - FL	2,000.00	0.00	2,000.00	0.00	0.00	2,000.00
A 2110.201-01-0007	GEN ED EQUIPMENT <\$5000 - MUSIC - FL	5,000.00	00.0	5,000.00	0.00	1,063.44	3,936.56
A 2110.201-02-0007	GEN ED EQUIPMENT <\$5000 - MUSIC - MES	4,000.00	00.0	4,000.00	0.00	835.56	3,164.44
A 2110.201-04-0000	GEN ED EQUIPMENT <\$5000 - INSTRUCTIONAL - WES	4,000.00	0.00	4,000.00	0.00	0.00	4,000.00
A 2110.201-04-0007	GEN ED EQUIPMENT <\$5000 - MUSIC - WES	9,000.00	0.00	9,000.00	0.00	7,064.70	1,935.30
A 2110.201-05-0007	GEN ED EQUIPMENT <\$5000 - MUSIC - WMS	6,500.00	0.00	6,500.00	00.0	2,592.00	3,908.00
<u>A 2110.201-05-0015</u>	GEN ED EQUIPMENT <\$5000 - FACS - WMS	1,800.00	0.00	1,800.00	00.00	0.00	1,800.00
<u>A 2110.201-06-0007</u>	GEN ED EQUIPMENT <\$5000 - MUSIC - WHS	15,250.00	0.00	15,250.00	00.0	820.00	14,430.00
A 2110.201-06-0015	GEN ED EQUIPMENT <\$5000 - FACS - WHS	1,400.00	0.00	1,400.00	00.0	0,00	1,400.00
<u>A 2110.201-06-0027</u>	GEN ED EQUIPMENT <\$5000 - TECH ED - WHS	36,443.00	0.00	36,443.00	0.00	930.30	35,512.70
09/11/2023 11:15 AM						ď	Page 8/31

(

A	Description	44-6-0	A discontant of	A di Dudant			
Account	Description	prager	Adjustments	Aaj. Buaget	Expensed	Encumbered	Available
A 2110.202-06-0027	GEN ED EQUIPMENT >\$5000 - TECH ED - WHS	15,530.00	0.00	15,530.00	0.00	14,700.00	830.00
A 2110.400-01-0007	GEN ED CONTRACTUAL - MUSIC - FL	3,600.00	612.00	4,212.00	365.00	2,000.00	1,847.00
A 2110.400-01-0010	GEN ED CONTRACTUAL - ART - FL	280.00	0.00	280.00	00.00	0.00	280.00
A 2110.400-01-0019	GEN ED CONTRACTUAL - K-5 STEAM - FL	6,000.00	0.00	6,000.00	0.00	1,395.00	4,605.00
A 2110.400-02-0000	GEN ED CONTRACTUAL - MES	200.00	0.00	200.00	175.00	00'00	25.00
A 2110.400-02-0007	GEN ED CONTRACTUAL - MUSIC - MES	3,500.00	121.00	3,621.00	121.00	1,800.00	1,700.00
A 2110.400-02-0010	GEN ED CONTRACTUAL - ART - MES	280.00	0.00	280.00	0.00	0.00	280.00
A 2110.400-02-0019	GEN ED CONTRACTUAL - K-5 STEAM - MES	4,850.00	0.00	4,850.00	0.00	1,395.00	3,455.00
A 2110.400-04-0007	GEN ED CONTRACTUAL - MUSIC - WES	5,000.00	756.00	5,756.00	756.00	2,500.00	2,500.00
A 2110.400-04-0010	GEN ED CONTRACTUAL - ART - WES	280.00	0.0	280.00	0.00	0.00	280.00
A 2110.400-04-0019	GEN ED CONTRACTUAL - K-5 STEAM - WES	4,850.00	0.0	4,850.00	0.00	1,395.00	3,455.00
A 2110.400-05-0007	GEN ED CONTRACTUAL - MUSIC - WMS	7,300.00	150.00	7,450.00	0.00	3,000.00	4,450.00
A 2110.400-05-0010	GEN ED CONTRACTUAL - ART - WMS	750.00	0.00	750.00	0.00	0.00	750.00
A 2110.400-05-0012	Gen ed contractual - English/Ela - Wms	175.00	00.0	175.00	0.00	0.00	175.00
A 2110.400-05-0015	GEN ED CONTRACTUAL - FACS - WMS	1,800.00	868.38	2,668.38	00.0	868.38	1,800.00
A 2110.400-05-0016	GEN ED CONTRACTUAL - MATH - WMS	610.00	0.00	610.00	0.00	00.0	610.00
A 2110.400-05-0017	GEN ED CONTRACTUAL - SCIENCE - WMS	1,950.00	0.00	1,950.00	0.00	00.0	1,950.00
A 2110.400-05-0027	GEN ED CONTRACTUAL - TECH ED - WMS	4,095.00	3,000.00	7,095.00	00.0	3,000.00	4,095.00
A 2110.400-06-0003	GEN ED CONTRACTUAL - WORLD LANGUAGE - WHS	135.00	00.0	135.00	0.00	0.00	135.00
A 2110.400-06-0007	GEN ED CONTRACTUAL - MUSIC - WHS	13,000.00	190.00	13,190.00	190.00	4,000.00	9,000.00
A 2110.400-06-0010	GEN ED CONTRACTUAL - ART - WHS	4,275.00	2,168.00	6,443.00	0.00	2,168.00	4,275.00
A 2110.400-06-0011	GEN ED CONTRACTUAL - BUSINESS ED - WHS	5,940.00	0.00	5,940.00	0.00	00.0	5,940.00
<u>A 2110.400-06-0012</u>	GEN ED CONTRACTUAL - ENGLISH/ELA - WHS	367.00	0.00	367.00	00.00	00.0	367.00
A 2110.400-06-0016	GEN ED CONTRACTUAL - MATH - WHS	2,860.00	00.0	2,860.00	0.00	0.00	2,860.00
A 2110.400-06-0017	GEN ED CONTRACTUAL - SCIENCE - WHS	6,614.00	0.00	6,614.00	0.00	0.00	6,614.00
A 2110.400-06-0018	GEN ED CONTRACTUAL - SOCIAL STUDIES - WHS	1,050.00	0.00	1,050.00	0.00	0.00	1,050.00
A 2110.400-06-0027	GEN ED CONTRACTUAL - TECH ED - WHS	10,815.00	2,000.00	12,815.00	0.00	2,000.00	10,815.00
A 2110.400-07-0005	GEN ED CONTRACTUAL - PHYS ED	5,500.00	0.00	5,500.00	0.00	2,700,00	2,800.00
A 2110.400-07-0007	GEN ED CONTRACTUAL - MUSIC	1,100.00	0.00	1,100.00	0.0	0.0	1,100.00
09/11/2023 11:15 AM						Ра	Page 9/31



Account	Description	Rudnet	Adiustments	Adi Rudnet	Exnansad	Fucumhered	Availahla
		1	emannenfau	- indiana - indiana			
<u>A 2110.400-07-0020</u>	GEN ED CONTRACTUAL - HORIZONS PROGRAM	12,795.00	0.00	12,795.00	0.00	199.00	12,596.00
A 2110.402-07-0000	GEN ED CONTRACTUAL - CURRICULUM	20,000.00	4,309.13	24,309.13	2,299.38	5,776.11	16,233.64
A 2110.404-07-0000	GEN ED DISTRICT WIDE TRAVEL	1,500.00	0.00	1,500.00	0.00	00.00	1,500.00
A 2110.405-07-0000	GEN ED COPIERS ELEMENTARY & SECONDARY	40,000.00	10,000.00	50,000.00	0.00	20,000.00	30,000.00
A 2110.450-01-0000	GEN ED SUPPLIES - FL	27,200.00	2,000.00	29,200.00	790.45	21,764.21	6,645.34
A 2110.450-01-0004	GEN ED SUPPLIES - READING - FL	23,331.00	0.00	23,331.00	0.00	5,890.68	17,440.32
A 2110.450-01-0007	GEN ED SUPPLIES - MUSIC - FL	2,180.00	0.00	2,180.00	0.00	0.00	2,180.00
A 2110.450-01-0010	GEN ED SUPPLIES - ART - FL	1,700.00	0.00	1,700.00	0.00	1,449.65	250.35
A 2110.450-01-0016	GEN ED SUPPLIES - MATH - FL	1,656.00	0.00	1,656.00	0.00	639.98	1,016.02
A 2110.450-01-0017	GEN ED SUPPLIES - SCIENCE - FL	3,500.00	8,916.11	12,416.11	0.00	1,554.00	10,862.11
A 2110.450-01-0018	GEN ED SUPPLIES - SOCIAL STUDIES - FL	550.00	0.00	550.00	0.00	0.00	550.00
A 2110.450-01-0019	GEN ED SUPPLIES - K -5 STEAM - FL	10,840.00	0.00	10,840.00	0.00	6,347.68	4,492.32
A 2110.450-02-0000	GEN ED SUPPLIES - MES	47,058.00	0.00	47,058.00	397.27	37,963.47	8,697.26
A 2110 450-02-0004	GEN ED SUPPLIES - READING - MES	18,331.00	0.00	18,331.00	1,003.50	7,703.64	9,623.86
A 2110.450-02-0007	GEN ED SUPPLIES - MUSIC - MES	1,880.00	0.00	1,880.00	0.00	0.00	1,880.00
A 2110 450-02-0010	GEN ED SUPPLIES - ART - MES	1,200.00	0.00	1,200.00	0.00	1,049.51	150.49
A 2110.450-02-0016	GEN ED SUPPLIES - MATH - MES	1,301.00	0.00	1,301.00	0.00	0.00	1,301.00
A 2110.450-02-0017	GEN ED SUPPLIES - SCIENCE - MES	3,500.00	5,197.84	8,697.84	1,554.00	00.0	7,143.84
<u>A 2110.450-02-0018</u>	GEN ED SUPPLIES - SOCIAL STUDIES - MES	700.00	0.00	700.00	0.00	0.00	700.00
<u>A 2110.450-02-0019</u>	GEN ED SUPPLIES - K-5 STEAM - MES	8,518.00	0.00	8,518.00	0.00	00.0	8,518.00
A 2110.450-04-0000	GEN ED SUPPLIES - WES	86,000.00	0.00	86,000.00	0.00	63,960.66	22,039.34
A 2110.450-04-0004	GEN ED SUPPLIES - READING - WES	41,662.00	0.00	41,662.00	0.00	11,334.48	30,327.52
A 2110.450-04-0007	GEN ED SUPPLIES - MUSIC - WES	3,000.00	52.75	3,052.75	0.00	52.75	3,000.00
A 2110.450-04-0010	GEN ED SUPPLIES - ART - WES	2,800.00	0.00	2,800.00	0.00	2,499.98	300.02
A 2110 450-04-0016	GEN ED SUPPLIES - MATH - WES	2,957.00	0.00	2,957.00	0.00	2,511.21	445.79
A 2110.450-04-0017	GEN ED SUPPLIES - SCIENCE - WES	7,000.00	9,307.07	16,307.07	0.00	1,554.00	14,753.07
A 2110.450-04-0018	GEN ED SUPPLIES - SOCIAL STUDIES - WES	1,250.00	0.00	1,250.00	0.00	0.00	1,250.00
A 2110.450-04-0019	GEN ED SUPPLIES - K-5 STEAM - WES	19,358.00	00.00	19,358.00	0.00	10,332.65	9,025.35
A 2110.450-05-0000	GEN ED SUPPLIES - WMS	29,495.00	00.0	29,495.00	0.00	3,941.98	25,553.02
A 2110.450-05-0003	GEN ED SUPPLIES - WORLD LANGUAGE - WMS	2,140.00	0.00	2,140.00	79.10	428.80	1,632.10
A 2110.450-05-0004	GEN ED SUPPLIES - READING - WMS	5,575.00	0.00	5,575.00	1,156.68	1,114.88	3,303.44
09/11/2023 11:15 AM						Page	ge 10/31

	/1/2023 To 7/31/2023
WANTAGH UFSD onsite at Nassau BOCES	Appropriation Status Detail Report By Function From 7/1/2023 To 7/31/202

ił



Account	Description	Budget	Adjustments	Adi. Budget	Expensed	Encumbered	Available
							Ĩ
A 2110.450-05-0007	GEN ED SUPPLIES - MUSIC - WMS	4,600.00	0.00	4,600.00	0.00	00.0	4,600.00
A 2110.450-05-0010	GEN ED SUPPLIES - ART - WMS	19,000.00	0.00	19,000.00	0.00	7,997.86	11,002.14
A 2110.450-05-0011	GEN ED SUPPLIES - BUSINESS ED - WMS	3,100.00	0.00	3,100.00	0.00	499.86	2,600.14
A 2110.450-05-0012	GEN ED SUPPLIES - ENGLISH/ELA - WMS	3,210.00	0.00	3,210.00	0.00	1,940.35	1,269.65
<u>A 2110.450-05-0015</u>	GEN ED SUPPLIES - FACS - WMS	6,000.00	0.00	6,000.00	0.00	0.00	6,000.00
A 2110.450-05-0016	GEN ED SUPPLIES - MATH - WMS	2,721.00	0.00	2,721.00	0.00	1,730.24	990.76
A 2110.450-05-0017	GEN ED SUPPLIES - SCIENCE - WMS	23,240.00	0.00	23,240.00	0.00	5,143.68	18,096.32
A 2110.450-05-0018	GEN ED SUPPLIES - SOCIAL STUDIES - WMS	3,372.00	0.00	3,372.00	00.0	199.93	3,172.07
<u>A 2110.450-05-0027</u>	GEN ED SUPPLIES - TECH ED - WMS	4,260.00	0.00	4,260.00	0.00	0.00	4,260.00
<u>A 2110.450-06-0000</u>	GEN ED SUPPLIES - WHS	30,569.00	53.62	30,622.62	0.00	5,018.80	25,603.82
<u>A 2110.450-06-0003</u>	GEN ED SUPPLIES - WORLD LANGUAGE - WHS	3,187.00	00.0	3,187.00	0.00	1,676.17	1,510.83
A 2110.450-06-0004	GEN ED SUPPLIES - READING - WHS	1,453.00	0.00	1,453.00	0.00	179.80	1,273.20
A 2110.450-06-0007	GEN ED SUPPLIES - MUSIC - WHS	10,300.00	0.00	10,300.00	0.00	0.00	10,300.00
A 2110.450-06-0010	GEN ED SUPPLIES - ART - WHS	21,800.00	4,401.36	26,201.36	0.00	18,396.89	7,804.47
A 2110.450-06-0011	GEN ED SUPPLIES - BUSINESS ED - WHS	2,350.00	0.00	2,350.00	0.00	476.73	1,873.27
A 2110.450-06-0012	GEN ED SUPPLIES - ENGLISH/ELA - WHS	3,273.00	0.00	3,273.00	0.00	599.86	2,673.14
A 2110.450-06-0015	GEN ED SUPPLIES - FACS - WHS	10,200.00	0.00	10,200.00	0.00	2,062.09	8,137,91
A 2110.450-06-0016	GEN ED SUPPLIES - MATH - WHS	12,393.00	0.00	12,393.00	0.00	1,628.41	10,764.59
A 2110.450-06-0017	GEN ED SUPPLIES - SCIENCE - WHS	23,690.00	0.00	23,690.00	0.00	8,656.87	15,033.13
A 2110.450-06-0018	GEN ED SUPPLIES - SOCIAL STUDIES - WHS	2,219.00	00.0	2,219.00	0.00	298.94	1,920.06
A 2110.450-06-0027	GEN ED SUPPLIES - TECH ED - WHS	7,150.00	2,000.00	9,150.00	0.00	3,263.57	5,886.43
A 2110.450-07-0000	GEN ED TESTING SUPPLIES	1,500.00	0.00	1,500.00	0.00	472.60	1,027.40
A 2110.450-07-0003	GEN ED SUPPLIES - WORLD LANGUAGE	3,400.00	0.00	3,400.00	0,00	447.28	2,952.72
A 2110.450-07-0005	GEN ED SUPPLIES - PHYS ED	5,000.00	235.02	5,235.02	0.00	5,215.57	19.45
A 2110.450-07-0020	GEN ED SUPPLIES - HORIZON PROGRAM	12,188.00	0.00	12,188.00	2,022.82	6,144.53	4,020.65
A 2110.480-01-0000	GEN ED TEXTBOOKS - FL	4,000.00	-4,000.00	0.00	0.00	00.0	0.00
A 2110.480-01-0004	GEN ED TEXTBOOKS - READING - FL	7,214.00	0.00	7,214.00	0.00	2,605.68	4,608.32
A 2110.480-01-0016	GEN ED TEXTBOOKS - MATH - FL	1,680.00	0.00	1,680.00	0.00	00.00	1,680.00
A 2110.480-01-0017	GEN ED TEXTBOOKS - SCIENCE - FL	14,817.00	0.00	14,817.00	0.00	0.00	14,817.00
A 2110.480-01-0018	GEN ED TEXTBOOKS - SOCIAL STUDIES - FL	4,491.00	0.00	4,491.00	0.00	0.00	4,491.00
A 2110.480-01-0019	GEN ED TEXTBOOKS - K-5 STEAM - FL	2,520.00	0.00	2,520.00	0.00	0.00	2,520.00
09/11/2023 11:15 AM						Page	Je 11/31

BOCES
sau B(
at Nas
onsite
UFSD
TAGH
WAN



Account	Description	Budget	Adjustments	Adj. Budget	Expensed	Encumbered	Available
A 2110 480-02-0004	GEN ED TEXTBOOKS - READING - MES	5,668.00	0.0	5,668.00	00:0	2,181.60	3,486.40
A 2110.480-02-0016	GEN ED TEXTBOOKS - MATH - MES	1,320.00	0.00	1,320.00	00.0	0.00	1,320.00
A 2110.480-02-0017	GEN ED TEXTBOOKS - SCIENCE - MES	11,642.00	00'0	11,642.00	00.0	0.00	11,642.00
A 2110 480-02-0018	GEN ED TEXTBOOKS - SOCIAL STUDIES - MES	3,528.00	0.00	3,528.00	00.00	0.00	3,528.00
A 2110.480-02-0019	GEN ED TEXTBOOKS - K-5 STEAM - MES	1,980.00	0.00	1,980.00	00.0	0.00	1,980.00
A 2110.480-04-0004	GEN ED TEXTBOOKS - READING - WES	12,881.00	00.0	12,881.00	00.0	9,977.04	2,903.96
<u>A 2110.480-04-0016</u>	GEN ED TEXTBOOKS - MATH - WES	3,000.00	0.00	3,000.00	00.0	0.00	3,000.00
A 2110.480-04-0017	GEN ED TEXTBOOKS - SCIENCE - WES	26,459.00	0.00	26,459.00	00.0	0.00	26,459.00
<u>A 2110.480-04-0018</u>	GEN ED TEXTBOOKS - SOCIAL STUDIES - WES	8,019.00	0.00	8,019.00	0.00	0.00	8,019.00
A 2110.480-04-0019	GEN ED TEXTBOOK - K-5 STEAM - WES	3,000.00	0.00	3,000.00	00.0	0.00	3,000.00
A 2110 480-05-0003	GEN ED TEXTBOOKS - WORLD LANGUAGE - WMS	11,780.00	0.00	11,780.00	0.00	10,183.50	1,596.50
A 2110.480-05-0012	GEN ED TEXTBOOKS - ENGLISH/ELA - WMS	2,877.00	00.0	2,877.00	00.0	0.00	2,877.00
A 2110.480-05-0016	GEN ED TEXTBOOKS - MATH - WMS	4,000.00	00.0	4,000.00	00.0	0.00	4,000.00
A 2110.480-05-0017	GEN ED TEXTBOOKS - SCIENCE - WMS	12,692.00	00.0	12,692.00	00'0	00.0	12,692.00
A 2110.480-06-0003	GEN ED TEXTBOOKS - WORLD LANGUAGE - WHS	18,686.00	0.00	18,686.00	0.00	2,956.50	15,729,50
A 2110 480-06-0011	GEN ED TEXTBOOKS - BUSINESS ED - WHS	600.00	00.0	600,00	00.00	00.0	600.009
A 2110.480-06-0012	GEN ED TEXTBOOKS - ENGLISH/ELA - WHS	4,134.00	0.00	4,134.00	0.00	0.00	4,134.00
A 2110 480-06-0016	GEN ED TEXTBOOKS - MATH - WHS	20,700.00	0.00	20,700.00	0.00	0.00	20,700.00
A 2110.480-06-0017	GEN ED TEXTBOOKS - SCIENCE - WHS	18,850.00	0.00	18,850.00	00.0	0.00	18,850.00
A 2110.480-06-0018	GEN ED TEXTBOOKS - SOCIAL STUDIES - WHS	1,100.00	0.00	1,100.00	0.00	0.00	1,100.00
A 2110 480-07-0013	GEN ED TEXTBOOKS - ENL - DISTRICTWIDE	1,100.00	0.00	1,100.00	0.00	0.00	1,100.00
A 2110.481-01-0000	GEN ED NEW TEXTBOOKS - FL	16,067.00	-8,916.11	7,150.89	0.00	00.0	7,150.89
A 2110 481-02-0000	GEN ED NEW TEXTBOOKS - MES	16,067.00	-5,197.84	10,869.16	0.00	0.00	10,869.16
A 2110.481-04-0000	GEN ED NEW TEXTBOOKS - WES	16,067.00	-9,307.07	6,759.93	0.00	00.0	6,759.93
A 2110.481-05-0000	GEN ED NEW TEXTBOOKS - WMS	39,406.00	0.00	39,406.00	0.00	0.00	39,406.00
A 2110.481-06-0000	GEN ED NEW TEXTBOOKS - WHS	47,330.00	3,093.64	50,423.64	3,093.64	32,623.02	14,706.98
A 2110.482-07-0000	GEN ED NON-PUBLIC SCHOOL TEXTBOOKS	40,000.00	0.00	40,000.00	0.00	00.00	40,000.00
A 2110.490-07-3014	BOCES - ELLEVATION	7,094.00	-7,094.00	0.00	0.00	00.00	00.0
A 2110.490-07-3015	BOCES - IREADY	22,532.00	00.00	22,532.00	0.00	0.00	22,532.00
A 2110.490-07-3016	BOCES - ARTS IN ED	40,250.00	6,890.00	47,140.00	00.0	0.00	47,140.00
09/11/2023 11:15 AM						Page	ge 12/31

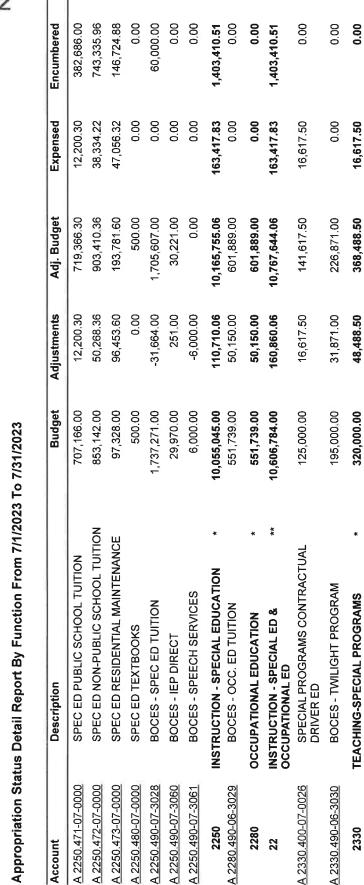
VANTAGH UFSD onsite at Nassau BOCES	propriation Status Detail Report By Function From 7/1/2023 To 7/31/2023
WANTAG	Appropriati



Account	Description	Budget	Adjustments	Adj. Budget	Expensed	Encumbered	Available
A 2110.490-07-3017	BOCES - LANGUAGE ASSESSMENT	10,000.00	0.00	10,000.00	00.0	00.0	10,000.00
A 2110.490-07-3018	BOCES - SCORING & ASSESSMENTS	40,000.00	0.00	40,000.00	00.00	00.0	40,000.00
A 2110 490-07-3019	BOCES - DATA WAREHOUSE	13,753.00	378.00	14,131.00	0.00	00.00	14,131.00
A 2110.490-07-3020	BOCES - STATE REPORTING	31,518.00	1,695.00	33,213.00	0.00	00.0	33,213.00
A 2110.490-07-3021	BOCES - TUTORING	20,000.00	00'0	20,000.00	00.0	00.00	20,000.00
A 2110.490-07-3022	BOCES - CENTER FOR ONLINE LEARNING	3,914.00	0.00	3,914.00	00.0	0.00	3,914.00
A 2110 490-07-3024	BOCES - ENVIRONMENTAL ED	5,000.00	-5,000.00	0.00	00.00	0.00	00.00
A 2110.490-07-3058	BOCES - ARTS IN ED PROFESSIONAL DEVELOPMENT	3,500.00	285.00	3,785.00	0.00	0.00	3,785.00
<u>A 2110.490-07-3059</u>	BOCES - EXPLORATORY ENRICHMENT	11,100.00	-3,960.00	7,140.00	00.0	00.0	7,140.00
A 2110.490-07-3077	BOCES - ACHIEVE 3000	18,275.00	0.00	18,275.00	00.00	0.00	18,275.00
A 2110.490-07-3093	BOCES - RTI	0.00	9,511.00	9,511.00	0.00	0.00	9,511.00
2110	INSTRUCTION - GENERAL EDUCATION *	25,889,150.00	44,398.25	25,933,548.25	40,004.23	843,415.53	25,050,128.49
21	INSTRUCTION - GENERAL ED	25,889,150.00	44,398.25	25,933,548.25	40,004.23	843,415.53	25,050,128.49
A 2250.150-01-0000	SPEC ED TEACHER SALARIES - FL	417,650.00	0.00	417,650.00	00.0	00.00	417,650.00
<u>A 2250.150-02-0000</u>	SPEC ED TEACHER SALARIES - MES	357,107.00	00.0	357,107.00	0.00	0.00	357,107.00
<u>A 2250.150-04-0000</u>	SPEC ED TEACHER SALARIES - WES	1,384,375.00	00.00	1,384,375.00	0.00	0.00	1,384,375.00
<u>A 2250.150-05-0000</u>	SPEC ED TEACHER SALARIES - WMS	1,230,103.00	00.00	1,230,103.00	0.00	0.00	1,230,103.00
<u>A 2250.150-06-0000</u>	SPEC ED TEACHER SALARIES - WHS	991,723.00	00.00	991,723.00	0.00	0.00	991,723.00
A 2250.160-01-0000	SPEC ED AIDES - FL	290,715.00	00.00	290,715.00	4,712.49	0.00	286,002.51
A 2250.160-02-0000	SPEC ED AIDES - MES	199,606.00	00.00	199,606.00	3,545.08	0.00	196,060.92
<u>A 2250.160-04-0000</u>	SPEC ED AIDES - WES	338,346.00	00.00	338,346.00	4,139.06	0.00	334,206.94
A 2250.160-05-0000	SPEC ED AIDES - WMS	287,345.00	00.00	287,345.00	7,241.10	0.00	280,103.90
<u>A 2250.160-06-0000</u>	SPEC ED AIDES - WHS	130,613.00	0.00	130,613.00	5,869.04	0.00	124,743.96
A 2250 161-01-0000	SPEC ED OCC & PHYS THERAPISTS - FL	132,992.00	00.00	132,992.00	0.00	0.00	132,992.00
<u>A 2250.161-02-0000</u>	SPEC ED OCC & PHYS THERAPISTS - MES	26,323.00	0.00	26,323.00	0.00	0.00	26,323.00
<u>A 2250.161-04-0000</u>	SPEC ED OCC & PHYS THERAPISTS - WES	80,401.00	00'0	80,401.00	0.00	0.00	80,401.00
A 2250.161-05-0000	SPEC ED OCC & PHYS THERAPISTS - WMS	56,855.00	0.00	56,855.00	0.00	0.00	56,855.00
<u>A 2250.161-06-0000</u>	SPEC ED OCC & PHYS THERAPISTS - WHS	37,314.00	00.0	37,314.00	0.00	0.00	37,314.00
A 2250.169-07-0054	SPEC ED SUBSTITUTE TEACHER AIDES	25,000.00	00.0	25,000.00	956.25	0.00	24,043.75
<u>A 2250.400-07-0000</u>	SPEC ED CONTRACTUAL EXPENSE	574,000.00	-28,749.20	545,250.80	34,537.50	51,654.50	459,058.80
<u>A 2250.401-07-0000</u>	SPEC ED SCREENINGS	25,000.00	17,950.00	42,950.00	4,800.00	13,150.00	25,000.00
<u>A 2250.450-07-0000</u>	SPEC ED MATERIALS & SUPPLIES	37,000.00	0.00	37,000.00	26.47	5,859.17	31,114.36
<u>A 2250.451-07-0000</u>	SPEC ED SPEECH SUPPLIES	1,200.00	00'0	1,200.00	0.00	0.00	1,200.00
09/11/2023 11:15 AM						đ.	Page 13/31

<i>(</i> 0	
Щ.	
ğ	
sal	
las	
at N	
fe	
nsi	
0	
TSC	
5	
ЧU	
Ā	
AN	
Š	

Account



2250

2280 22

A 2330.490-00-3030	BUCES - IWILIGHI PRUGRAM	nn nnn cei	31,8/1.
2330	TEACHING-SPECIAL PROGRAMS *	320,000.00	48,488.
23	TEACHING-SPECIAL PROGRAMS	320,000.00	48,488.
A 2610.150-01-0000	IMC LIBRARIAN SALARIES - FL	17,366.00	0.0
A 2610.150-02-0000	IMC LIBRARIAN SALARIES - MES	17,366.00	0.0
A 2610.150-04-0000	. IMC LIBRARIAN SALARIES - WES	34,731.00	0.0
A 2610.150-05-0000	IMC LIBRARIAN SALARIES - WMS	96,945.00	0.0
A 2610.150-06-0000	IMC LIBRARIAN SALARIES - WHS	129,718.00	0.0
A 2610.160-01-0000	IMC CLERICAL SALARIES - FL	51,339.00	0.0
A 2610.160-02-0000	IMC CLERICAL SALARIES - MES	26,265.00	0.0
A 2610.160-04-0000	IMC CLERICAL SALARIES - WES	63,805.00	0.0
A 2610.160-05-0000	IMC CLERICAL SALARIES - WMS	44,701.00	0.0
A 2610.160-06-0000	IMC CLERICAL SALARIES - WHS	58,720.00	0.0
A 2610.160-07-0000	LIBRARY / A.V. CLERICALS	0.00	0.0
A 2610.200-01-0000	IMC LIBRARY & AV FURNITURE - FL	560.00	0.0
A 2610.200-02-0000	IMC LIBRARY & AV FURNITURE - MES	440.00	0.0
A 2610.200-04-0000	IMC LIBRARY & AV FURNITURE - WES	1,000.00	0.0
A 2610.200-06-0050	IMC AV EQUIPMENT - WHS	600.00	0.0
A 2610.400-01-0000	IMC CONTRACTUAL EXPENSE - FL	84.00	0.0
A 2610.400-02-0000	IMC CONTRACTUAL EXPENSE - MES	66.00	0.0

NUISINN

0.40 324,480.00 121,740.18

Available

500.00

1,645,607.00 30,221.00 0.00 601,889.00

8,598,926.72

9,200,815.72

601,889.00

125,000.00

226,871.00 351,871.00 351,871.00 17,366.00 29,718.00 51,339.00 26,265.00

0.00 0.00

17,366.00 34,731.00 96,945.00

> 0.00 0.00

0.00 0.00 0.00 0.00 0.00 0.00 0.00 0.0

0.00 0.00

0.00 0.00

16,617.50

368,488.50 17,366.00 17,366.00 34,731.00 96,945.00 29,718.00 51,339.00 26,265.00 63,805.00 44,701.00 58,720.00

8

.50

8 8 8 8 8 8 8 8 8

8

0.00

0.00

0.00

0.0 0.00

560.00

0.00 0.00 0.00 0.00

440.00

1,000.00

8 8

560.00

8 8

600.009 84.00 66.00

8 8

09/11/2023 11:15 AM

18,164.16

0.00

440.00

1,000.00

600.009 84.00 66.00

18,164.16

58,720.00

44,701.00

63,805.00

0.00 0.00 0.00 0.00 0.00 0.00 0.00 0.00 0.00



ES	
u BOCES	
t Nassa	
nsite at	
IFSD o	
-AGH L	
MAN	



Account	Description	Budget	Adjustments	Adj. Budget	Expensed	Encumbered	Available
		110.00		160.00	000	000	160.00
A 2610.400-04-0000	IMC CONTRACTUAL EXPENSE - WES	150.00	0.00	150.00	0.00	0.00	00.061
A 2610.400-06-0050	IMC CONTRACTUAL - AV	2,600.00	0.00	2,600.00	0.00	00'0	2,600.00
A 2610.450-01-0000	IMC SUPPLIES - FL	476.00	1,200.00	1,676.00	182.52	1,414,78	78.70
A 2610.450-02-0000	IMC SUPPLIES - MES	374.00	0.00	374.00	00.00	112.48	261.52
A 2610.450-04-0000	IMC SUPPLIES - WES	850.00	0.00	850.00	0.00	442.04	407.96
A 2610.450-05-0000	IMC SUPPLIES - WMS	2,645.00	0.00	2,645.00	516.39	418.48	1,710.13
A 2610.450-06-0000	IMC SUPPLIES - WHS	2,173.00	0.00	2,173.00	0.00	910.76	1,262.24
A 2610.450-06-0050	IMC SUPPLIES - AV	2,800.00	0.00	2,800.00	0.00	605.40	2,194.60
A 2610.460-01-0000	IMC AIDABLE LIBRARY MATERIALS - FL	5,292.00	-1,200.00	4,092.00	00.00	0.00	4,092.00
A 2610.460-02-0000	IMC AIDABLE LIBRARY MATERIALS - MES	4,158.00	0.00	4,158.00	0.00	110.94	4,047.06
A 2610.460-04-0000	IMC AIDABLE LIBRARY MATERIALS - WES	9,450.00	00'0	9,450.00	0.00	0.00	9,450.00
A 2610.460-05-0000	IMC AIDABLE LIBRARY MATERIALS - WMS	19,275.00	0.00	19,275.00	0.00	0.00	19,275.00
<u>A 2610.460-06-0000</u>	IMC AIDABLE LIBRARY MATERIALS - WHS	19,267.00	0.00	19,267.00	0.00	0.00	19,267.00
A 2610.490-01-3032	BOCES LIBRARY SERVICES - FL	10,687.00	-4,668.00	6,019.00	0.00	0.00	6,019.00
A 2610.490-02-3033	BOCES LIBRARY SERVICES - MES	4,200.00	1,819.00	6,019.00	00'0	0.00	6,019.00
A 2610.490-04-3034	BOCES LIBRARY SERVICES - WES	17,996.00	-2,948.00	15,048.00	0.00	0.00	15,048.00
A 2610 490-05-3035	BOCES LIBRARY SERVICES - WMS	18,996.00	-3,948.00	15,048.00	0.00	0.00	15,048.00
A 2610.490-06-3036	BOCES LIBRARY SERVICES - WHS	22,103.00	-4,047.00	18,056.00	00.0	0.00	18,056.00
2610	SCHOOL LIBRARY & AUDIOVISUAL *	687,198.00	-13,792.00	673,406.00	18,863.07	4,014.88	650,528.05
A 2630.151-07-0000	COMPUTER ED MENTORS	176,372.00	0.00	176,372.00	3,566.24	0.00	172,805.76
A 2630.152-07-0000	TECHNOLOGY TURNKEY & WEBMASTER SALARIES	5,000.00	0.0	5,000.00	0.00	0.00	5,000.00
<u>A 2630 160-07-0000</u>	TECHNOLOGY NON-INSTRUCTIONAL SALARIES	72,839.00	0.0	72,839.00	6,069.92	0.00	66,769.08
A 2630.200-07-0000	TECHNOLOGY FURNITURE	21,500.00	0.00	21,500.00	0.00	0.00	21,500.00
A 2630.201-07-0000	TECHNOLOGY NON-AIDABLE COMPUTER EQUIPMENT <\$5000	10,000.00	0.00	10,000.00	0.00	2,313.40	7,686.60
A 2630.220-07-0000	TECHNOLOGY STATE AIDED HARDWARE	50,000.00	3,950.00	53,950.00	0.00	10,400.13	43,549.87
A 2630.400-07-0000	TECHNOLOGY CONTRACTUAL EXPENSES	92,529.00	-30,000.00	62,529.00	0.00	59,632.49	2,896.51
A 2630.401-07-0000	TECHNOLOGY COMPUTER REPAIRS	5,000.00	0.00	5,000.00	0.00	500.00	4,500.00
A 2630.402-07-0000	TECHNOLOGY CONFERENCES & TRAVEL	1,500.00	0.00	1,500.00	0.00	0.00	1,500.00
A 2630.450-07-0000	TECHNOLOGY SUPPLIES	80,000.00	3,290.04	83,290.04	2,536.00	20,299.69	60,454.35
A 2630.460-07-0000	TECHNOLOGY SOFTWARE	48,701.00	0.00	48,701.00	12,280.61	32,020,91	4,399.48
A 2630.490-07-3039	BOCES - NETWORK SERVICES	627,500.00	21,563.00	649,063.00	0.00	00.00	649,063.00
09/11/2023 11:15 AM						Page	je 15/31

ES	
WANTAGH UFSD onsite at Nassau BOCES	
ы	
ssa	1
Na	1
e at	
site	1
uo (I
-ISD	
Ē	,
GF	1
AT A	
NA	



Account	Description	Budget	Adjustments	Adj. Budget	Expensed	Encumbered	Available
A 2630.490-07-3064	BOCES - NASTECH	6,695.00	0.00	6,695.00	00.0	0.00	6,695.00
A 2630.490-07-3065	BOCES - ERATE	3,900.00	0.00	3,900.00	00.0	0.00	3,900.00
A 2630.490-07-3066	BOCES - MULTI-YEAR TECHNOLOGY PROJECTS	475,396.00	0.00	475,396.00	0.00	0.00	475,396.00
A 2630.490-07-3067	BOCES - MODEL SCHOOLS	6,669.00	00.0	6,669.00	00.0	0.00	6,669.00
A 2630.490-07-3068	BOCES - SMART LICENSES	6,798.00	0.00	6,798.00	0.00	0.00	6,798.00
A 2630.490-07-3069	BOCES - CASTLE LEARNING	11,012.00	0.00	11,012.00	00.00	0.00	11,012.00
A 2630 490-07-3070	BOCES - TECHNOLOGY REPAIRS	75,000.00	0.00	75,000.00	00.0	0.00	75,000.00
A 2630.490-07-3071	BOCES - MICROSOFT CONSORTIUM	66,950.00	-13,239.00	53,711.00	00.0	0.00	53,711.00
A 2630.490-07-3072	BOCES - BOTIE	127,958.00	0.00	127,958.00	00.0	0.00	127,958.00
A 2630.490-07-3073	BOCES - PARENT SQUARE	16,670.00	0.00	16,670.00	0.00	0.00	16,670.00
A 2630.490-07-3075	BOCES - NETWORK & OTHER SOFTWARE PROGRAMS	150,845.00	0.00	150,845.00	00.00	0.00	150,845.00
2630	COMPUTER ASSISTED INSTRUCTION *	2,138,834.00	-14,435.96	2,124,398.04	24,452.77	125,166.62	1,974,778.65
26	LIBRARY & TECHNOLOGY **	2,826,032.00	-28,227.96	2,797,804.04	43,315.84	129,181.50	2,625,306.70
A 2805.160-06-0000	ATTENDANCE NON-INSTRUCTIONAL SALARIES	64,128.00	0.00	64,128.00	5,551.20	0.00	58,576.80
2805	ATTENDANCE-REGULAR SCHOOL *	64,128.00	0.00	64,128.00	5,551.20	00.0	58,576.80
A 2810.150-01-0000	GUIDANCE COUNSELOR SALARIES - FL	41,457.00	0.00	41,457.00	0.00	00.0	41,457.00
A 2810.150-02-0000	GUIDANCE COUNSELOR SALARIES - MES	41,457.00	0.00	41,457.00	0.00	0.00	41,457.00
A 2810.150-04-0000	GUIDANCE COUNSELOR SALARIES - WES	75,187.00	0.00	75,187.00	00.00	0.00	75,187.00
A 2810 150-05-0000	GUIDANCE COUNSELORS SALARIES - WMS	387,473.00	0.00	387,473.00	5,758.53	0.00	381,714.47
A 2810.150-06-0000	GUIDANCE COUNSELORS SALARIES - WHS	632,292.00	0.00	632,292.00	6,239.48	0.00	626,052.52
A 2810.152-07-0000	GUIDANCE COUNSELORS - ADDITIONAL DAYS	29,447.00	0.00	29,447.00	0.00	0.00	29,447.00
A 2810.153-07-0006	GUIDANCE HOME TUTORING INSTRUCTIONAL SALARIES	225,000.00	0.0	225,000.00	4,200.00	0.00	220,800.00
A 2810.160-05-0000	GUIDANCE CLERICAL SALARIES - WMS	63,321.00	0.00	63,321.00	5,276.75	0.00	58,044.25
A 2810.160-06-0000	GUIDANCE CLERICAL SALARIES - WHS	93,964.00	0.00	93,964.00	7,830.32	00.0	86,133.68
A 2810.200-07-0000	GUIDANCE FURNITURE	1,200.00	0.00	1,200.00	0.00	00.00	1,200.00
A 2810.400-07-0000	GUIDANCE CONTRACTUAL EXPENSE	3,080.00	0.00	3,080.00	375.00	125.00	2,580.00
A 2810.401-07-0006	GUIDANCE HOME TUTORING CONTRACTUAL	15,000.00	0.00	15,000.00	0.00	14,000.00	1,000.00
A 2810.450-07-0000	GUIDANCE MATERIALS & SUPPLIES	3,408.00	0.00	3,408.00	0.00	748.51	2,659.49
A 2810.490-07-3040	BOCES - NAVIANCE	11,743.00	0.00	11,743.00	0.00	0.00	11,743.00
09/11/2023 11:15 AM						Å	Page 16/31

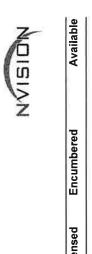
VANTAGH UFSD onsite at Nassau BOCES	ppropriation Status Detail Report By Function From 7/1/2023 To 7/31/2023
WANT/	Appropr



(e)
1	ž	

Account	Description	Budget	Adjustments	Adj. Budget	Expensed	Encumbered	Available
A 2810 400-07-3085	BOOES MENTAL HEALTH CONSORTILIM	3 030 00		3 039 00			3 039 00
CONC-10-024-0107 4		0,000,00	0.00	0,000.00	0.00	0.00	00.000.0
A 2810 490-07-3086	BOCES - GUIDANCE DIRECT	2,145.00	42.00	2,187.00	0.00	0.00	2,187.00
A 2810.490-07-3087	BOCES - SAT/ACT	5,145.00	77.00	5,222.00	0.00	0.00	5,222.00
A 2810.490-07-3090	BOCES - MENTAL HEALTH PARTNERSHIP	0.00	97,135.00	97,135.00	0.00	0.00	97,135.00
2810	GUIDANCE-REGULAR SCHOOL *	1,634,358.00	97,254.00	1,731,612.00	29,680.08	14,873.51	1,687,058.41
A 2815.160-01-0000	HEALTH SERVICES NURSE SALARIES - FL	46,002.00	00.00	46,002.00	1,303.56	0.00	44,698.44
A 2815.160-02-0000	HEALTH SERVICES NURSE SALARIES - MES	52,103.00	00.0	52,103.00	0.00	0.00	52,103.00
A 2815.160-04-0000	HEALTH SERVICES NURSE SALARIES - WES	120,769.00	0.00	120,769.00	2,400.68	00,00	118,368.32
A 2815.160-05-0000	HEALTH SERVICES NURSE SALARIES - WMS	102,882.00	0.00	102,882.00	00.0	0.00	102,882.00
<u>A 2815.160-06-0000</u>	HEALTH SERVICES NURSES SALARIES - WHS	98,660.00	0.00	98,660.00	8,691.47	0.00	89,968.53
A 2815.160-07-0000	NURSES CLERICAL DISTRICT WIDE	0.00	00.0	00.00	4,304.75	00.0	-4,304.75
A 2815.163-07-0054	HEALTH SERVICES SUBSTITUTE NURSES	2,000.00	0.00	2,000.00	130.00	0.00	1,870.00
A 2815.164-07-0053	HEALTH SERVICES OVERTIME	10,000.00	0.00	10,000.00	358.49	0.00	9,641.51
A 2815.400-07-0000	HEALTH SERVICES OTHER DISTRICTS	165,000.00	1,800.00	166,800.00	0.00	1,800.00	165,000.00
A 2815.401-07-0000	HEALTH SERVICES CONTRACTUAL	700.00	00.00	700.00	0.00	0.00	700.00
A 2815.402-07-0000	HEALTH SERVICES PHYSICIANS	39,500.00	0.00	39,500.00	0.00	39,500.00	0.00
<u>A 2815.410-07-0000</u>	HEALTH SERVICES CONFERENCES	1,500.00	0.00	1,500.00	0.00	0.00	1,500.00
A 2815.450-01-0000	HEALTH SERVICES SUPPLIES - FL	1,725.00	00.0	1,725.00	0.00	1,195.94	529.06
A 2815.450-02-0000	HEALTH SERVICES SUPPLIES - MES	1,500.00	0.00	1,500.00	0.00	982.56	517.44
A 2815.450-04-0000	HEALTH SERVICES SUPPLIES - WES	6,350.00	0.00	6,350.00	0.00	2,630.06	3,719.94
A 2815.450-05-0000	HEALTH SERVICES SUPPLIES - WMS	3,225.00	0.00	3,225.00	0.00	1,540.21	1,684.79
A 2815.450-06-0000	HEALTH SERVICES SUPPLIES - WHS	3,625.00	00.0	3,625.00	0.00	2,862,46	762.54
A 2815.490-07-3041	BOCES - HEALTH SERVICES	43,000.00	1,905.00	44,905.00	00.00	0.00	44,905.00
2815	HEALTH SERVICES-REGULAR SCHOOL *	698,541.00	3,705.00	702,246.00	17,188.95	50,511.23	634,545.82
A 2820.150-01-0000	PSYCH SVCS PSYCHOLOGIST SALARIES - FL	76,215.00	0.00	76,215.00	0.00	0.00	76,215.00
A 2820.150-02-0000	PSYCH SVCS PSYCHOLOGIST SALARIES - MES	82,914.00	0.00	82,914.00	0.00	0.00	82,914.00
A 2820.150-04-0000	PSYCH SVCS PSYCHOLOGIST SALARIES - WES	210,284.00	0.00	210,284.00	0.00	0.00	210,284.00
A 2820 150-05-0000	PSYCH SVCS PSYCHOLOGIST SALARIES - WMS	210,284.00	0.00	210,284.00	0.00	0.00	210,284.00
A 2820.150-06-0000	PSYCH SVCS PSYCHOLOGIST SALARIES -	215,276.00	0.00	215,276.00	0.00	00:0	215,276.00
09/11/2023 11:15 AM						ď	Page 17/31

ES
BOCES
assau
e at N
onsit
UFSD
AGH I
VANT



Account	Description	Budget	Adjustments	Adj. Budget	Expensed	Encumbered	Available
	SHM						
A 2820.150-07-0000	PSYCH SVCS PSYCHOLOGIST SALARIES - DW	135,316.00	0.00	135,316.00	4,140.90	0.00	131,175.10
A 2820.158-07-0000	P.P.S. CHAIRPERSON & ASST	0.00	00'0	0.00	16,873.58	0.00	-16,873.58
<u>A 2820.160-07-0000</u>	PPS OFFICE CLERICAL SALARIES	0.00	0.00	0.00	13,936.93	0.00	-13,936.93
A 2820.450-07-0000	PSYCH SVCS MATERIALS & SUPPLIES	2,500.00	0.00	2,500.00	0.00	0.00	2,500.00
2820	PSYCHOLOGICAL SRVC-REG SCHOOL *	932,789.00	0.00	932,789.00	34,951.41	0.00	897,837.59
<u>A 2825.150-07-0000</u>	SOCIAL WORK SVC SOCIAL WORKER SALARIES - DISTRICTWIDE	204,188.00	0.00	204,188.00	0.00	0.00	204,188.00
2825	SOCIAL WORK SRVC-REG SCHOOL *	204,188.00	0.00	204,188.00	0.00	0.00	204,188.00
A 2850.150-07-0000	CO-CURRICULAR SALARIES	254,000.00	0.00	254,000.00	0.00	0.00	254,000.00
A 2850.151-07-0000	CO-CURRICULAR SUPERVISIONS	35,000.00	0.00	35,000.00	10,009.75	0.00	24,990.25
A 2850.400-01-0007	CO-CURRICULAR CONTRACTUAL - MUSIC - FL	3,000.00	00'0	3,000.00	0.00	0.00	3,000.00
<u>A 2850.400-02-0007</u>	CO-CURRICULAR CONTRACTUAL - MUSIC - MES	3,000.00	0.00	3,000.00	0.00	0.00	3,000.00
A 2850.400-04-0000	CO-CURR MUSIC CONTRACTAUL - W.E.S.	1,200.00	0.00	1,200.00	0.00	665.00	535.00
A 2850.400-04-0007	CO-CURRICULAR CONTRACTUAL - MUSIC - WES	3,000.00	0.00	3,000.00	00.0	0.00	3,000.00
A 2850.400-05-0000	CO-CURRICULAR CONTRACTUAL - WMS	4,700.00	00.0	4,700.00	0.00	0.00	4,700.00
A 2850.400-05-0007	CO-CURRICULAR CONTRACTUAL - MUSIC - WMS	10,000.00	00.0	10,000.00	00.0	0.00	10,000.00
A 2850.400-05-0016	CO-CURRICULAR CONTRACTUAL - MATH - WMS	360.00	0.00	360.00	0.00	0.00	360.00
A 2850.400-05-0017	CO-CURRICULAR CONTRACTUAL - SCIENCE - WMS	1,640.00	0.00	1,640.00	0.00	0.00	1,640.00
A 2850.400-06-0000	CO-CURRICULAR CONTRACTUAL - WHS	3,985.00	0.00	3,985.00	395.52	300.92	3,288.56
A 2850.400-06-0007	CO-CURRICULAR CONTRACTUAL - MUSIC - WHS	15,000.00	0.00	15,000.00	0.00	0.00	15,000.00
A 2850.400-06-0016	CO-CURRICULAR CONTRACTUAL - MATH - WHS	1,200.00	0.00	1,200.00	0.00	0.00	1,200.00
A 2850.401-06-0000	CO-CURRICULAR CONTRACTUAL - DRAMA - WHS	15,000.00	0.00	15,000.00	0.00	0.00	15,000.00
A 2850.450-05-0017	CO-CURRICULAR SUPPLIES - SCIENCE - WMS	250.00	0.00	250.00	0.00	0.00	250.00
A 2850.450-06-0000	CO-CURRICULAR SUPPLIES - WHS	4,001.00	0.00	4,001.00	0.00	330.00	3,671.00
A 2850.450-06-0017	CO-CURRICULAR SUPPLIES - SCIENCE - WHS	1,000.00	00'0	1,000.00	0.00	0.00	1,000.00
09/11/2023 11:15 AM						Pa	Page 18/31

Appropriation St	Appropriation Status Detail Report By Function From 7/1/2023 T	o 7/31/2023					
Account	Description	Budget	Adjustments	Adj. Budget	Expensed	Encumbered	Available
2850 A 2055 150 06 0051	CO-CURRICULAR ACTIVITIES *	356,336.00 585.032.00	0.00	356,336.00 585.032.00	10,405.27	1,295.92	344,634.81 585 032 00
A 2855 151-06-0051	ATHLETICS GAME SUPERVISION SALARIES	83.297.00	00.0	83,297,00	113.75	0.00	83,183.25
A 2855 200-06-0051	ATHLETICS FURNITURE	0.00	37,475.00	37,475.00	7,995.00	29,480.00	0.00
A 2855.201-06-0051	ATHLETICS EQUIPMENT <\$5000	16,644.00	0.0	16,644.00	0.00	0.00	16,644.00
A 2855.400-06-0051	ATHLETICS CONTRACTUAL	119,884.00	21,241.76	141,125.76	1,971.00	36,578.76	102,576.00
A 2855.402-06-0051	ATHLETICS LIFEGUARD/ATHLETIC TRAINER	36,801.00	0.00	36,801.00	0.00	36,801.00	0.00
A 2855.450-06-0051	ATHLETICS MATERIALS & SUPPLIES	86,900.00	7,648.70	94,548.70	0.00	38,543.62	56,005.08
A 2855 490-06-3043	BOCES - INTERSCHOLASTIC FEES	24,805.00	0.00	24,805.00	0.00	00.0	24,805.00
A 2855.490-06-3062	BOCES - REFEREE FEES	110,926.00	-10,000.00	100,926.00	0.00	00.00	100,926.00
A 2855.490-06-3063	BOCES - PROFESSIONAL DEVELOPMENT	1,471.00	00'0	1,471.00	0.00	0.00	1,471.00
A 2855.490-06-3088	BOCES - HUDL	14,700.00	2,205.00	16,905.00	0.00	0.00	16,905.00
2855	INTERSCHOLASTIC ATHLETICS *	1,080,460.00	58,570.46	1,139,030.46	10,079.75	141,403.38	987,547.33
28	PUPIL SERVICES	4,970,800.00	159,529.46	5,130,329.46	107,856.66	208,084.04	4,814,388.76
7	INSTRUCTIONAL & PUPIL SERVICES ***	49,069,776.00	377,625.31	49,447,401.31	582,640.86	2,589,675.14	46,275,085.31
<u>A 5510.160-07-0000</u>	DISTRICT TRANSPORTATION NON- INSTRUCTIONAL SALARIES	90,424.00	0.00	90,424.00	2,635.00	0.00	87,789.00
A 5510.161-06-0051	DISTRICT TRANSPORTATION NON- INSTRUCTIONAL SALARIES - ATHLETIC TRIPS	2,000.00	0.00	2,000.00	0.00	0.00	2,000.00
A 5510.162-07-0000	DISTRICT TRANSPORTATION BUS MONITOR SALARIES	42,171.00	0.0	42,171.00	740.70	0.00	41,430.30
A 5510.164-07-0000	DISTRICT TRANSPORTATION OVERTIME	0.00	0.00	0.00	318.32	0.00	-318.32
A 5510.169-07-0054	DISTRICT TRANSPORTATION SUBSTITUTE BUS DRIVERS	0.0	0.0	00°0	641.05	0.00	-641.05
A 5510.400-07-0000	DISTRICT TRANSPORTATION CONTRACTUAL	19,800.00	1,337.28	21,137.28	656.89	13,280.39	7,200.00
A 5510.410-07-0000	Conference & Travel	2,000.00	0.00	2,000.00	0.00	00.0	2,000.00
A 5510.450-07-0000	DISTRICT TRANSPORTATION SUPPLIES	13,000.00	0.00	13,000.00	57.58	2,192.42	10,750.00
5510 A 5540.400-07-0000	DISTRICT TRANSPORTATION SERVICES * CONTRACT TRANSPORTATION CONTRACTUAL	169,395.00 3,653,995.00	1,337.28 0.00	170,732.28 3,653,995.00	5,049.54 4,250.00	15,472.81 3,635,000.00	150,209.93 14,745.00
A 5540.401-06-0051	CONTRACT TRANSPORTATION ATHLETIC TRIPS	325,490.00	0.0	325,490.00	0.00	325,490.00	0.00
A 5540.402-01-0007	CONTRACT TRANSPORTATION FIELD TRIPS - MUSIC - FL	4,000.00	0.00	4,000.00	00.0	0.00	4,000.00
09/11/2023 11:15 AM						đ.	Page 19/31

NVISION

WANTAGH UFSD onsite at Nassau BOCES

S
BOCE
ssau l
at Na:
nsite
SD o
IN HE
NTAO
WA

Account	Description	Budget	Adjustments	Adj. Budget	Expensed	Encumbered
A 5540.402-02-0007	CONTRACT TRANSPORTATION FIELD TRIPS - MUSIC - MES	3,500.00	00.0	3,500.00	0.00	0.00
A 5540.402-04-0007	CONTRACT TRANSPORTATION FIELD TRIPS - MUSIC - WES	10,000.00	00.0	10,000.00	0.00	0.00
A 5540.402-05-0016	CONTRACT TRANSPORTATION FIELD TRIPS - MATH - WMS	2,000.00	0.00	2,000.00	0.00	0.00
A 5540.402-06-0007	CONTRACT TRANSPORTATION FIELD TRIPS - MUSIC - WHS	45,000.00	0.00	45,000.00	0.00	0.0
A 5540.402-06-0011	CONTRACT TRANSPORTATION FIELD TRIPS - BUSINESS ED - WHS	3,000.00	0.00	3,000.00	0.00	0.00
A 5540.402-06-0016	CONTRACT TRANSPORTATION FIELD TRIPS - MATH - WHS	1,500.00	0.00	1,500.00	0.00	0.00
A 5540.402-06-0017	CONTRACT TRANSPORTATION FIELD TRIPS - SCIENCE - WHS	5,550.00	0.00	5,550.00	0.00	00.0
5540	CONTRACT TRANSPORTION *	4,054,035.00	0.00	4,054,035.00	4,250.00	3,960,490.00
A 5581.490-07-3044	BOCES - TRANSPORTATION	224,253.00	-10,000.00	214,253.00	0.00	0.00
A 5581 490-07-3092	BOCES - BUS INSPECTIONS	0.00	5,000.00	5,000.00	0,00	0.00
5581	TRANSPORTATION FROM BOCES *	224,253.00	-5,000.00	219,253.00	0.00	0.00
55	TRANSPORTATION	4,447,683.00	-3,662.72	4,444,020.28	9,299.54	3,975,962.81
5	TRANSPORTATION ***	4,447,683.00	-3,662.72	4,444,020.28	9,299.54	3,975,962.81
A 9010-800-07-0000	NYS EMPLOYEES RETIREMENT SYSTEM	1,151,661.00	0.00	1,151,661.00	0.00	0,00
9010 A 9020.800-07-0000	STATE RETIREMENT * * * * * * * * * * * * * * * * * * *	1,151,661.00 3,752,465.00	0.00 0.00	1,151,661.00 3,752,465.00	0.00 0.00	0.00 0.00
9020 A 9030 800-07-0000	TEACHERS' RETIREMENT SOCIAL SECURITY	3,752,465.00 3,215,032.00	0.00 0.00	3,752,465.00 3,215,032.00	0.00 65,308.74	0.00 0.00
9030	SOCIAL SECURITY	3,215,032.00	00.0	3,215,032.00	65,308.74	0.00

5,550.00

1,500.00

214,253.00

5,000.00 219,253.00

89,295.00

458,757.93 458,757.93 1,151,661.00 1,151,661.00 3,752,465.00 3,752,465.00 3,149,723.26 3,149,723.26 15,304.54

NUISINN

Available 3,500.00 2,000.00

45,000.00

3,000.00

10,000.00

343,567.00 Page

0.00

0.00

343,567.00

0.00

HEALTH INSURANCE DECLINATION

09/11/2023 11:15 AM

HEALTH INSURANCE DISABILITY INSURANCE

> A 9060.800-07-0000 A 9060.801-07-0000

9055

21,231.63

21,231.63

9,846,050.97

1,593,640.25

22,479.63 11,439,691.22

979.63

166.22

979.63

21,500.00 21,500.00 11,439,525.00 343,567.00 20/31

800.00 800.00 0.00 0.00 500.00 500.00 0.00

9,302.37

703.25 703.25 0.00 0.00 748.00 748.00

10,805.62 10,805.62 18,581.75 18,581.75 22,479.63

5.62

5.62

18,581.75 18,581.75

0.00 0.00

UNEMPLOYMENT INSURANCE

A 9050.800-07-0000

9045

UNEMPLOYMENT INSURANCE

DISABILITY INSURANCE

A 9055.800-07-0000

9050

244,834.85

18,581.75 18,581.75

9,302.37

15,304.54

25,000.00 25,000.00

244,834.85

285,139.39 285,139.39

10,139.39 10,139.39

275,000.00 275,000.00 10,800.00 10,800.00

WORKERS' COMPENSATION

A 9040.800-07-0000

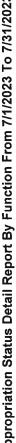
WORKERS' COMPENSATION

LIFE INSURANCE

A 9045 800-07-0000

9040

LIFE INSURANCE



MEDICARE REIMBURSEMENT 1,00,0000 0.00 1,500,0000 0.00 DENTAL 72,570,00 144,46 7,74,49 1,565,000 0.00 DENTAL 72,570,00 144,46 7,550,00 0.00 455,0000 0.00 UNION REINCAL & DENTAL MEDICAL & DENTAL 72,550,000 0.00 20,000 0.00 UNION REINCAL & DENTAL 455,000,00 0.00 20,524,62 9,844,60 UNION REINCLE DENETIS 21,000,00 0.00 20,000 0.00 UNION REINCLEXENSES 2,460,000 0.00 20,600 0.00 UNISED SICK LEWE 2,460,000 0.00 2,740,000 0.00 UNISED SICK LEWE 1,440,000 0.00 1,14,000 0.00 UNISED SICK LEWE 1,440,000 0.00 1,14,000 0.00 INTERES ION TAX 1,440,000 0.00 1,14,000 0.00 INTERES ION TAX 1,440,000 0.00 1,14,000 0.00 DES SERVICE ION TAX 1,450,000 0.00 1,14,000 0.00 <th>Account</th> <th>Description</th> <th>Budget</th> <th>Adjustments</th> <th>Adj. Budget</th> <th>Expensed</th> <th>Encumbered</th> <th>Available</th>	Account	Description	Budget	Adjustments	Adj. Budget	Expensed	Encumbered	Available
DENTAL Z.57000 1446 Z.7146 1.588.24 18.66 UNON WELFARE BENETIS - 7.557000 311.18 1.2955,373.18 1.558.234.49 9.864.40 UNON WELFARE BENETIS - - 25,0000 0.00 455,0000 0.00 UNON WELFARE BENETIS - - 25,0000 0.00 21,0000 0.00 UNON WELFARE BENETIS - - 21,0000 0.00 21,0000 0.00 UNUSED SICK LEAVE - 21,00000 0.00 21,40000 0.00 27,725.65 9.984.70 UNUSED SICK LEAVE - 21,800,500 0.00 21,40000 0.00 27,725.65 9.983.72 UNUSED SICK LEAVE - 21,800,500 0.00 11,40000 0.00 <	A 9060.802-07-0000	MEDICARE REIMBURSEMENT	1,100,000.00	0.00	1,100,000.00	0.00	00.0	1,100,000.00
HOSPITAL MEDICAL & DENTAL INS UNIONE IMPLORE ERMETTS 12,955,672.00 311.18 12,955,673.11 1,585,228.49 9,864,00 UNIONE IMPLORE ERMETTS 455,00000 0.00 455,00000 0.00 21,00000 0.00 UNIVEED LEAVE 2,465,0000 0.00 21,00000 0.00 23,228.49 9,864,00 UNUSED LEAVE 2,540,000 0.00 21,00000 0.00 23,232.00 0.00 UNUSED LEAVE 2,340,000 0.00 21,600,00 0.00 23,722.82 9,938,72 UNUSED LEAVE 2,340,000 0.00 11,400,00 0.00 23,725.95 9,938,72 UNUSED SCHOLCONSTRUCTION 1,140,000 0.00 11,400,00 0.00 0.00 UNUSED SCHOLCONSTRUCTION 1,140,000 0.00 1,140,000 0.00 0.00 UNUSED SCHOLCONSTRUCTION 1,140,000 0.00 1,140,000 0.00 0.00 UNUSED SCHOLCONSTRUCTION 1,140,000 0.00 1,140,000 0.00 0.00 0.00 0.00 0.00 0.00 <t< td=""><td>A 9060.803-07-0000</td><td>DENTAL</td><td>72,570.00</td><td>144.96</td><td>72,714.96</td><td>1,588.24</td><td>18,556.72</td><td>52,570.00</td></t<>	A 9060.803-07-0000	DENTAL	72,570.00	144.96	72,714.96	1,588.24	18,556.72	52,570.00
UNION WELFARE BENETIS - 455,000 00 455,000 00 00 000 <td>9060 A 9070.800-07-0000</td> <td></td> <td>12,955,662.00 455,000.00</td> <td>311.18 0.00</td> <td>12,955,973.18 455,000.00</td> <td>1,595,228.49 0.00</td> <td>9,864,607.69 0.00</td> <td>1,496,137.00 455,000.00</td>	9060 A 9070.800-07-0000		12,955,662.00 455,000.00	311.18 0.00	12,955,973.18 455,000.00	1,595,228.49 0.00	9,864,607.69 0.00	1,496,137.00 455,000.00
UNUSED EXVE 0.00 0.00 0.00 0.043455 0.043455 UNUSED EXVE 2.400.00 0.00 2.400.00 2.3256.0 2.326.00 UNUSED SICK LEAVE 2.340.000 0.00 2.400.00 2.326.00 2.3255.5 9.938.75 ENELOYEE EBKIFTS 2.340.000 0.00 1.140.000 0.00 2.755.55 9.938.77 BONDS-SCHOCL CONSTRUCTION 1.140.000 0.00 1.140.000 0.00 2.755.55 9.938.77 BONDS-SCHOCL CONSTRUCTION 1.140.000 0.00 1.140.000 0.00 2.755.55 9.938.77 BONDS-SCHOCL CONSTRUCTION 1.140.000 0.00 1.151.400.00 0	9070 ∆ 9080 800-07-0000	XMENTS	455,000.00 21 000 00	0.00 0.00	455,000.00 21 000 00	0.00 0.00	0.0	455,000.00 21,000.00
SECTION 4038 RELATED EXPENSES 2,400.00 2,400.00 2,328.00 UNUSED SICK LEAVE • 2,3400.00 2,400.00 2,328.00 UNUSED SICK LEAVE • 2,3400.00 0.00 2,3400.00 2,375.55 9,338.75 EMPLOYEE BENETIS • 2,386,520.00 30,011.57 2,180,557.55 9,338.75 BONOS SCHOOL CONSTRUCTION 1,140,000 0.00 1,140,000 0.00 1,140,000 0.00 INTEREST ON TANS • 1,451,400.00 0.00 1,140,000 0.00 0.00 DEBT SERVICE - BONDS • 1,451,400.00 0.00 1,45,000.00 0.00 RENERSY PERF CONTRACT - INTEREST 1,451,400.00 0.00 1,45,000.00 0.00 DEBT SERVICE - BONDS • 1,451,400.00 0.00 0.00 0.00 RENERSY PERF CONTRACT - INTEREST 1,451,400.00 0.00 1,455,000 0.00 0.00 DEBT SERVICE - BONDS • 1,451,400.00 0.00 1,455,000 0.00 RENERSY PERF CONTRACT - INTEREST	A 9089.801-07-0000		00.0	00.0	0.00	20,424.62	0.00	-20,424.62
UNUSED SICK LEAVE	A 9089.802-07-0000	SECTION 403B RELATED EXPENSES	2,400.00	0.00	2,400.00	2,328.00	0.00	72.00
Implements Impleme	9089		23,400.00	00.0	23,400.00	22,752.62	0.00	647.38
DeMDS-SCHOLLONDERUCION 1,40,000 0.00 1,14,0000 0.00 1,14,0000 0.00 DEBT SERVICE - BONDS 1 1,40000 0.00 1,14,0000 0.00	90		21,860,520.00	30,017.57	21,890,537.57 1 110,000,00	1,929,575.95	9,938,723.44	10,022,238.18
DEBT SERVICE - BONDS INTEREST ON TANS 1,151,400.00 0.00 1,151,400.00 0.00 INTEREST ON TANS 145,000.00 0.00 145,000.00 0.00 0.00 0.00 DEBT SERVICE - TAX ANTICIP NOT ENERGY PERF CONTRACT - PRINC 533,724,00 0.00 145,000.00 125,494,00 0.00	A 9711.700-07-0000	BONDS-SCHOOL CONSTRUCTION INTEREST - SCHOOL CONSTRUCTION BONDS	11,400.00	0.00	11,400.00	00.0	0.00	11,400.00
DEBT SERVICE-TAX ANTICIP NOT · 145,000.00 0.00 639,724,00 0.00 639,724,00 0.00 639,724,00 0.00 639,724,00 0.00 639,724,00 0.00 639,724,00 0.00 639,724,00 0.00 639,724,00 0.00 639,724,00 0.00 639,724,00 0.00 639,724,00 0.00 639,724,00 0.00 0.00 639,724,00 0.00 0.00 639,724,00 0.00 0.00 639,724,00 0.00	9711 A 9760.700-07-0000		1,151,400.00 145,000.00	0.0 0	1,151,400.00 145,000.00	0.00	0.00	1,151,400.00 145,000.00
ENERGY PERF CONTRACT - PRINC 633,724,00 0.00 633,724,00 0.00 ENERGY PERF CONTRACT - INTEREST 125,494,00 0.00 765,218,00 0.00 0.00 DEBT SERVICE EPC * 765,218,00 0.00 765,218,00 0.00 0.00 DEBT SERVICE * 765,218,00 0.00 765,218,00 0.00 0.00 DEBT SERVICE * 2,061,618,00 0.00 765,218,00 0.00 0.00 DEBT SERVICE * 2,061,618,00 0.00 765,718,00 0.00 0.00 TRANSFER TO SCHOOL LUNCH 175,000:00 0.00 765,000:00 0.00 765,000:00 0.00 TRANSFER TO SPECIAL AID * 339,300:00 0.00 1,195,000:00 0.00 0.00 0.00 TRANSFER TO SPECIAL AID * 339,300:00 0.00 1,195,000:00 0.00 0.00 TRANSFER TO SPECIAL AID * 1,220,000:00 0.00 1,195,000:00 0.00 0.00 TRANSFER TO SPECIAL AID *	9760	DEBT SERVICE-TAX ANTICIP NOT *	145,000.00	0.00	145,000.00	0.00	0.00	145,000.00
ENERGY PERF CONTRACT - INTEREST 125,494.00 0.00 125,494.00 0.00 DEBT SERVICE-EPC • 765,218.00 0.00 765,218.00 0.00 DEBT SERVICE • 2,061,618.00 0.00 765,218.00 0.00 DEBT SERVICE • 2,061,618.00 0.00 755,218.00 0.00 TRANSFER TO SCHOOL LUNCH • 1,75,00000 0.00 1,75,00000 0.00 TRANSFER TO SPECIAL AID • 339,300.00 0.00 164,300.00 0.00 TRANSFER TO SPECIAL AID • 339,300.00 0.00 1,64,300.00 0.00 TRANSFER TO SPECIAL AID • 1,195,000.00 0.00 1,64,300.00 0.00 TRANSFER TO SPECIAL AID • 1,195,000.00 0.00 0.00 0.00 TRANSFER TO SPECIAL AID • 1,195,000.00 0.00 0.00 0.00 TRANSFER TO SPECIAL AID • 1,195,000.00 0.00 0.00 0.00 0.00 TRANSFER TO SPECIAL AID • 1,195,000.00 0.00 0.00 0.00 0.00 0.00 0.00	A 9789.610-07-0000	ENERGY PERF CONTRACT - PRINC	639,724.00	00.00	639,724.00	0.00	0.00	639,724.00
DEBT SERVICE-EPC · 763,218.00 0.00 765,218.00 0.00 DEBT SERVICE · 2,061,618.00 0.00 766,518.00 0.00 DEBT SERVICE · 2,061,618.00 0.00 765,218.00 0.00 TRANSFER TO SCHOOL LUNCH · 75,000.00 0.00 175,000.00 0.00 TRANSFER TO SPECIAL AID · 164,300.00 0.00 164,300.00 0.00 TRANSFER TO SPECIAL AID · 339,300.00 0.00 164,300.00 0.00 TRANSFER TO SPECIAL AID · 1495,000.00 0.00 164,300.00 0.00 TRANSFER TO SPECIAL AID · 1495,000.00 0.00 0.00 0.00 TRANSFER TO CAPITAL FUND · 25,000.00 0.00 0.00 0.00 TRANSFER TO CAPITAL FUND · 1,250,000.00 0.00 0.00 0.00 TRANSFER TO CAPITAL FUND · 1,220,000.00 0.00 0.00 0.00 TRANSFER TO CAPITAL · 1,220,000.00 0.00	A 9789.710-07-0000	ENERGY PERF CONTRACT - INTEREST	125,494.00	0.00	125,494.00	0.00	0.00	125,494.00
DEBT SERVICE ** 2,061,618.00 0.00 2,061,618.00 0.00 TRANSFER TO SCHOOL LUNCH 175,000.00 0.00 175,000.00 0.00 0.00 TRANSFER TO SCHOOL LUNCH 164,300.00 0.00 175,000.00 0.00 0.00 TRANSFER TO SPECIAL AID 1 1,430.000 0.00 1,75,000.00 0.00 TRANSFER TO SPECIAL AID 1 1,195,000.00 0.00 0.00 0.00 TRANSFER TO SPECIAL AID 1 1,195,000.00 0.00 0.00 0.00 TRANSFER TO SPECIAL AID 1 1,195,000.00 0.00 0.00 0.00 TRANSFER TO SPECIAL AID 1,195,000.00 0.00 0.00 0.00 0.00 TRANSFER TO SPECIAL AID 1,195,000.00 0.00 0.00 0.00 0.00 TRANSFER TO SPECIAL AID 1,195,000.00 0.00 0.00 0.00 0.00 TRANSFER TO SPECIAL AID 1,125,000.00 0.00 1,220,000.00 0.00 0.00 INTEA-FUND TRANSFERS 1,229,000	9789	DEBT SERVICE-EPC *	765,218.00	00.0	765,218.00	0.00	0.00	765,218.00
TRANSFER TO SCHOOL LUNCH 175,000.00 0.00 175,000.00 0.00 TRANSFER TO SPECIAL AID FUND 164,300.00 0.00 164,300.00 0.00 TRANSFER TO SPECIAL AID * 339,300.00 0.00 164,300.00 0.00 TRANSFER TO SPECIAL AID * 339,300.00 0.00 1,195,000.00 0.00 TRANSFER TO SPECIAL AID * 1,195,000.00 0.00 1,195,000.00 0.00 TRANSFER TO CAPITAL FUND 1,195,000.00 0.00 1,195,000.00 0.00 0.00 TRANSFER TO CAPITAL * 1,220,000.00 0.00 1,195,000.00 0.00 TRANSFER TO CAPITAL * 1,220,000.00 0.00 1,929,575.95 9,338,72 TRANSFER TO CAPITAL * 1,559,300.00 0.00 0.00 0.00 INTER-FUND TRANSFERS ** 1,559,300.00 0.00 0.00 INTER-FUND TRANSFERS ** 1,559,300.00 0.00 0.00 INTER-FUND TRANSFERS ** 2,5481,438.00 3,017.57 1,929,575.95 9,338,72 Fund ATOLIAS S0,000.00 0.00 <	97		2,061,618.00	00.0	2,061,618.00	0.00	0.00	2,061,618.00
TRANSFER TO SPECIAL AID FUND 164,300.00 0.00 164,300.00 0.00 TRANSFER TO SPECIAL AID TRANSFER TO CAPITAL FUND 1,195,000.00 0.00 339,300.00 0.00 TRANSFER TO CAPITAL FUND 1,195,000.00 0.00 1,195,000.00 0.00 0.00 TRANSFER TO CAPITAL FUND 25,000.00 0.00 1,195,000.00 0.00 0.00 TRANSFER TO CAPITAL FUND 1,195,000.00 0.00 1,195,000.00 0.00 0.00 TRANSFER TO CAPITAL + 1,220,000.00 0.00 1,220,000.00 0.00 0.00 TRANSFER TO CAPITAL + 1,220,000.00 0.00 1,220,000.00 0.00 0.00 INTER-FUND TRANSFERS ** 1,559,300.00 0.00 1,599,300.00 0.00 INTER-FUND TRANSFERS ** 1,559,300.00 0.00 0.00 0.00 INTER-FUND TRANSFERS ** 1,559,300.00 0.00 0.00 0.00 INTER-FUND TRANSFERS ** 2,5481,438.00 30,017.57 2,5511,456.57 1,929,575.95 9,338,72 Fund Anotais ** 2,5481,438.00 57,183.00 <td>A 9901.930-00-0000</td> <td>TRANSFER TO SCHOOL LUNCH</td> <td>175,000.00</td> <td>00.0</td> <td>175,000.00</td> <td>00.00</td> <td>00.00</td> <td>175,000.00</td>	A 9901.930-00-0000	TRANSFER TO SCHOOL LUNCH	175,000.00	00.0	175,000.00	00.00	00.00	175,000.00
TRANSFER TO SPECIAL AID * 339,300.00 0.00 339,300.00 0.00 TRANSFER TO CAPITAL FUND 1,195,000.00 0.00 1,195,000.00 0.00 0.00 TRANSFER TO CAPITAL FUND 25,000.00 0.00 25,000.00 0.00 0.00 TRANSFER TO REPAIR RESERVE * 1,220,000.00 0.00 1,195,000.00 0.00 TRANSFER TO CAPITAL * 1,220,000.00 0.00 1,220,000.00 0.00 INTER-FUND TRANSFER TO CAPITAL * 1,220,000.00 0.00 1,220,000.00 0.00 INTER-FUND TRANSFER TO CAPITAL * 1,220,000.00 0.00 1,220,000.00 0.00 INTER-FUND TRANSFER TO CAPITAL * 1,220,000.00 0.00 1,220,000.00 0.00 INTER-FUND TRANSFERS ** 25,481,438.00 30,017.57 25,511,455.57 1,929,575.95 9,938,72 Inter FUND TRANSFERS ** 25,481,438.00 30,017.57 25,511,455.57 1,929,575.95 9,338,72 Inter CONCH MONITORS ** 210,000.00 0.00 210,000.00 26,000 26,000.00 0.00 U	A 9901.950-00-0000	TRANSFER TO SPECIAL AID FUND	164,300.00	0.00	164,300.00	0.00	0.00	164,300.00
TRANSFER TO CAPITAL FUND 1,195,000.00 0.00 1,195,000.00 0.00 TRANSFER TO REPAIR RESERVE 25,000.00 0.00 25,000.00 0.00 TRANSFER TO REPAIR RESERVE * 1,220,000.00 0.00 1,920,000.00 0.00 TRANSFER TO CAPITAL * 1,220,000.00 0.00 1,220,000.00 0.00 0.00 TRANSFER TO CAPITAL * 1,220,000.00 0.00 1,220,000.00 0.00 0.00 INTER-FUND TRANSFERS ** 1,559,300.00 0.00 1,559,300.00 0.00 0.00 BENEFITS, DEBT SERVICE & TRANSFERS ** 1,559,300.00 0.00 1,559,300.00 0.00 BENEFITS, DEBT SERVICE & TRANSFERS ** 25,481,438.00 30,017.57 25,511,455.57 1,929,575.95 9,338,72 BENEFITS, DEBT SERVICE & TRANSFERS ** 25,481,438.00 30,017.57 25,511,455.57 1,929,575.95 9,338,72 Lunch MONITORS 210,000.00 0.00 21,000.00 0.00 26,000.00 26,43.68 LUNCH MONITORS 20,000.00 0.00 210,000.00 0.00 26,000.00 26,43.68 </td <td>9901</td> <td>TRANSFER TO SPECIAL AID *</td> <td>339,300.00</td> <td>0.00</td> <td>339,300.00</td> <td>0.00</td> <td>0.00</td> <td>339,300.00</td>	9901	TRANSFER TO SPECIAL AID *	339,300.00	0.00	339,300.00	0.00	0.00	339,300.00
TRANSFER TO REPAIR RESERVE 25,000.00 0.00 25,000.00 0.00 TRANSFER TO CAPITAL * 1,220,000.00 0.00 1,220,000.00 0.00 INTER-FUND TRANSFERS ** 1,559,300.00 0.00 1,559,300.00 0.00 INTER-FUND TRANSFERS ** 1,559,300.00 0.00 1,559,300.00 0.00 BENEFITS, DEBT SERVICE & TRANSFERS ** 25,481,438.00 30,017.57 25,511,455.57 1,929,575.95 9,938,72 BENEFITS, DEBT SERVICE & TRANSFERS ** 25,481,438.00 30,017.57 25,511,455.57 1,929,575.95 9,938,72 LUNCH MONITORS ** 25,481,438.00 572,183.00 90,069,729.00 3,634,725.31 18,861,57 LUNCH MONITORS 210,000.00 0.00 572,183.00 0.00 26,000.00 0.00 REAMARK CONTRACTUAL 50,000.00 0.00 210,000.00 0.00 0.00 0.00 ARAMARK CONTRACTUAL 56,000.00 0.00 0.00 0.00 0.00 0.00 ATHER CONTRACTUAL 56,000.00 0.00 0.00 0.00 0.00 0.00 0.0	A 9950.900-00-0000	TRANSFER TO CAPITAL FUND	1,195,000.00	0.00	1,195,000.00	0.00	0.00	1,195,000.00
TRANSFER TO CAPITAL * 1,220,000.00 0.00 1,220,000.00 0.00 INTER-FUND TRANSFERS ** 1,559,300.00 0.00 1,559,300.00 0.00 BENEFITS, DEBT SERVICE & TRANSFERS ** 1,559,300.00 0.00 1,559,300.00 0.00 BENEFITS, DEBT SERVICE & TRANSFERS ** 25,481,438.00 30,017.57 25,511,455.57 1,929,575.95 9,938,72 Fund Atotals: 89,497,546.00 572,183.00 90,069,729.00 3,634,725.31 18,861,57 LUNCH MONITORS 210,000.00 0.00 572,183.00 90,069,729.00 3,634,725.31 18,861,57 RUNCH MONITORS 210,000.00 0.00 572,183.00 90,069,729.00 3,634,725.31 18,861,57 RUNCH MONITORS 210,000.00 0.00 0.00 20,000.00 0.00 2,643.68 ARAMARK CONTRACTUAL 50,000.00 0.00 0.00 0.00 0.00 0.00 ATHER CONTRACTUAL 950,000.00 0.00 0.00 0.00 0.00 0.00	A 9950.901-00-0000	TRANSFER TO REPAIR RESERVE	25,000.00	0.00	25,000.00	0.00	0.00	25,000.00
INTER-FUND TRANSFERS ** 1,559,300.00 0.00 1,559,300.00 0.00 BENEFITS, DEBT SERVICE & TRANSFERS *** 25,481,438.00 30,017.57 25,511,455.57 1,929,575.95 9,938,72 Fund ATotals: 89,497,546.00 572,183.00 90,069,729.00 3,634,725.31 18,861,57 LUNCH MONITORS 210,000.00 572,183.00 90,069,729.00 3,634,725.31 18,861,57 LUNCH MONITORS 210,000.00 0.00 572,183.00 90,069,729.00 3,634,725.31 18,861,57 ARAMARK CONTRACTUAL 89,497,546.00 670,000.00 0.00 210,000.00 0.00 ARAMARK CONTRACTUAL 50,000.00 0.00 950,000.00 0.00 0.00 ATHER CONTRACTUAL 950,000.00 0.00 950,000.00 0.00 0.00	9950		1,220,000.00	0.00	1,220,000.00	0.00	0.00	1,220,000.00
BENEFITS, DEBT SERVICE & TRANSFERS *** 25,481,438.00 30,017.57 25,511,455.57 1,929,575.95 9,938,72 Fund ATotals: 89,497,546.00 572,183.00 90,069,729.00 3,634,725.31 18,861,57 LUNCH MONITORS 210,000.00 672,183.00 0.00 210,000.00 2,643.68 RAMARK CONTRACTUAL 50,000.00 0.00 20,000.00 0.00 0.00 OTHER CONTRACTUAL 15,000.00 0.00 15,000.00 0.00 0.00	66		1,559,300.00	0.00	1,559,300.00	0.00	0.00	1,559,300.00
Fund ATotals: 89,497,546.00 572,183.00 90,069,729.00 3,634,725.31 18,861,57 LUNCH MONITORS 210,000.00 0.00 210,000.00 2,643.68 EQUIPMENT 50,000.00 0.00 210,000.00 2,643.68 ARAMARK CONTRACTUAL 950,000.00 0.00 950,000.00 0.00 OTHER CONTRACTUAL 15,000.00 0.00 15,000.00 0.00	6		25,481,438.00	30,017.57	25,511,455.57	1,929,575.95	9,938,723.44	13,643,156.18
LUNCH MONITORS 210,000.00 0.00 210,000.00 2,643.68 EQUIPMENT 50,000.00 0.00 50,000.00 0.00 ARAMARK CONTRACTUAL 950,000.00 0.00 950,000.00 0.00 OTHER CONTRACTUAL 15,000.00 0.00 15,000.00 0.00		Fund ATotals:	89,497,546.00	572,183.00	90,069,729.00	3,634,725.31	18,861,574.51	67,573,429.18
EQUIPMENT 50,000.00 0.00 50,000.00 0.00 ARAMARK CONTRACTUAL 950,000.00 0.00 950,000.00 0.00 OTHER CONTRACTUAL 15,000.00 0.00 15,000.00 0.00	C 2860.160-00-0000	LUNCH MONITORS	210,000.00	0.00	210,000.00	2,643.68	0.00	207,356.32
ARAMARK CONTRACTUAL 950,000.00 0.00 950,000.00 0.00 OTHER CONTRACTUAL 15,000.00 0.00 0.00 0.00	C 2860 200-00-0000	EQUIPMENT	50,000.00	00.00	50,000.00	0.00	0.00	50,000.00
OTHER CONTRACTUAL 15,000,00 0.00 15,000,00 0.00	C 2860.400-00-000	ARAMARK CONTRACTUAL	950,000.00	0.00	950,000.00	0.00	0.00	950,000.00
	C 2860.401-00-0000	OTHER CONTRACTUAL	15,000.00	00.00	15,000.00	00.0	0.0	15,000.00

CES
BOO
Vassau
atl
onsite
UFSD
TAGH
WAN



Account	Description	Budget	Adjustments	Adj. Budget	Expensed	Encumbered	Available
C 2860 410-00-0000	FOOD COSTS	65,000.00	0.00	65,000.00	0.00	0.0	65,000.00
C 2860.450-00-0000	SUPPLIES	5,000.00	0.00	5,000.00	0.00	0.00	5,000.00
2860	* SCHOOL LUNCH	1,295,000.00	0.00	1,295,000.00	2,643.68	0.00	1,292,356.32
28	SCHOOL LUNCH	1,295,000.00	0.00	1,295,000.00	2,643.68	0.00	1,292,356.32
7	*	*** 1,295,000.00	0.00	1,295,000.00	2,643.68	0.00	1,292,356.32
	Fund CTotals:	1,295,000.00	0.00	1,295,000.00	2,643.68	0.00	1,292,356.32
F 2070.150-24-0425	TRACT (23/24) INST SALARIES	41,600.00	0.00	41,600.00	0.00	00.0	41,600.00
F 2070.400-23-0425	TRACT (22/23) CONTRATUAL	0.00	00.00	0.00	0.00	0.00	0.00
F 2070.400-24-0425	TRACT (23/24) CONTRATUAL	16,200.00	0.00	16,200.00	0.00	0.00	16,200.00
F 2070.450-24-0425	TRACT (23/24) SUPPLIES	1,178.00	0.00	1,178.00	0.00	0.00	1,178.00
F 2070.460-24-0425	TRACT (23/24) TRAVEL	1,100.00	0.00	1,100.00	0.00	0.00	1,100.00
F 2070.800-24-0425	TRACT (23/24) BENEFITS	6,860.00	0.00	6,860.00	0.00	0.00	6,860.00
2070	INSERVICE TRAINING-INSTRUCTION	66,938.00	0.00	66,938.00	0.00	0.00	66,938.00
20	**	66,938.00	00.0	66,938.00	0.00	0.00	66,938.00
F 2110.150-07-0000	SUMMER INSTRUCTIONAL PROGRAMS	0.00	0.00	0.00	11,786.66	0.00	-11,786.66
F 2110.150-24-0021	TITLE 1A (23/24) INSTUCTIONAL SALARY	61,662.00	0.00	61,662.00	0.00	0.00	61,662.00
F 2110.150-24-0147	TITLE 2A (23/24) INSTUCTIONAL SALARY	34,065.00	0.00	34,065.00	0.00	0.00	34,065.00
F 2110.450-07-LOTI	ARP FUNDS-SUPPLIES & MATERIALS-LOST INSTRUCTIONAL TIME	ST 1,085.62	0.00	1,085.62	0.00	00.00	1,085.62
2110	INSTRUCTION - GENERAL EDUCATION *	96,812.62	0.00	96,812.62	11,786.66	0.00	85,025.96
21	**	96,812.62	0.00	96,812.62	11,786.66	0.00	85,025.96
F 2250.400-23-619A	SEC 619-ARP (22/23) CONTRACTUAL	8,500.00	0.00	8,500.00	0.00	0.00	8,500.00
F 2250.450-23-0032	SEC 611 (22/23) SUPPLIES	9,368.02	2,632.00	12,000.02	0.00	2,632.00	9,368.02
F 2250.450-23-611A	SEC 611-ARP (22/23) SUPPLIES	46,848.18	406.62	47,254.80	0.00	406.62	46,848.18
2250	INSTRUCTION - SPECIAL EDUCATION *	64,716.20	3,038.62	67,754.82	0.00	3,038.62	64,716.20
F 2253.150-07-9010	PARISS CLASSROOM TEACHERS-HALF DAY PROG	JAY 32,000.00	0.00	32,000.00	13,988.00	0.00	18,012.00
F 2253.152-07-9010	PARISS SPEECH TEACHERS-HALF DAY PROG	10,000.00	0.0	10,000.00	1,839.45	0.00	8,160.55
F 2253.157-07-2022	PARISS (21/22) PRINCIPAL	0.00	0.00	0.00	7,000.00	0.00	-7,000.00
F 2253.157-07-9010	PARISS PRINCIPAL-HALF DAY PROG	9,000.00	0.00	9,000.00	0.00	0.00	9,000.00
F 2253.160-07-9010	PARISS NURSE-HALF DAY PROG	3,000.00	0.00	3,000.00	1,517,00	0.00	1,483.00
F 2253.162-07-9010	PARISS CLASSROOM AIDES-HALF DAY PROG	20,000.00	0.00	20,000.00	6,867.10	0.00	13,132.90
09/11/2023 11:15 AM						å	Page 22/31

BOCES
assau B
ite at N
FSD ons
LAGH UI
MAN

Z	Available
	Ave
	Encumbered
	nsed

Account	Description	Budaet	Adiustments	Adi. Budget	Expensed	Encumbered	Available
F 2253.163-07-2021	PARISS (20/21) PARISS 1:1 AIDES	0.00	0.00	0.00	-51.00	00.00	51.00
F 2253.163-07-9010	PARISS PARISS 1:1 AIDES-HALF DAY PROG	20,000.00	0.00	20,000.00	0.00	0.00	20,000.00
F 2253.164-07-9010	PARISS OCCUPATIONAL THERAPISTS-HALF DAY PROG	4,000.00	00.0	4,000,00	1,635,80	0.00	2,364.20
<u>F</u> 2253.166-07-9010	PARISS PHYS. THERAPISTS-HALF DAY PROG	5,000.00	00.0	5,000.00	0.00	0.00	5,000.00
F 2253.450-07-9010	PARISS SUPPLIES-HALF DAY PROG	1,000.00	0.00	1,000.00	68.55	106.45	825.00
F 2253.471-07-0000	SUMMER PUBLIC SCHOOL TUITION	60,000.00	0.00	60,000.00	0.00	12,890.00	47,110.00
F 2253 471-08-0000	SUMMER PUBLIC SCHOOL TUITION	0.00	0.00	0.00	0.00	0.00	0.00
F 2253.472-07-0000	SUMMER PRIVATE SCHOOL TUITION	105,000.00	1,700.00	106,700.00	0.00	105,703.16	996.84
F 2253.472-08-0000	SUMMER PRIVATE SCHOOL TUITION	0.00	0.00	0.00	0.00	0.00	0.00
F 2253.490-07-0000	SUMMER BOCES TUITION	55,000.00	0.00	55,000.00	0.00	0.00	55,000.00
2253	DISTRICT SUMMER SPECIAL ED * PROGRAMS	324,000.00	1,700.00	325,700.00	32,864.90	118,699.61	174,135.49
F 2254.474-07-4201	SECTION 4201 10-MONTH TUITION	127,638.00	0.00	127,638.00	0.00	73,956.60	53,681.40
2254	SECTION 4201 *	127,638.00	0.00	127,638.00	0.00	73,956.60	53,681.40
22	**	516,354.20	4,738.62	521,092.82	32,864.90	195,694.83	292,533.09
2 F 5511.160-07-0000	INSTRUCTIONAL & PUPIL SERVICES *** SUMMER BUS AIDES	680,104.82 3,000.00	4,738.62 0.00	684,843.44 3,000.00	44,651.56 421.50	195,694.83 0.00	444,497.05 2,578.50
5511 F 5541.400-07-0000	* SUMMER CONTRACT TRANSPORTATION	3,000.00 110,000.00	0.00 0.00	3,000.00 110,000.00	421.50 0.00	0.00 107,094.02	2,578.50 2,905.98
5541 F 5582.490-07-0000	CONTRACT TRANSPORTATION * * SUMMER BOCES TRANSPORTATION	110,000.00 30,000.00	0.00 0.00	110,000.00 30,000.00	00.0	107,094.02 0.00	2,905.98 30,000.00
5582	*	30,000.00	0.00	30,000.00	0.00	0.00	30,000.00
55	**	143,000.00	00.0	143,000.00	421.50	107,094.02	35,484.48
5	TRANSPORTATION ***	143,000.00	0.00	143,000.00	421.50	107,094.02	35,484.48
	Fund FTotals:	823,104.82	4,738.62	827,843.44	45,073.06	302,788.85	479,981.53
HN 2000.201-06-0523	CAP RES-CONSTR MGR-HS SCOREBOARD	2,550.00	0.00	2,550.00	0.00	0.00	2,550.00
HN 2000.240-06-0523	CAP RES-ADMIN-HS SCOREBOARD	1,000.00	0.00	1,000.00	00.0	0.00	1,000.00
HN 2000.245-06-0523	CAP RES-ARCHITECT-HS SCOREBOARD	6,100.00	0.00	6,100.00	0.00	0.00	6,100.00
HN 2000.293-05-0523	CAP RES-GEN CONSTR-WMS-CEILING REPLC	921.20	274,078.80	275,000.00	0.00	274,078.80	921.20
HN 2000.293-06-0523	CAP RES-GEN CONSTR-HS SCOREBOARD	20,060.00	70,290.00	90,350.00	00.0	70,290.00	20,060.00

09/11/2023 11:15 AM

23/31

ŝ
OCE
ğ
Nassau
at
onsite
UFSD
IAGH
MAN

		Z	-	
ĺ	1			
	(J,)	
	1	2		
	j.	۷	-	

Account	Description	Budget	Adjustments	Adj. Budget	Expensed	Encumbered	Available
2000	CAPITAL RESERVE	30,631.20	344,368.80	375,000.00	0.00	344,368.80	30,631.20
HN 2018.245-02-0523	CAP RES-ARCHITECT-MES-EXTERIOR DOORS	12,000.00	000	12,000.00	0.0	0.00	12,000.00
HN 2018.293-02-0523	CAP RES-GENL CONSTR-MES-EXTERIOR DOORS	178,000.00	00'0	178,000.00	0.00	0.00	178,000.00
2018	MES EXTERIOR DOORS	190,000.00	00.0	190,000.00	0.00	0.00	190,000.00
HN 2022.245-01-0523	CAP RES-ARCHITECT-FL-EXTERIOR DOORS	13,500.00	0.00	13,500.00	0.00	0.00	13,500.00
HN 2022.293-01-0523	CAP RES-GENL CONSTR-FL-EXTERIOR DOORS	196,500.00	0.00	196,500.00	0.00	0.00	196,500.00
2022	FL EXTERIOR DOORS	210,000.00	0.00	210,000.00	0.00	0.00	210,000.00
HN 2023.201-04-0523	CAP RES-CONSTR MGR-WES PARTIAL ROOF REPL	17,610.00	0.00	17,610.00	0.00	0.00	17,610.00
HN 2023.240-04-0523	CAP RES-ADMIN-WES PARTIAL ROOF REPL	2,000.00	0,00	2,000.00	0.00	0.00	2,000.00
HN 2023.245-04-0523	CAP RES-ARCHITECT-WES PARTIAL ROOF REPL	38,390.00	0.0	38,390.00	0.00	0.00	38,390.00
HN 2023.293-04-0523	CAP RES-GENL CONSTR-WES PARTIAL ROOF REPL	587,000.00	0.00	587,000.00	0.0	0.00	587,000.00
2023	WES PARTIAL ROOF REPLACEMENT *	645,000.00	0.00	645,000.00	0.00	0.00	645,000.00
5-04-0523	CAP RES-ARCHITECT-WES-EXTERIOR DOORS	5,700.00	0.0	5,700.00	0.00	0.00	5,700.00
HN 2025.293-04-0523	CAP RES-GENL CONSTR-WES-EXTERIOR DOORS	94,300.00	0.00	94,300.00	0.00	0.00	94,300.00
2025	WES EXTERIOR DOORS	100,000.00	0.00	100,000.00	0.00	00.0	100,000.00
HN 2029.245-05-0523	CAP RES-ARCHITECT-WMS-EXTERIOR DOORS	4,020.00	0.00	4,020.00	0.00	0.00	4,020.00
HN 2029.293-05-0523	CAP RES-GENL CONSTR-WMS-EXTERIOR DOORS	66,500.00	0.00	66,500.00	00'0	0.00	66,500.00
2029	WMS EXTERIOR DOORS	70,520.00	00.0	70,520.00	0.00	0.00	70,520.00
HN 2039.201-06-0522	CAP RES-CONSTR MGR-WHS GYM RENOV	0.00	13,247.27	13,247.27	0.00	13,247.27	00.0
HN 2039.240-06-0522	CAP RES-ADMIN-WHS GYM RENOV	4,241.00	0.00	4,241.00	0.00	0.00	4,241.00
HN 2039 245-06-0522	CAP RES-ARCHITECT-WHS GYM RENOV	0.00	12,997.33	12,997.33	0.00	12,997.33	0.00
HN 2039.293-06-0522	CAP RES-GENERAL CONSTRUCTION-WHS GYM RENOV	0.00	409,678.14	409,678.14	0.00	409,678.14	0.00
HN 2039.293-06-0523	CAP RES-GENERAL CONSTRUCTION-WHS GYM RENOV	254,254.00	140,736.00	394,990.00	00.00	140,736.00	254,254.00
HN 2039.294-06-0522	CAP RES-HVAC-WHS GYM RENOV	72,400.00	0.00	72,400.00	0.00	00.0	72,400.00
HN 2039.296-06-0522	CAP RES-ELECTRICAL-WHS GYM RENOV	34,300.00	0.00	34,300.00	0.00	00.0	34,300.00

09/11/2023 11:15 AM

24/31



4	Z	-
	<u>V</u> ISI	
	Ż	

Account	Description	Budget	Adjustments	Adj. Budget	Expensed	Encumbered	Available
2039	WHS GYM RENOVATION *	365,195.00	576,658.74	941,853.74	0.00	576,658.74	365,195.00
5-06-0523	CAP RES-ARCHITECT-WHS-EXTERIOR DOORS	3,990.00	0.00	3,990.00	0.00	00.00	3,990.00
HN 2043.293-06-0523	CAP RES-GENL CONSTR-WHS-EXTERIOR DOORS	66,500.00	0.00	66,500.00	00.0	00.0	66,500.00
2043 V	WHS EXTERIOR DOORS	70,490.00	0.00	70,490.00	0.00	0.00	70,490.00
1-06-0523	CAP RES-CONSTR MGR-WHS PARTIAL ROOF REPL	26,730.00	0.00	26,730.00	00.00	00.0	26,730.00
HN 2044.240-06-0523	CAP RES-ADMIN-WHS PARTIAL ROOF REPL	2,000.00	0.00	2,000.00	0.00	0.00	2,000.00
HN 2044.245-06-0523	CAP RES-ARCHITECT-WHS PARTIAL ROOF REPL	60,270.00	0.00	60,270.00	00.00	00.0	60,270.00
HN 2044.293-06-0523	CAP RES-GENL CONSTR-WHS PARTIAL ROOF REPL	876,000.00	15,000.00	891,000.00	0.00	15,000.00	876,000.00
2044 V	WHS PARTIAL ROOF REPLACEMENT	965,000.00	15,000.00	980,000.00	0.00	15,000.00	965,000.00
20	**	2,646,836.20	936,027.54	3,582,863.74	00.0	936,027.54	2,646,836.20
2	CAPITAL RESERVE FUNDED PROJECTS ***	2,646,836.20	936,027.54	3,582,863.74	0.00	936,027.54	2,646,836.20
HN 3015.201-02-0222	GFXFR-CONSTR MGR-MES GYM	388.00	4,298.00	4,686.00	00.00	4,298.00	388.00
HN 3015.240-02-0222	GFXFR-ADMIN-MES GYM	1,559.00	0.00	1,559.00	00.0	0.00	1,559.00
HN 3015.245-02-0222	GFXFR-ARCHITECT-MES GYM	00.00	5,637.18	5,637.18	0.0	5,637.18	0.00
HN 3015.293-02-0222	GFXFR-GEN CONSTR-MES GYM	0.00	140,408.86	140,408.86	0.0	140,408.86	0.00
HN 3015.999-02-0222	GFXFR-MES GYM	95,034.38	0.00	95,034.38	0.00	0.00	95,034.38
3015 A	MES EMERGENCY GYM REPAIR *	96,981.38	150,344.04	247,325.42	0.00	150,344.04	96,981.38
HN 3026.200-05-DSNY	DASNY-WMS SCI ROOM RENOV- FURNITURE	225,800.00	0.00	225,800.00	0.00	0.00	225,800.00
HN 3026.201-05-DSNY	DASNY-WMS SCI ROOM RENOV- CONSTRUCTION MANAGER	0.00	7,700.00	7,700.00	00.0	7,700.00	0.00
HN 3026.245-05-DSNY	DASNY-WMS SCI ROOM RENOV- ARCHITECT	00.00	4,398.80	4,398.80	00.0	4,398.80	00.0
3026 V ((WMS SCIENCE ROOM RENOVATIONS * (DASNY)	225,800.00	12,098.80	237,898.80	0.00	12,098.80	225,800.00
HN 3038.245-06-1819	GFXFR-HS LIBRARY HVAC-ARCHITECT	5,073.61	0.00	5,073.61	00.0	00.0	5,073.61
HN 3038.294-06-1819	GFXFR-HS LIBRARY HVAC	139,349.45	0.00	139,349.45	0.00	0.00	139,349.45
3038 V	WHS LIBRARY HVAC REPLACEMENT *	144,423.06	0.00	144,423.06	00.0	0.00	144,423.06
HN 3040.200-06-DSNY	DASNY-WHS SCI ROOM RENOV-FURNITURE	225,800.00	0.00	225,800.00	0.00	0.00	225,800.00
HN 3040.201-06-DSNY	DASNY-WHS SCI ROOM RENOV- CONSTRUCTION MANAGER	0.00	7,700.00	7,700.00	0.00	7,700.00	00.0
<u>HN 3040.245-06-DSNY</u>	DASNY-WHS SCI ROOM RENOV-ARCHITECT	00.0	4,928.00	4,928.00	0.00	4,928.00	0.00
09/11/2023 11:15 AM						LL.	Page 25/31

au BOCES	
e at Nass	
SD onsite	
GH UFS	
WANTA	

Expensed Encumbered	Available	Encumbered	Expensed
---------------------	-----------	------------	----------

Account	Description	Budget	Adjustments	Adj. Budget	Expensed	Encumbered	Available
3040	WHS SCIENCE ROOM RENOVATIONS (DASNY)	* 225,800.00	12,628.00	238,428.00	0.00	12,628.00	225,800.00
30 HN 3999.999-07-1819	BALANCE 1819 APPROPRIATIONS	** 693,004.44 310,000.00	175,070.84 0.00	868,075.28 310,000.00	0.00 0.00	175,070.84 0.00	693,004.44 310,000.00
3999	BUDGET TRANSFER FUNDING ACCOUNT	* 310,000.00	0.00	310,000.00	0.00	0.00	310,000.00
39		** 310,000.00	0.00	310,000.00	0.00	0.00	310,000.00
3	BUDGET FUNDED PROJECTS	*** 1,003,004.44	175,070.84	1,178,075.28	0.00	175,070.84	1,003,004.44
HN 4001.201-07-1222	PROP 1-CONSTRUCTION MANAGER	00.00	-56,700.00	-56,700.00	0.00	996,300.00	-1,053,000.00
HN 4001.240-07-1222	PROP 1-ADMIN EXPENSES	24,413.58	-47,000.00	-22,586.42	0.00	0.00	-22,586.42
HN 4001 245-07-1222	PROP 1-ARCHITECT	0.00	-261,665.82	-261,665.82	0.00	2,138,334.18	-2,400,000.00
HN 4001.293-07-1222	PROP 1-GENERAL CONSTRUCTION	15,000,000.00	-15,000,000.00	00.0	0.00	0.00	0.00
HN 4001.294-07-1222	PROP 1-HVAC	18,000,000.00	-15,833,500.00	2,166,500.00	0.00	0.00	2,166,500.00
HN 4001.296-07-1222	PROP 1-ELECTRIC	3,000,000.00	-3,000,000.00	0.00	0.00	0.0	00.0
4001	PROPOSITION 1 (12/6/22) TO BE ALLOCATED	* 36,024,413.58	-34,198,865.82	1,825,547.76	0.00	3,134,634.18	-1,309,086.42
HN 4003.201-07-1222	PROP 3-CONSTRUCTION MANAGER	00.00	374,659.00	374,659.00	0.00	374,659.00	0.00
HN 4003.240-07-1222	PROP 3-ADMIN EXPENSES	24,001.59	0.00	24,001.59	0.00	0.00	24,001.59
HN 4003.245-07-1222	PROP 3-ARCHITECT	0.00	563,289.00	563,289.00	0.00	563,289.00	0.00
HN 4003.293-07-1222	PROP 3-GENERAL CONSTRUCTION	7,865,399.00	00.00	7,865,399.00	0.00	0.00	7,865,399.00
HN 4003.295-07-1222	PROP 3-PLUMBING	2,373,304.00	0.00	2,373,304.00	0.00	0.0	2,373,304.00
4003	PROPOSITION 3 (12/6/22) TO BE ALLOCATED	* 10,262,704.59	937,948.00	11,200,652.59	00.0	937,948.00	10,262,704.59
HN 4016.201-02-1222	PROP 3-CONSTR MGR-MES-BATHROOM RENOV	N 0.00	14,048.46	14,048.46	0.00	14,048.46	0.00
HN 4016.240-02-1222	PROP 3-ADMIN-MES-BATHROOM RENOV	V 4,151.00	00.00	4,151.00	0.00	0.00	4,151.00
HN 4016.245-02-1222	PROP 3-ARCHITECT-MES-BATHROOM RENOV	0.00	31,728.00	31,728.00	0.00	31,728.00	0.00
HN 4016.293-02-1222	PROP 3-GENL CONSTR-MES-BATHROOM RENOV	M 306,372.25	0.00	306,372.25	0.00	0.00	306,372.25
HN 4016.294-02-1222	PROP 3-HVAC-MES-BATHROOM RENOV	/ 47,856.00	0.00	47,856.00	0.00	0.00	47,856.00
HN 4016.295-02-1222	PROP 3-PLUMBING-MES-BATHROOM RENOV	71,785.00	0.00	71,785.00	0.00	0.00	71,785.00
HN 4016.296-02-1222	PROP 3-ELECTRIC-MES-BATHROOM RENOV	47,856.00	0.00	47,856.00	0.00	0.00	47,856.00
4016 HN 4017.201-02-1222	MES BATHROOM RENOVATIONS PROP 1-CONSTR MGR-MES-HVAC	* 478,020.25	45,776.46 76,000.00	523,796.71 76,000.00	0.0 0	45,776.46 0.00	478,020.25 76,000.00
09/11/2023 11:15 AM	CTINE CONTRACTOR						Page 26/31

SOCES	
Щ	
Vassai	
te at I	
onsi	
UFSD	
TAGH	
WANT	



Account	Description	Budget	Adjustments	Adj. Budget	Expensed	Encumbered	Available
HN 4017.240-02-1222	PROP 1-ADMIN-MES-HVAC UPGRADES	0.00	7,500.00	7,500.00	0.00	0.00	7,500.00
<u>HN</u> 4017.245-02-1222	PROP 1-ARCHITECT-MES-HVAC UPGRADES	0.00	131,000.00	131,000.00	0.00	0.00	131,000.00
HN 4017.293-02-1222	PROP 1-GENL CONSTR-MES-HVAC UPGRADES	0.00	56,000.00	56,000.00	0.00	0.00	56,000.00
HN 4017.294-02-1222	PROP 1-HVAC-MES-HVAC UPGRADES	0.00	2,100,000.00	2,100,000.00	0.00	0.00	2,100,000.00
HN 4017.296-02-1222	PROP 1-ELECTRIC-MES-HVAC UPGRADES	0.00	76,000.00	76,000.00	0.00	0.00	76,000.00
4017 M	MES HVAC UPGRADES	0.00	2,446,500.00	2,446,500.00	0.00	0.00	2,446,500.00
HN 4019.201-02-1222	PROP 1-CONSTR MGR-MES-WINDOW RENOV	0.00	120,000.00	120,000.00	0.00	0.00	120,000.00
HN 4019.240-02-1222	PROP 1-ADMIN-MES-WINDOW RENOV	0.00	7,500.00	7,500.00	0.00	0.00	7,500.00
HN 4019.245-02-1222	PROP 1-ARCHITECT-MES-WINDOW RENOV	0.00	204,000.00	204,000.00	0.00	0.00	204,000.00
HN 4019.293-02-1222	PROP 1-GENL CONSTR-MES-WINDOW RENOV	0.00	3,400,000.00	3,400,000.00	0.00	00.00	3,400,000.00
4019 M	MES WINDOW REPLACEMENT *	0.00	3,731,500.00	3,731,500.00	00.0	0.00	3,731,500.00
HN 4020.201-01-1222	PROP 3-CONSTR MGR-FL-BATHROOM RENOV	0.00	14,048.46	14,048.46	0.00	14,048.46	0.00
HN 4020.201-02-1222	PROP 1-CONSTR MGR-MES-ELECTRICAL UPGRADES	0.00	20,500.00	20,500.00	0.00	00.00	20,500.00
HN 4020.240-01-1222	PROP 3-ADMIN-FL-BATHROOM RENOV	4,151.00	0.00	4,151.00	0.00	0.00	4,151.00
HN 4020.240-02-1222	PROP 1-ADMIN-MES-ELECTRICAL UPGRADES ·	0.00	5,000.00	5,000.00	0.00	00.00	5,000.00
HN 4020.245-01-1222	PROP 3-ARCHITECT-FL-BATHROOM RENOV	0.00	31,728,00	31,728.00	0.00	31,728.00	0.00
HN 4020.245-02-1222	PROP 1-ARCHITECT-MES-ELECTRICAL UPGRADES	0.00	35,000.00	35,000.00	0.00	00.00	35,000.00
HN 4020.293-01-1222	PROP 3-GENL CONSTR-FL-BATHROOM RENOV	306, 166.50	0.00	306, 166.50	0.00	0.00	306,166.50
HN 4020.294-01-1222	PROP 3-HVAC-FL-BATHROOM RENOV	47,856.00	0.00	47,856.00	0.00	0.00	47,856.00
HN 4020.295-01-1222	PROP 3-PLUMBING-FL-BATHROOM RENOV	71,785.00	0.00	71,785.00	0.00	0.00	71,785.00
HN 4020.296-01-1222	PROP 3-ELECTRIC-FL-BATHROOM RENOV	47,856.00	0.00	47,856.00	0.00	0.00	47,856.00
HN 4020.296-02-1222	PROP 1-ELECTRIC-MES-ELECTRICAL UPGRADES	0.00	520,000.00	520,000.00	0.00	00.00	520,000.00
4020 FL UI	FL BATHROOMS / MES ELECTRICAL * UPGRADES	477,814.50	626,276.46	1,104,090.96	0.00	45,776.46	1,058,314.50
HN 4021.201-01-1222	PROP 1-CONSTR MGR-FL-HVAC UPGRADES	0.00	82,500.00	82,500.00	0.00	0.00	82,500.00
HN 4021 201-04-1222	PROP 3-CONSTR MGR-WES-BATHROOM RENOV	0.00	10,294.90	10,294.90	0.00	10,294.90	0.00

09/11/2023 11:15 AM

Page 27/31

OCES
sau B(
e at Nas
) onsite
H UFSD
ANTAG
Š

NUISIAN

Appropriation Sta

202	A OLOLIC AL MASSAU DOCLO						1
itatus	status Detail Report By Function From 7/1/2023 To 7/31/2023	7/31/2023				-	
	Description	Budget	Adjustments	Adj. Budget	Expensed	Encumbered	
52	PROP 1-ADMIN-FL-HVAC UPGRADES	0.00	7,500.00	7,500.00	0.00	0.00	
22	PROP 3-ADMIN-WES-BATHROOM RENOV	1,752.00	00.00	1,752.00	0.00	0.00	
22	PROP 1-ARCHITECT-FL-HVAC UPGRADES	0.00	141,000.00	141,000.00	0.00	0.00	
22	PROP 3-ARCHITECT-WES-BATHROOM RENOV	0.00	21,041.00	21,041.00	0.00	21,041.00	
22	PROP 1-GENL CONSTR-FL-HVAC	0.00	56,000.00	56,000.00	0.00	0.00	

Account	Description	Budget	Adjustments	Adj. Budget	Expensed	Encumbered	Available
HN 4021 240-01-1222	PROP 1-ADMIN-FL-HVAC UPGRADES	0.00	7,500.00	7,500.00	0.00	0.00	7,500.00
HN 4021 240-04-1222	PROP 3-ADMIN-WES-BATHROOM RENOV	1,752.00	0,00	1,752.00	0.00	0.00	1,752.00
HN 4021.245-01-1222	PROP 1-ARCHITECT-FL-HVAC UPGRADES	0.00	141,000.00	141,000.00	0.00	0.00	141,000.00
HN 4021 245-04-1222	PROP 3-ARCHITECT-WES-BATHROOM RENOV	0.00	21,041.00	21,041.00	0.00	21,041.00	0.00
HN 4021.293-01-1222	PROP 1-GENL CONSTR-FL-HVAC UPGRADES	0.00	56,000.00	56,000.00	0.00	0.00	56,000.00
HN 4021.293-04-1222	PROP 3-GENLCONSTR-WES-BATHROOM RENOV	226,366.50	0.00	226,366.50	0.00	0.00	226,366.50
HN 4021 294-01-1222	PROP 1-HVAC-FL-HVAC UPGRADES	0.00	2,300,000.00	2,300,000.00	0.00	0.00	2,300,000.00
HN 4021.294-04-1222	PROP 3-HVAC-WES-BATHROOM RENOV	35,069.00	0.00	35,069.00	0.00	0.00	35,069.00
HN 4021.295-04-1222	PROP 3-PLUMBING-WES-BATHROOM RENOV	52,603.00	00.0	52,603.00	00.0	0.00	52,603.00
HN 4021.296-01-1222	PROP 1-ELECTRIC-FL-HVAC UPGRADES	0.00	76,000.00	76,000.00	0.00	0.00	76,000.00
HN 4021.296-04-1222	PROP 3-ELECTRIC-WES-BATHROOM RENOV	35,069.00	00.0	35,069.00	0.00	0.00	35,069.00
4021 FI RI	FL HVAC UPGRADES / WES BATHROOM * RENOVATIONS	350,859.50	2,694,335.90	3,045,195.40	0.00	31,335.90	3,013,859.50
HN 4022.201-04-1222	PROP 1-CONSTR MGR-WES-HVAC UPGRADES	0.00	128,000.00	128,000.00	0.00	0.00	128,000.00
HN 4022.240-04-1222	PROP 1-ADMIN-WES-HVAC UPGRADES	0.00	10,000.00	10,000.00	0.00	0.00	10,000.00
HN 4022.245-04-1222	PROP 1-ARCHITECT-WES-HVAC UPGRADES	0,00	220,000.00	220,000.00	0.00	0.00	220,000.00
HN 4022.293-04-1222	PROP 1-GENL CONSTR-WES-HVAC UPGRADES	0.00	133,000.00	133,000.00	0.00	0.00	133,000.00
HN 4022 294-04-1222	PROP 1-HVAC-WES-HVAC UPGRADES	0.00	3,410,000.00	3,410,000.00	0.00	0.00	3,410,000.00
HN 4022.295-04-1222	PROP 1-PLUMBING-WES-HVAC UPGRADES	0.00	18,000.00	18,000.00	0.00	00.0	18,000.00
HN 4022.296-04-1222	PROP 1-ELECTRIC-WES-HVAC UPGRADES	0.00	147,000.00	147,000.00	0.00	0.00	147,000.00
4022 W	WES HVAC UPGRADES	0.00	4,066,000.00	4,066,000.00	0.00	0.00	4,066,000.00
HN 4023.201-01-1222	PROP 1-CONSTR MGR-FL WINDOW RENOV	0.00	85,000.00	85,000.00	0.00	00.0	85,000.00
HN 4023.240-01-1222	PROP 1-ADMIN-FL WINDOW RENOV	0.00	5,000.00	5,000.00	0.00	0.00	5,000.00
HN 4023.245-01-1222	PROP 1-ARCHITECT-FL WINDOW RENOV	0.00	158,000.00	158,000.00	0.00	0.00	158,000.00
HN 4023.293-01-1222	PROP 1-GENL CONSTR-FL WINDOW RENOV	0.00	2,450,000.00	2,450,000.00	0.00	0.00	2,450,000.00
4023 FI	FL WINDOW REPLACEMENT *	00.0	2,698,000.00	2,698,000.00	0.00	0.00	2,698,000.00
HN 4024.201-01-1222	PROP 1-CONSTR MGR-FL-ELECTRICAL UPGRADES	0.00	20,500.00	20,500.00	0.00	0.00	20,500.00
HN 4024.201-04-1222	PROP 1-CONSTR MGR-WES-WINDOW RENOV	0.00	69,000.00	69,000.00	0.00	0.00	69,000.00
09/11/2023 11:15 AM							Page 28/31

OCES	
ssau B(
ite at Na	
FSD ons	
VGH U	
WAN1/	

NUISIAN

Appropriation Status Detail Report By Function From 7/1/2023 To 7/31/2023

Account	Description	Budget	Adjustments	Adj. Budget	Expensed	Encumbered	Available
HN 4024 240-01-1222	PROP 1-ADMIN-FL-ELECTRICAL UPGRADES	0.00	5,000.00	5,000.00	0.00	0.00	5,000.00
HN 4024.240-04-1222	PROP 1-ADMIN-WES-WINDOW RENOV	0.00	5,000.00	5,000.00	0.00	0.00	5,000.00
HN 4024.245-01-1222	PROP 1-ARCHITECT-FL-ELECTRICAL UPGRADES	00.0	35,000.00	35,000.00	00.0	0.00	35,000.00
HN 4024.245-04-1222	PROP 1-ARCHITECT-WES-WINDOW RENOV	0.00	118,000.00	118,000.00	0.00	0.00	118,000.00
HN 4024.293-04-1222	PROP 1-GENL CONSTR-WES-WINDOW RENOV	0.0	2,000,000.00	2,000,000.00	00'0	0.00	2,000,000.00
HN 4024.296-01-1222	PROP 1-ELECTRIC-FL-ELECTRICAL UPGRADES	0.00	520,000.00	520,000.00	0.00	0.00	520,000.00
4024 F	FL ELECTRICAL UPGRADES / WES * * * * * * * * * * * * * * * * * * *	0.00	2,772,500.00	2,772,500.00	0.00	0.00	2,772,500.00
HN 4026.201-04-1222	PROP 1-CONSTR MGR-WES-ELECTRICAL UPGRADES	0.00	30,500.00	30,500.00	00'0	0.00	30,500.00
HN 4026.240-04-1222	PROP 1-ADMIN-WES-ELECTRICAL UPGRADES	0.0	5,000.00	5,000.00	0.00	0.00	5,000.00
HN 4026.245-04-1222	PROP 1-ARCHITECT-WES-ELECTRICAL UPGRADES	0.00	52,000.00	52,000.00	0.00	0.00	52,000.00
HN 4026.296-04-1222	PROP 1-ELECTRIC-WES-ELECTRICAL UPGRADES	0.00	780,000.00	780,000.00	0.00	0.00	780,000.00
4026 V	WES ELECTRICAL UPGRADES *	0.00	867,500.00	867,500.00	0.00	0.00	867,500.00
HN 4027.201-05-1222	PROP 3-CONSTR MGR-WMS-BATHROOM RENOV	00.0	14,916.40	14,916.40	0.00	14,916.40	0.00
HN 4027_240-05-1222	PROP 3-ADMIN-WMS-BATHROOM RENOV	4,406.00	0.00	4,406.00	0.00	0.00	4,406.00
HN 4027.245-05-1222	PROP 3-ARCHITECT-WMS-BATHROOM RENOV	0.00	33,686.00	33,686.00	0.00	33,686.00	0.00
HN 4027.293-05-1222	PROP 3-GENL CONSTR-WMS-BATHROOM RENOV	327,053.75	0.00	327,053.75	0.00	0.00	327,053.75
HN 4027.294-05-1222	PROP 3-HVAC-WMS-BATHROOM RENOV	50,810.00	0.00	50,810.00	0.00	0.00	50,810.00
HN 4027.295-05-1222	PROP 3-PLUMBING-WMS-BATHROOM RENOV	76,216.00	0.00	76,216.00	0.00	0.00	76,216.00
HN 4027 296-05-1222	PROP 3-ELECTRIC-WMS-BATHROOM RENOV	50,810.00	0.00	50,810.00	0.00	00.0	50,810.00
4027 M	WMS BATHROOM RENOVATIONS *	509,295.75	48,602.40	557,898.15	0.00	48,602.40	509,295.75
HN 4028.201-05-1222	PROP 1-CONSTR MGR-WMS-HVAC UPGRADES	00.0	109,000.00	109,000.00	0.00	0.00	109,000.00
HN 4028.240-05-1222	PROP 1-ADMIN-WMS-HVAC UPGRADES	0.00	10,000.00	10,000.00	0.00	00.0	10,000.00
HN 4028.245-05-1222	PROP1-ARCHITECT-WMS-HVAC UPGRADES	0.00	187,000.00	187,000.00	0.00	0.00	187,000.00

09/11/2023 11:15 AM

29/31

DCES
ğ
Nassau
at
onsite
UFSD
TAGH
MAN

Appropriation Status De

HN 4028 294-05-1222

HN 4028.296-05-1222

HN 4028.293-05-1222

Account

S	SD onsite at Nassau BOCES					2	
itus	itus Detail Report By Function From 7/1/2023 To 7	То 7/31/2023				-	
	Description	Budget	Adjustments	Adj. Budget	Expensed	Encumbered	Available
	PROP 1-GENL CONSTR-WMS-HVAC UPGRADES	0.00	232,000.00	232,000.00	0.00	0.00	232,000.00
	PROP 1-HVAC-WMS-HVAC UPGRADES	00.0	2,900,000.00	2,900,000.00	0.00	0.00	2,900,000.00
	PROP 1-ELECTRIC-WMS-HVAC UPGRADES	0.00	76,000.00	76,000.00	0,00	0.00	76,000.00
X	WMS HVAC UPGRADES	0.00	3,514,000.00	3,514,000.00	0.00	0.00	3,514,000.00
	PROP 1-CONSTR MGR-WMS WINDOW RENOV	0.00	85,000.00	85,000.00	0.00	0.00	85,000.00
	PROP 1-ADMIN-WMS WINDOW RENOV	00.0	5,000.00	5,000.00	0.00	0.00	5,000.00
	PROP 1-ARCHITECT-WMS WINDOW RENOV	00.0	158,000.00	158,000.00	0.00	0.00	158,000.00
	PROP 1-GENL CONSTR-WMS WINDOW RENOV	0.00	2,450,000.00	2,450,000.00	0.00	0.00	2,450,000.00
Š	WMS WINDOW REPLACEMENT *	0.00	2,698,000.00	2,698,000.00	00.0	0.00	2,698,000.00
	PROP 1-CONSTR MGR-WMS-ELECTRICAL UPGRADES	0.00	16,000.00	16,000.00	0.00	0.00	16,000.00
	PROP 1-ADMIN-WMS-ELECTRICAL UPGRADES	0.00	5,000.00	5,000.00	0.00	0.00	5,000.00
	PROP 1-ARCHITECT-WMS-ELECTRICAL UPGRADES	0.00	27,500.00	27,500.00	0.00	00'0	27,500.00
a #	PROP 1-ELECTRIC-WMS-ELECTRICAL UPGRADES	0.00	415,000.00	415,000.00	0.00	0.00	415,000.00
Š	WMS ELECTRICAL UPGRADES *	0.00	463,500.00	463,500.00	0.00	0.00	463,500.00
• "	PROP 3-CONSTR MGR-WHS-BATHROOM RENOV	0.00	20,413.68	20,413.68	0.00	20,413.68	00.0
- "	PROP 3-ADMIN-WHS-BATHROOM RENOV	3,476.00	0.00	3,476.00	0.00	0.00	3,476.00
A 11	PROP 3-ARCHITECT-WHS-BATHROOM RENOV	0.00	41,723.00	41,723.00	0.00	41,723.00	00.0

HN 4030.245-05-1222

HN 4030.293-05-1222

HN 4031.201-05-1222

4030

HN 4031.240-05-1222

HN 4030.240-05-1222

HN 4030.201-05-1222

4028

HN 4031.245-05-1222

HN 4031.296-05-1222

HN 4041.201-06-1222

4031

HN 4041.240-06-1222 HN 4041.245-06-1222 447,097.50

0.00

0.00

447,097.50

0.00

447,097.50

PROP 3-GENL CONSTR-WHS-BATHROOM RENOV PROP 3-HVAC-WHS-BATHROOM RENOV

HN 4041.294-06-1222

HN 4041.293-06-1222

69,538.00 104,307.00

0.00

0.00

69,538.00

0.00

69,538.00

0.00

69,538.00

0.00

693,956.50 158,000.00 15,000.00 270,000.00

0.00

0.0

0.00

62,136.68

30/31

Page

0.00 0.00 0.00 0.00 0.00 04,307.00 69,538.00 756,093.18 158,000.00 15,000.00 270,000.00 0.00 0.0 62,136.68 158,000.00 15,000.00 270,000.00 0.00 0.00 0.00 693,956.50 104,307.00 69,538.00 PROP 1-ARCHITECT-WHS-HVAC UPGRADES PROP 1-ADMIN-WHS-HVAC UPGRADES PROP 3-PLUMBING-WHS-BATHROOM RENOV PROP 3-ELECTRIC-WHS-BATHROOM RENOV PROP 1-CONSTR MGR-WHS-HVAC UPGRADES WHS BATHROOM RENOVATIONS HN 4042.245-06-1222 HN 4042.240-06-1222 HN 4041.295-06-1222 HN 4041.296-06-1222 HN 4042.201-06-1222 4041

09/11/2023 11:15 AM



BOCES
Nassau
onsite at
I UFSD
WANTAGH

NUISION

Appropriation Status Detail Report By Function From 7/1/2023 To 7/31/2023

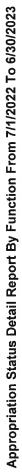
Account	Description	Budget	Adjustments	Adj. Budget	Expensed	Encumbered	Available
HN 4042.293-06-1222	PROP 1-GENL CONSTR-WHS-HVAC UPGRADES	0.00	285,000.00	285,000.00	0.00	0.00	285,000.00
HN 4042.294-06-1222	PROP 1-HVAC-WHS-HVAC UPGRADES	00.00	4,140,000.00	4,140,000.00	0.00	0.00	4,140,000.00
HN 4042.295-06-1222	PROP 1-PLUMBING-WHS-HVAC UPGRADES	00.00	72,500.00	72,500.00	0.00	0.00	72,500.00
HN 4042.296-06-1222	PROP 1-ELECTRIC-WHS-HVAC UPGRADES	00.00	76,000.00	76,000.00	0.00	00.0	76,000.00
4042	WHS HVAC UPGRADES	0.00	5,016,500.00	5,016,500.00	0.00	0.00	5,016,500.00
HN 4045.201-06-1222	PROP 1-CONSTR MGR-WHS WINDOW RENOV	00'0	158,000.00	158,000.00	0.00	0.00	158,000.00
HN 4045.240-06-1222	PROP 1-ADMIN-WHS WINDOW RENOV	00.00	10,000.00	10,000.00	0.00	0.00	10,000.00
HN 4045.245-06-1222	PROP 1-ARCHITECT-WHS WINDOW RENOV	0.00	293,000.00	293,000.00	0.00	0.00	293,000.00
HN 4045.293-06-1222	PROP 1-GENL CONSTR-WHS WINDOW RENOV	0.00	4,500,000.00	4,500,000.00	0.00	0.00	4,500,000.00
4045	WHS WINDOW REPLACEMENT *	0.00	4,961,000.00	4,961,000.00	0.00	0.00	4,961,000.00
HN 4046.201-06-1222	PROP 1-CONSTR MGR-WHS-ELECTRICAL UPGRADES	0.00	30,000.00	30,000.00	0.00	00.00	30,000.00
HN 4046 240-06-1222	PROP 1-ADMIN-WHS-ELECTRICAL UPGRADES	0.00	5,000.00	5,000.00	0.00	0.00	5,000.00
HN 4046 245-06-1222	PROP 1-ARCHITECT-WHS-ELECTRICAL UPGRADES	0.00	51,000.00	51,000.00	0.00	0.00	51,000.00
HN 4046.296-06-1222	PROP 1-ELECTRIC-WHS-ELECTRICAL UPGRADES	0.00	769,000.00	769,000.00	0.00	00.00	769,000.00
4046	WHS ELECTRICAL UPGRADES *	0.00	855,000.00	855,000.00	0.00	0.00	855,000.00
40	**	48,797,064.67	4,306,210.08	53,103,274.75	0.00	4,306,210.08	48,797,064.67
4	BOND FUNDED PROJECTS	48,797,064.67	4,306,210.08	53,103,274.75	0.00	4,306,210.08	48,797,064.67
	Fund HNTotals:	52,446,905.31	5,417,308.46	57,864,213.77	0.00	5,417,308.46	52,446,905.31
0	Grand Totals:	144,062,556.13	5,994,230.08	150,056,786.21	3,682,442.05	24,581,671.82	121,792,672.34

09/11/2023 11:15 AM

Page

31/31

SOCES
Щ.
Nassau
at
onsite
UFSD
ЧGН
ANTA
5



1	Z	
	ົມ	
	ž	

Account	Description	Budget	Adjustments	Adj. Budget	Expensed	Encumbered	Available
A 1010.160-07-0000	NON-INST SALARIES	0.00	0.00	0.00	0.00	0.00	0.00
A 1010.400-07-0000	BOE CONTRACTUAL EXPENSE	5,350.00	-1,970.00	3,380.00	1,838.85	0.00	1,541.15
A 1010.450-07-0000	BOE SUPPLIES	2,955.00	905.22	3,860.22	2,061.37	0.00	1,798.85
A 1010.490-07-3047	BOCES - BOLD SYSTEM	14,257.00	3,692.00	17,949.00	13,119.38	00.00	4,829.62
1010	BOARD OF EDUCATION	22,562.00	2,627.22	25,189.22	17,019.60	0.00	8,169.62
A 1040.160-07-0000	DISTRICT CLERK SALARY	70,812.00	4.85	70,816.85	70,816.85	0.00	0,00
A 1040.164-07-0053	DISTRICT CLERK OVERTIME	5,000.00	5,000.00	10,000.00	7,832.88	0.00	2,167.12
A 1040.400-07-0000	DISTRICT CLERK CONTRACTUAL EXPENSE	100.00	-100.00	0.00	0.00	0.00	0.00
A 1040 450-07-0000	DISTRICT CLERK SUPPLIES	500.00	0.00	500.00	61.34	0,00	438.66
1040	DISTRICT CLERK *	76,412.00	4,904.85	81,316.85	78,711.07	0.00	2,605.78
A 1060.160-07-0000	DISTRICT MEETING ELECTION WORKERS	625.00	0.00	625.00	453.75	0.00	171.25
A 1060.400-07-0000	DISTRICT MEETING CONTRACTUAL EXP	50,900.00	-13,569.00	37,331.00	27,196.93	00.00	10,134.07
A 1060.450-07-0000	DISTRICT MEETING SUPPLIES	1,000.00	0.00	1,000.00	508.65	0.00	491.35
1060	DISTRICT MEETING	52,525.00	-13,569.00	38,956.00	28,159.33	00.0	10,796.67
10	BOARD OF EDUCATION	151,499.00	-6,036.93	145,462.07	123,890.00	0.00	21,572.07
A 1240.156-07-0000	SUPT OFFICE INSTRUCTIONAL SALARIES	249,408.00	7,743.00	257,151.00	257,151.00	00.0	0.00
A 1240.160-07-0000	SUPT OFFICE NON-INSTRUCTIONAL SALARIES	114,095.00	4,037.15	118,132.15	118,132,15	00'0	0.00
A 1240.164-07-0053	SUPT OFFICE CLERICAL OVERTIME	2,000.00	-2,000.00	0.00	0.00	0.00	0.00
A 1240.198-07-0000	SUPT OFFICE ALLOWANCE TAXABLE	4,600.00	0.00	4,600.00	4,600.00	00.0	0.00
A 1240.199-07-0000	SUPT OFFICE REIMBURSEMENT NONTAXABLE	1,200.00	0.00	1,200.00	1,200.00	00'0	0.00
A 1240.400-07-0000	SUPT OFFICE CONTRACTUAL	8,000.00	1,500.00	9,500.00	8,829.12	0.00	670.88
A 1240.450-07-0000	SUPT OFFICE SUPPLIES	750.00	00.00	750.00	701.66	0.00	48.34
1240	SUPERINTENDENT OF SCHOOLS *	380,053.00	11,280.15	391,333.15	390,613.93	0.00	719.22
12	SUPERINTENDENT OF SCHOOLS **	380,053.00	11,280.15	391,333.15	390,613.93	0.00	719.22
A 1310.156-07-0000	BUSINESS OFFICE INSTRUCTIONAL SALARIES	352,360.00	20,072.00	372,432.00	372,431.23	0.00	0.77
A 1310.160-07-0000	BUSINESS OFFICE NON-INSTRUCTIONAL SALARIES	416,385.00	-61,399.71	354,985.29	354,984.52	0.00	0.77
A 1310.164-07-0053	BUSINESS OFFICE CLERICAL OVERTIME	5,000.00	7,363.72	12,363.72	12,363.72	0.00	0.00
A 1310.169-07-0054	BUSINESS OFFICE CLERICAL SUBSTITUTES	0.00	787.50	787.50	787.50	00.0	0.00
A 1310.200-07-0000	BUSINESS OFFICE FURNITURE	6,000.00	-6,000.00	0.00	0.00	0.00	0.00
A 1310 400-07-0000	BUSINESS OFFICE CONTRACTUAL	18,900.00	58,269.69	77,169.69	74,709.09	2,460.60	00.0
09/13/2023 08:30 AM						Ра	Page 1/32

CES	
BO	
Vassau	
atl	
onsite	
UFSD	
ITAGH	
WAN	

NVISION

Account	Description	Budget	Adjustments	Adj. Budget	Expensed	Encumbered	Available
A 1310.450-07-0000	BUSINESS OFFICE SUPPLIES	5,600.00	2,284.62	7,884.62	7,700.23	00'0	184.39
A 1310.490-07-3001	BOCES - GASB45 ACTUARIAL SERVICES	4,492.00	263.00	4,755.00	4,755.00	00.0	0,00
A 1310.490-07-3045	BOCES - STATE AID PLANNING	3,514.00	-69,00	3,445.00	3,445.00	0.00	0.00
A 1310.490-07-3046	BOCES - FINANCIAL SYSTEM	45,442.00	-309.77	45,132.23	43,067.22	0.00	2,065.01
1310	BUSINESS ADMINISTRATION *	857,693.00	21,262.05	878,955.05	874,243.51	2,460.60	2,250.94
A 1320.400-07-0000	AUDITING AUDITOR'S FEES	101,643.00	40,139.62	141,782.62	115,282.62	26,500.00	0.00
1320	* *	101,643.00	40,139.62	141,782.62	115,282.62	26,500.00	0.00
A 1325.160-07-0000	TREASURER SALARY	16,682.00	2,818.00	19,500.00	19,500.00	0.00	0.00
A 1325.400-07-0000	TREASURER CONTRACTUAL	36,925.00	-20,000.00	16,925.00	16,880.00	0.00	45.00
A 1325.450-07-0000	TREASURER SUPPLIES	200.00	-200.00	0.00	0.00	0.00	0.00
1325	TREASURER *	53,807.00	-17,382.00	36,425.00	36,380.00	0.00	45.00
A 1345.400-07-0000	PURCHASING CONTRACTUAL	14,662.00	-2,177.00	12,485.00	12,485.00	0.00	0.00
A 1345.490-07-3002	BOCES - PURCHASING SERVICES	7,905.00	-155.00	7,750.00	7,750.00	0.00	0.00
1345	PURCHASING *	22,567.00	-2,332.00	20,235.00	20,235.00	0.00	0.00
13	FINANCE **	1,035,710.00	41,687.67	1,077,397.67	1,046,141.13	28,960.60	2,295.94
A 1430.150-07-0000	PERSONNEL INSTRUCTIONAL SALARY	0.00	158,125.00	158,125.00	158,125.00	0.00	0.00
A 1430.160-07-0000	PERSONNEL NON INSTRUCTIONAL SALARY	110,757.00	8,939.30	119,696.30	119,696.30	0.00	0.0
A 1430.164-07-0053	PERSONNEL CLERICAL OVERTIME	2,500.00	-1,907.55	592.45	00.00	0.00	592.45
A 1430.400-07-0000	PERSONNEL CONTRACTUAL	14,000.00	-9,722.38	4,277.62	3,687.37	0.00	590.25
A 1430.401-07-0000	PERSONNEL ADVERTISING	5,500.00	-5,500.00	0.00	00.00	0.00	0.00
A 1430.404-07-0000	PERSONNEL LEGAL	114,500.00	20,976.93	135,476.93	129,565.66	0.00	5,911.27
A 1430.450-07-0000	PERSONNEL SUPPLIES	250.00	00'0	250.00	179.00	0.00	71,00
A 1430.490-07-3004	BOCES - OLAS	6,061.00	-143.00	5,918.00	5,918.00	0.00	0.00
A 1430.490-07-3048	BOCES - RECORDS RETENTION	9,100.00	-3,941.00	5,159.00	5,159.00	0.00	0.00
A 1430 490-07-3049	BOCES - NIS	4,590.00	-90.00	4,500,00	4,500.00	0.00	0.00
A 1430.490-07-3050	BOCES - AESOP	7,289.00	203.00	7,492.00	7,492.00	0.00	0.00
A 1430.490-07-3051	BOCES - REGIONAL CERTIFICATION	4,738.00	-93.00	4,645.00	4,500.00	0.00	145.00
A 1430.490-07-3074	BOCES - COMPLIANCE TRAINING	1,173.00	-23.00	1,150.00	1,150.00	0.00	0.00
A 1430.490-07-3080	BOCES - FRONTLINE CENTRAL	11,500.00	-226.00	11,274.00	00.00	0.00	11,274.00
1430	PERSONNEL *	291,958.00	166,598.30	458,556.30	439,972.33	0.00	18,583.97
A 1480.160-07-0000	PUBLIC INFO NON INSTRUCTIONAL SALARY	0.00	22,175.00	22,175.00	22,175.00	0.00	0.00
A 1480.403-07-0000	PUBLIC INFO COMMUNITY RELATIONS	300.00	0.00	300.00	275.00	0.00	25.00
A 1480.404-07-0000	PUBLIC INFO POSTAGE / BULK MAIL PERMIT	10,000.00	-450.00	9,550.00	9,550.00	0.00	0.00
09/13/2023 08:30 AM						Ğ	Page 2/32

BOCES
t Nassau
onsite at l
UFSD
WANTAGH

Account	Description	Budget	Adjustments	Adj. Budget	Expensed	Encumbered	Available
A 1480.450-07-0000	PUBLIC INFO MATERIALS & SUPPLIES	0.00	1,225.00	1,225.00	1,108.07	0.00	116.93
A 1480.490-07-3005	BOCES - PUBLIC RELATIONS	45,250.00	5,720.71	50,970,71	50,970.71	0.00	0.00
1480	PUBLIC INFORMATION & SERVICES *	55,550.00	28,670.71	84,220.71	84,078.78	0.00	141.93
14	PERSONNEL & PUBLIC INFORMATION ** SERVICES	347,508.00	195,269.01	542,777.01	524,051.11	0.00	18,725.90
A 1620.160-07-0000	OP OF PLANT FACILITIES DIRECTOR & ASST SALARIES	240,541.00	-65,954.07	174,586.93	174,579,39	00.0	7.54
A 1620.161-07-0000	OP OF PLANT HEAD CUSTODIAN SALARIES	354,856.00	-30,880.26	323,975.74	323,975.74	00.0	0.00
A 1620.162-07-0000	OP OF PLANT CUSTODIAN/CLEANER SALARIES	1,639,195.00	-108,412.12	1,530,782.88	1,530,782.88	00.0	0.00
A 1620.164-07-0000	OP OF PLANT NON-INSTRUCTIONAL SALARIES	47,999.00	3,515.28	51,514.28	51,499.00	0.00	15.28
A 1620.164-07-0053	OP OF PLANT CLERICAL OVERTIME	5,500.00	-4,156.73	1,343.27	84.90	0.00	1,258.37
A 1620.165-07-0052	OP OF PLANT SECURITY AIDES	593,183.00	-117,000.00	476,183.00	460,595.01	0.00	15,587,99
A 1620.165-07-0054	OP OF PLANT STUDENT WORKERS	23,000.00	-23,000.00	0.00	00'0	0.00	0.00
A 1620.166-07-0052	OP OF PLANT SECURITY AIDES OVERTIME	0.00	33,146.20	33,146.20	28,176.96	00.0	4,969.24
A 1620.166-07-0053	OP OF PLANT CUSTODIAL OVERTIME	154,000.00	201,772.74	355,772.74	355,772.74	00.0	0.00
A 1620.167-07-0000	OP OF PLANT HALL MONITORS	97,982.00	20,916.64	118,898.64	118,898,64	00.0	0.00
A 1620.168-07-0053	OP OF PLANT MANDATED CONTRACTUAL OVERTIME	33,000,00	-26,000.00	7,000.00	1,479.07	00'0	5,520.93
A 1620.169-07-0054	OP OF PLANT SUBSTITUTES	139,000.00	-40,500.00	98,500.00	95,147.74	00.0	3,352.26
A 1620.200-05-0000	M.S. EQUIPMENT	18,400.00	0.00	18,400.00	15,295.10	2,125.00	06'626
A 1620.400-07-0000	OP OF PLANT DUMP FEES & DUMPSTER RENTAL	12,000.00	-2,500.00	9,500,00	6,241.10	1,171.90	2,087,00
A 1620.401-07-0000	OP OF PLANT HEALTH & SAFETY	122,000.00	10,380.07	132,380.07	112,210.18	6,635.36	13,534.53
A 1620.402-07-0000	OP OF PLANT HVAC CONTRACTUAL MAINTENANCE & REPAIRS	74,000.00	17,692.21	91,692.21	71,239.70	14,494.29	5,958.22
A 1620.405-07-0000	OP OF PLANT CERTIFICATIONS & PROFESSIONAL DEVELOPMENT	6,500.00	-5,320.00	1,180.00	1,180.00	00.0	0.00
A 1620.406-07-0000	OP OF PLANT CONTRACTUAL	100,500.00	10,751.62	111,251.62	60,396.52	44,601.50	6,253.60
A 1620.411-07-0052	OP OF PLANT SECURITY SERVICES	62,817.00	10,200.00	73,017.00	72,730.24	00.0	286.76
A 1620.412-07-0000	OP OF PLANT RESIDENCY INVESTIGATIONS	3,500.00	-3,500.00	0.00	00'0	00'0	0.0
A 1620.414-07-0051	OP OF PLANT SECURITY ATHLETIC EVENTS	30,000.00	-10,000.00	20,000.00	465.00	0.00	19,535.00
A 1620.415-07-0052	OP OF PLANT SECURITY CONTRACTUAL	30,500.00	-6,255.80	24,244.20	16,488.12	2,601.00	5,155.08
A 1620.416-07-0000	OP OF PLANT ARCHITECT FEES	00.00	6,834.25	6,834.25	2,250.00	0.00	4,584.25
A 1620.417-07-0000	OP OF PLANT CONSTRUCTION MANAGER	00'0	-25,140.00	-25,140.00	-25,140.00	0,00	0.00
09/13/2023 08:30 AM	2					Ра	Page 3/32



S	
Щ	
S.	
S.	
<u> </u>	
au	
ssau BOCES	
SE	
ž	
D onsite at Nassau	
a	
te	
ŝ	
L L	
0	
D .	
U)	
5	
T.	
Ō	
Ă	
WANTAGH UFSD	
Z	
S	
5	

	Z	-
ĺ		
V	1	
	ž	

		Budget	Adjustments	Adj. Budget	Expensed	Encumbered	Available
A 1620.450-07-0000	OP OF PLANT MATERIALS & SUPPLIES	221,000.00	10,300.00	231,300,00	198,730.76	4,571.54	27,997.70
A 1620.456-07-0052	OP OF PLANT SECURITY MATERIAL & SUPPLIES	15,000.00	-12,000.00	3,000.00	2,891.32	0.00	108.68
A 1620.457-07-0000	OP OF PLANT CUSTODIAL/MAINTENANCE MINOR EQUIPMENT	36,527.00	-592.68	35,934.32	34,889.52	0.00	1,044.80
A 1620.470-07-0000	OP OF PLANT FUEL	40,000.00	35,000.00	75,000,00	69,575.17	00.0	5,424.83
A 1620.471-07-0000	OP OF PLANT ELECTRIC & GAS	985,000.00	-31,594.89	953,405.11	953,405.11	00.0	0.00
A 1620.472-07-0000	OP OF PLANT WATER	32,000.00	10,000.00	42,000.00	28,778.78	4,221.22	9,000.00
A 1620.473-07-0000	OP OF PLANT TELEPHONE	3,000.00	-318.55	2,681.45	2,095.97	0,00	585.48
A 1620 490-07-3006	BOCES - SCHOLARCHIP	9,872.00	0.00	9,872.00	9,861.25	0.00	10.75
A 1620.490-07-3007	BOCES - HEALTH & SAFETY	13,590.00	-436.00	13,154.00	13,154.00	0.00	0.00
A 1620.490-07-3052	BOCES - SCHOOLDUDE	6,200.00	-1,977.00	4,223.00	4,222.80	00.0	0.20
A 1620 490-07-3091	BOCES - FILEBANK SVCS	0.00	31,901.06	31,901.06	31,901.06	0,00	0.00
A 1620.500-07-0000	OP OF PLANT BUILDING PROJECTS	35,000.00	10,000.00	45,000.00	26,168.62	703.75	18,127.63
1620	OPERATION OF PLANT	5,185,662.00	-103,128.03	5,082,533.97	4,850,022.39	81,125.56	151,386.02
A 1621.160-07-0000	MAINT OF PLANT MAINTENANCE SALARIES	468,604.00	231.49	468,835.49	468,835.49	0.00	0.00
A 1621.160-07-9998	MAINTENANCE PERSONNEL	0.00	0,00	0.00	0.00	0.00	0.00
A 1621.161-07-0053	MAINT OF PLANT MAINTENANCE OVERTIME	60,000.00	-48,914.25	11,085.75	4,020.78	0.00	7,064.97
A 1621.200-07-0000	MAINTENANCE FURNITURE	48,000.00	-16,574.00	31,426.00	0.00	31,394.00	32.00
A 1621.400-07-0000	MAINT OF PLANT PLANNED MAINTENANCE	172,000.00	-21,189.00	150,811.00	149,359.32	0.00	1,451.68
A 1621 402-07-0000	MAINT OF PLANT REPAIRS	163,000.00	21,799.56	184,799.56	168,226.74	16,145.50	427.32
A 1621.403-07-0000	MAINT OF PLANT PLUMBING	20,000.00	-18,000.00	2,000.00	1,363.00	0.00	637,00
A 1621.450-07-0000	MAINT OF PLANT SUPPLIES	113,000.00	-8,367.59	104,632.41	100,607.76	500.00	3,524.65
<u>A 1621.452-07-0000</u>	MAINT OF PLANT HARDWARE & SMALL TOOLS	26,000.00	-19,300.00	6,700.00	3,634.48	0.00	3,065.52
A 1621.453-07-0000	MAINT OF PLANT GROUNDS SUPPLIES	28,000.00	-19,500.00	8,500.00	4,550.04	0.00	3,949.96
A 1621.454-07-0000	MAINT OF PLANT FUEL FOR DISTRICT VEHICLES & EQUIP	20,000.00	1,430.34	21,430.34	14,350.96	1,191.15	5,888.23
A 1621.500-07-0000	MAINT OF PLANT MAINTENANCE PROJECTS	225,583.00	339,915.13	565,498.13	561,007.97	0.00	4,490.16
1621 <u>A 1670.160-07-0000</u>	MAINTENANCE OF PLANT * CENTRAL PRINTING NON-INSTRUCTIONAL SALARIES	1,344,187.00 18,488.00	211,531.68 6,113.53	1,555,718.68 24,601.53	1,475,956.54 24,601.53	49,230.65 0.00	30,531.49 0.00
A 1670.160-07-0053	CENTRAL PRINTING NON-INSTRUCTIONAL OVERTIME	0.00	1,142.00	1,142.00	1,142.00	0.00	0.00
09/13/2023 08:30 AM						Å	Page 4/32

OCES
ğ
Nassau
at
onsite
UFSD
TAGH
WAN



Expensed Encumbered Avail
Expensed Encumbered

AFERIZIONCOM FERIZING 500000 500000 50000 0.00	Account	Description	Budget	Adjustments	Adj. Budget	Expensed	Encumbered	Available
CENTRAL PRIMING MALINGS 33,6000 -14,052.49 19,547.51 16,702.66 446.03 2 CENTRAL PRIMING AMLINGS 1,00000 -1,00000 1,20000 0.	A 1670.200-07-0000	PRINTING EQUIPMENT	5,000.00	-5,000,00	0.00	0.00	0.00	00.0
CENTRAL PRINTING CONTRACTUAL 1,0000 -1,0000 0.00 0.00 0.00 0.00 CENTRAL PRINTING ANUTRGE SUPPLIES 1,2000 1,2000 1,2000 646.08 0.00 0.00 CENTRAL PRINTING ANUTRGE SUPPLIES 1,2000 1,2000 1,29000 1,29023 0.00 0.00 CENTRAL PRINTING ANUTRGE 53300 2756.00 10,280.32 0.00 0.00 DOCES - STUDENT INFORMATION SYSTEM 233,54.00 10,486.00 4,689.43 0.00 0.00 DOCES - FINTING SERVICES 9,000 4,520.00 326,63.00 4,69.00 0.00 0.00 DOCES - FINTING SERVICES 9,000 19,153.00 26,63.00 26,63.00 0.00 0.00 DOCES - FINTING SERVICES 9,000 9,153.00 26,63.00 4,639.43 0.00 0.00 DOCES - FINTING SERVICES 9,000 9,153.00 26,64.00 10,250.35 0.00 0.00 DOCES - FINTING SERVICES 9,000 9,153.00 26,64.00 10,250.35 0.00 0.00	A 1670.400-07-0000	CENTRAL PRINTING MAILINGS	33,600.00	-14,052.49	19,547.51	16,702.66	449.03	2,395.82
CENTRAL FRINTING MALLING SUPPLIES 1.25.0.0 0.00 1.260.00 546.06 0.00 0.00 CENTRAL FRINTING MALLING SUPPLIES 1.25.0.0 0.00 1.26.40 0.00 2.64.00 0.00 0.00 0.00 CENTRAL FRINTING MALLING SUPPLIES 93.33.00 1.27.86.56 46.44.10 2.7.86.30 2.6.40.00 1.6.43 0.00 BOCES - FAILUR FLIX 10.456.00 10.456.00 10.260.03 10.260.03 0.00 BOCES - FAILUR FLIX 10.456.00 10.456.00 10.456.00 10.266.03 0.00 0.00 BOCES - FAILUT FLIX 3.000 10.456.00 10.456.00 10.456.00 0.00 0.00 BOCES - FAILUT FLIX 3.000 118.056.07 118.056.07 118.056.07 0.000 0.00 BOCES - FAILUT FLIX 3.000 118.056.07 118.056.07 118.056.07 0.000 0.000 BOCES - FAILUT FLIX 3.000 118.056.07 118.056.07 118.056.07 0.000 BOCES - FAILUT FLIX 3.0000 3.016.07 3.016.07	A 1670.401-07-0000	CENTRAL PRINTING CONTRACTUAL	1,000.00	-1,000.00	0.00	00.0	0.00	00.00
CENTRAL PRIVING & MALING 5,338.00 12,786.36 45,341.04 42,392.77 440.03 2 CENTRAL DRIATING SMALLING ,400.00 ,000 ,400.00 216,43 0.00 CENTRAL DRIATING SMALLING ,400.00 ,000 ,400.00 ,206.00 10,251.00 10,263.00 0.00 BOCCES - FLACHER ,433.00 ,1468.00 ,435.00 10,459.00 10,459.00 0	A 1670.450-07-0000	CENTRAL PRINTING MAILING SUPPLIES	1,250.00	0.00	1,250.00	546.08	0.00	703.92
CENTRAL DNA ADMIN COMPUTING 4000 000 40000 216.33 000 2000 <	1670	CENTRAL PRINTING & MAILING *	59,338.00	-12,796.96	46,541.04	42,992.27	449.03	3,099.74
BOCES - MY LEARNING PLAN 10,465.00 -205.00 10,251.00 10,250.35 0.00 BOCES - FINDENTINFORMATION SYSTEM 23355.00 -104,964.06 728.00 4860.47 0.00 0.00 0.00 BOCES - FINDENTINFORMATION SYSTEM 23355.00 -104,964.06 728.00 2450.00 4,850.00 4,850.47 0.00 0.00 0.00 BOCES - FINTING SERVICES 9,500.00 19,153.00 28,653.00 28,653.00 0.00	A 1680.450-06-0000	CENTRAL DATA ADMIN COMPUTING SUPPLIES - WHS	400.00	0.00	400.00	216.43	0.00	183.57
BOCES - FTUDENT INFORMATION SYSTEM Z33,94,10 -1(4,96,106 128,989,22 128,989,22 0.00 BOCES - FRAILY ID 4,532,00 328,00 14,153,00 236,00 0.00	A 1680.490-07-3008	BOCES - MY LEARNING PLAN	10,456.00	-205.00	10,251.00	10,250.35	0.00	0.65
BOCES - FAMILY ID 4,522.00 252.00 4,860.00 4,860.48 0.00 0.00 BOCES - FRACHER REACHER 6,722.00 6,722.00 6,723.00 6,730.00 6,730.00 0.00 0.00 0.00 BOCES - FRACHER REACHER 6,722.00 6,730.00 6,730.00 6,730.67 718650.65 0.00 0.00 BOCES - STAFF ROULENTS 30,030.00 8,719.67 8,719.67 8,739.65 0.00 BOCES - MULTI-YEAR PROJECTS 0.00 8,719.67 8,739.66 0.00 0.00 BOCES - MULTI-YEAR PROJECTS 0.00 8,739.61 8,539.00 9,750.00 9,750.05 0.00 BOCES - MULTI-YEAR PROJECTS 0.00 2,730.01 8,736.65 0.00 0.00 BOCES - MULTI-YEAR PROJECTS 0.00 2,732.01 8,774.61 8,774.61 8,772.00 0.00 BOCES - SHARE DATA PROCESSING 0.00 2,650.00 6,903.746.19 719.96.00 0.00 BOCES - SHARE DATA PROCESSING 0.00 2,713.7201 3,774.99 0.00 0.00	A 1680.490-07-3053	BOCES - STUDENT INFORMATION SYSTEM	233,954.00	-104,964.08	128,989.92	128,989,92	0.00	00.00
BOCES - FLACHER REACHER 6,72.00 -6,72.00 -0.00 0.00	A 1680.490-07-3054	BOCES - FAMILY ID	4,532.00	328.00	4,860.00	4,859,48	00°0	0.52
BOCES - PRINTING SERVICES 9,60,00 19,153,00 28,653,00 28,653,00 0,00 BOCES - MIC COMPUTING BOCES - MIC COMPUTING 33,023,00 8,036,07 118,058,07 0,00 0,00 BOCES - MIC COMPUTING 0,00 8,036,07 118,058,07 8,11967 8,11967 0,00 BOCES - MIC COMPUTING 0,00 8,519,10 8,358,100 8,158,100 8,180,555 0,00 BOCES - MART PROJECTS 0,00 9,163,00 9,163,00 9,163,00 9,163,00 9,163,00 0,00 BOCES - MART PROJECTS 0,00 9,163,00 3,153,141 4,471,496 0,00 0,00 BOCES - SHAFED DATA COORDINATOR 0,00 3,677,201 36,772,01 36,772,00 0,00 0,00 BOCES - SHAFED DATA COORDINATOR 0,00 25,602,50 0,00 0,00 0,00 BOCES - SHAFED DATA COORDINATOR 0,00 36,772,01 36,772,01 36,772,01 36,772,00 0,00 BOCES - MARIU OF HAUT, CERTRAL 6,807,746,14 43,774,98 0,000 0,000	A 1680.490-07-3055	BOCES - TEACHER REACHER	6,732.00	-6,732.00	0.00	0.00	0.00	0.00
BOCES - COPIER EQUIPMENT 33.023.00 85,036.07 118,059.07 118,059.06 0.00 BOCES - MICLTY-YEAR PROJECTS 0.00 8,719.67 8,719.67 8,719.67 0.00 BOCES - MICLTY-YEAR PROJECTS 0.00 8,5391.00 6,5391.00 6,3591.00 6,3591.00 6,3591.00 6,3591.00 6,3591.00 6,3591.00 6,3591.00 6,3591.00 6,3591.00 6,3591.00 6,3591.20 0.00 BOCES - BATA PROVECTS 0.00 2,55.02.50 2,5,502.50 2,5,502.50 0.00 BOCES - SHARED DATA COORDINATOR 0.00 36,772.01 36,772.01 36,772.01 0.00 BOCES - SHARED DATA COORDINATOR 0.00 36,772.01 34,744.90 0.00 BOCES - SHARED DATA COORDINATOR 0.00 36,773.44.05 7,119,744.80 0.00 BOCES - SHARED DATA COORDINATOR 0.00 37,145.01 34,744.90 0.00 0.00 BOCES - SHARED DATA COORDINATOR 0.00 37,145.11 44,44,961.11 43,474.90 0.00 DISENTROL ORENTALADINING & DATA PROCESSING 48,7,	A 1680.490-07-3057	BOCES - PRINTING SERVICES	9,500.00	19,153.00	28,653.00	28,653.00	0.00	0.00
BOCES - MISC ADMIN COMPUTING 0.00 8,719.67 8,719.67 0.00 BOCES - MISC ADMIN COMPUTING 0.00 8,5891.00 8,580.55 0.00 BOCES - MULTYEAR PROJECTS 0.00 8,581.00 8,580.55 0.00 BOCES - STAFF EVALUATION SOFTWARE 0.00 8,581.00 8,560.55 0.00 BOCES - STAFF EVALUATION SOFTWARE 0.00 25,502.50 25,502.50 0.00 BOCES - STARE DBATA CONDINATOR 0.00 25,502.50 25,502.50 0.00 BOCES - STARE DATA ROCCESSING • 238,597.00 36,772.01 36,772.01 36,772.01 BOCES - STAR PROCESSING • 238,597.00 33,736.11 434,643.00 474,499 0.00 NSURANCE FREADUNS • 537,784.00 231,974.86 6,803,746.19 130,805.24 185 NSURANCE STUDENT ACCIDENT • 537,784.00 231,974.86 6,803,746.19 130,805.24 185 NSURANCE STUDENT ACCIDENT • 537,780.00 231,973.86 7,119,774.86 6,903,746.19 130,805.24 185	A 1680.490-07-3079	BOCES - COPIER EQUIPMENT	33,023.00	85,036.07	118,059.07	118,059.06	00.00	0.01
BOCES - MULTI-YEAR PROJECTS 0.00 55,591.00 63,591.00 63,590.15 0.00 BOCES - STAFF EVALUATION SOFTWARE 0.00 9,163.00 9,163.00 9,162.03 0.00 BOCES - STAFF EVALUATION SOFTWARE 0.00 9,163.00 9,163.00 9,162.03 0.00 BOCES - STAFF EVALUATION SOFTWARE 0.00 36,772.01 36,772.01 36,772.01 36,772.00 0.00 BOCES - SHARED DATA COORDINATOR 0.00 36,772.01 36,772.01 36,772.01 36,772.00 0.00 BOCES - SHARED DATA COORDINATOR 0.00 36,772.01 36,772.01 36,772.00 0.00 ROUTING MAILING S DATA PROCESSING 236,5700 136,537.00 231,970.56 430,146.19 130,505.24 135 NUSURANCE NUSURANCE STUDENT ACCIDENT 487,538.00 2,850.00 474,557.00 140,570.00 140,557.00 0.00 00 00 00 00 00 00 00 00 00 00 00 00 00 00 00 00 00 00	A 1680.490-07-3081	BOCES - MISC ADMIN COMPUTING	0.00	8,719.67	8,719.67	8,719.67	0.00	0.00
BOCES - STAFF EVALUATION SOFTWARE 0.00 9,163.00 9,163.00 9,163.00 9,162.03 0.00 BOCES - DATA PRIVACY 0.00 25,502.50 25,502.50 25,502.50 0.00 BOCES - SHAFED DATA COORDINATOR 0.00 36,772.01 36,772.00 0.00 0.00 BOCES - SHAFED DATA COORDINATOR 0.00 36,772.01 36,772.00 0.00 0.00 BOCES - SHAFED DATA COORDINATOR 0.00 36,772.01 36,772.00 0.00 0.00 BOCES - SHAFED DATA COORDINATOR 0.00 36,772.01 36,772.00 0.00 0.00 ROUTRAL DATA PROCESSING • 289,597.00 136,564.17 434,961.17 434,714.55 0.00 NSURANCE PREMIUMS MAIL OF PREMIUMS 487,583.00 2.31,373.00 479,174.55 0.00 0.00 INSURANCE STUDENT ACCIDENT 49,200.00 14,557.00 14,557.00 14,559.00 0.00 0.00 INSURANCE STUDENT ACCIDENT 48,233.738.00 528,269.65 0.00 0.00 0.00 INSURANCE STUDENT ACCIDENT	A 1680.490-07-3082	BOCES - MULTI-YEAR PROJECTS	0.00	63,591.00	63,591.00	63,590.55	0.00	0.45
BOCES - DATA PRIVACY 0.00 25,502.50 25,502.50 25,502.50 0.00 BOCES - SHARED DATA COORDINATOR 0.00 36,772.01 36,772.01 36,772.01 36,772.00 0.00 BOCES - SHARED DATA COORDINATOR 0.00 36,772.01 36,772.01 36,772.01 36,772.00 0.00 CENTRAL DATA PROCESSING * 298,597.00 136,364.17 434,961.17 434,774.99 0.00 OFFRATION & MAINT OF PLANT, CENTRAL ** 6,887,784.00 231,970.86 7,119,754.86 6,803,746.19 130,805.24 185 NSURANCE FREMIUMS 487,538.00 2385,536.00 439,650.00 439,650.00 0.00 INSURANCE STUDENT ACCIDENT 48,632.00 71,975.48 6,803,746.19 130,805.24 185 DUES OSCHOOL ASSOCIATION MEMBERSHIPS 15,570.00 14,570.00 14,550.00 14,530.00 0.00 DUES AND MEMBERSHIPS 1 16,570.00 1,975.00 14,590.65 0.00 DUES ASSOCIATION MEMBERSHIPS 1 16,570.00 16,567.00 16,567.00 16,567.00 16,567.	A 1680.490-07-3083	BOCES - STAFF EVALUATION SOFTWARE	0.00	9,163.00	9,163.00	9,162.03	0.00	0.97
BOCES - SHARED DATA COORDINATOR 0.00 36,772.01 36,772.01 36,772.00 0.00 CENTRAL DATA PROCESSING * 298,597.00 136,364.17 44,461.17 43,774.99 0.00 CENTRAL DATA PROCESSING * 298,597.00 136,364.17 434,971.455 6.00 0.00 OPERATION & MAINT OF PLANT, CENTRAL ** 6.887,784.00 231,970.86 7,119,754.86 6.803,746.19 130,805.24 185 NSURANCE PREMIUMS 487,538.00 -2,985.00 484,643.00 43,4714.55 0.00 5 INSURANCE STUDENT ACCIDENT 48,7538.00 -2,985.00 446,433.00 439,174.55 0.00 5 INSURANCE STUDENT ACCIDENT 48,200.00 16,557.00 -1,000.00 14,557.00 -1,456.00 14,599.00 0.00 DUES TO SCHOOL ASSOCIATION MEMBERSHIPS - 533,738.00 533,738.00 538,555 0.00 0.00 DUES AND MEMBERSHIPS - 136,550 -1,455.00 14,559.00 0.00 0.00 DUES AND MEMBERSHIPS - 18,552.00	A 1680.490-07-3084	BOCES - DATA PRIVACY	0.00	25,502.50	25,502.50	25,502.50	00*0	0.00
CENTRAL DATA PROCESSING · 298,597,00 136,364,17 434,361,17 434,774,99 0.00 OPERATION & MAINT OF PLANT, CENTRAL 6,887,784,00 231,970,86 7,119,754,86 6,803,746,19 130,805,24 185 PRINTING, MALING & DATA PROCESSING NSURANCE PREMIUMS 487,538,00 231,970,86 7,119,754,86 6,803,746,19 130,805,24 185 NSURANCE STUDENT ACCIDENT 48,700,00 231,970,86 -2,865,00 49,065,00 479,174,55 0.00 5 NSURANCE STUDENT ACCIDENT 48,700,00 895,00 -1,000,00 43,643,00 479,174,55 0.00 5 0.00 5 0.00 5 0.00	A 1680 490-07-3089	BOCES - SHARED DATA COORDINATOR	0.00	36,772.01	36,772.01	36,772.00	0,00	0.01
OPERATION & MAINT OF PLANT, CENTRAL 6,887,784,00 231,970.86 7,119,754.86 6,803,746,19 130,805.24 185 RNUNGG MAILING & DATA PROCESSING 487,538.00 23,970.86 7,119,754.86 6,803,746,19 130,805.24 185 NSURANCE FREMIUMS 487,538.00 -2,885.00 48,643.00 479,174.55 0.00 5 INSURANCE STUDENT ACCIDENT 48,200.00 895.00 49,095.00 49,095.00 0.00 5 INSURANCE - 553,738.00 -2,000.00 533,738.00 49,095.00 0.00 5 DUES TO SCHOOL ASSOCIATIONS 15,557.00 -1,000.00 14,557.00 14,559.00 0.00 0.00 DUES AND MEMBERSHIPS 3,075.00 -1,000.00 1,075.00 415,981.00 0.00	1680	CENTRAL DATA PROCESSING *	298,597.00	136,364.17	434,961.17	434,774.99	0.00	186.18
INSURANCE PREMIUMS 487,538.00 -2,895.00 484,643.00 479,174,55 0.00 5 INSURANCE STUDENT ACCIDENT 48,200.00 895.00 49,095.00 49,095.00 0.00 5 INSURANCE * 535,738.00 -2,800.00 895.00 49,095.00 0.00 5 INSURANCE * 535,738.00 -2,000.00 533,738.00 528,565.50 0.00 0.00 DUES TO SCHOOL ASSOCIATION MEMBERSHIPS * 15,557.00 -1,000.00 14,557.00 14,539.00 0.00 0.00 DUES AND MEMBERSHIPS * 18,632.00 -3,000.00 1,075.00 415,981.00 0.00 0.00 BOCES - ADMINISTRATIVE CHARGES * 18,632.00 -3,000.00 415,981.00 415,980.63 0.00 BOCES - ADMINISTRATIVE CHARGES * 18,632.00 -3,000.00 415,981.00 415,980.63 0.00 BOCES - ADMINISTRATIVE CHARGES * 18,632.00 -3,000.00 415,981.00 415,980.63 0.00 INSURANCE, DUES & BOCES ADMINISTRATIVE COSTS <td>16</td> <td></td> <td>6,887,784.00</td> <td>231,970.86</td> <td>7,119,754.86</td> <td>6,803,746.19</td> <td>130,805.24</td> <td>185,203.43</td>	16		6,887,784.00	231,970.86	7,119,754.86	6,803,746.19	130,805.24	185,203.43
INSURANCE STUDENT ACCIDENT 48,200.00 895.00 49,095.00 49,095.00 0.00 5 INSURANCE 533,738.00 2,33,738.00 533,738.00 533,738.00 533,738.00 0.00 5 INSURANCE DUES TO SCHOOL ASSOCIATIONS 15,557.00 -1,000.00 14,557.00 14,539.00 0.00 5 DUES TO SCHOOL ASSOCIATIONS 3,075.00 -1,000.00 14,557.00 14,539.00 0.00 0.00 DUES AND MEMBERSHIPS * 18,632.00 -2,000.00 1,075.00 14,539.00 0.00 0.00 DUES AND MEMBERSHIPS * 18,632.00 -3,000.00 1,075.00 14,599.00 0.00 BOCES - ADMINISTRATIVE CHARGES 415,981.00 0.00 415,981.00 60.00 0.00 BOCES ADMINISTRATIVE COSTS * 415,981.00 5,000.00 415,981.00 965,351.00 90.00 0.00 BOCES ADMINISTRATIVE COSTS * 415,981.00 56,351.00 959,248.18 0.00 0.00 INSURANCE, DUES & BOCES ADMINISTRATIVE EXPENSES <t< td=""><td>A 1910.400-07-0000</td><td>INSURANCE PREMIUMS</td><td>487,538.00</td><td>-2,895.00</td><td>484,643.00</td><td>479,174.55</td><td>0.00</td><td>5,468.45</td></t<>	A 1910.400-07-0000	INSURANCE PREMIUMS	487,538.00	-2,895.00	484,643.00	479,174.55	0.00	5,468.45
INSURANCE • 535,738.00 -2,000.00 533,738.00 528,269.55 0.00 5 DUES TO SCHOOL ASSOCIATIONS 15,557.00 -1,000.00 14,557.00 14,557.00 0.00 5 DUES ASSOCIATION MEMBERSHIPS 3,075.00 -1,000.00 14,557.00 14,553.00 0.00 0.00 DUES ASSOCIATION MEMBERSHIPS 3,075.00 -2,000.00 14,557.00 14,539.00 0.00 0.00 DUES ASSOCIATION MEMBERSHIPS 3,075.00 -2,000.00 -1,075.00 14,539.00 0.00 0.00 BOCES - ADMINISTRATIVE CHARGES 415,981.00 0.00 415,981.00 0.00 0.00 0.00 0.00 BOCES ADMINISTRATIVE COSTS 415,981.00 0.00 415,981.00 415,981.63 0.00 0.00 BOCES ADMINISTRATIVE COSTS 415,981.00 0.00 415,981.63 0.00 0.00 0.00 0.00 0.00 0.00 0.00 0.00 0.00 0.00 0.00 0.00 0.00 0.00 0.00 0.00 0.00 0.0	A 1910.401-07-0000	INSURANCE STUDENT ACCIDENT	48,200.00	895.00	49,095.00	49,095.00	0.00	00.00
DUES TO SCHOOL ASSOCIATIONS 15,557.00 -1,000.00 14,557.00 14,539.00 0.00 DUES ASSOCIATION MEMBERSHIPS 3,075.00 -2,000.00 1,075.00 459.00 0.00 DUES ASSOCIATION MEMBERSHIPS 3,075.00 -2,000.00 1,075.00 459.00 0.00 DUES ASSOCIATION MEMBERSHIPS * 18,632.00 -3,000.00 15,632.00 459.00 0.00 DUES ASSOCIATION MEMBERSHIPS * 18,632.00 -3,000.00 15,632.00 14,539.06 0.00 BOCES - ADMINISTRATIVE CHARGES * 18,632.00 0.00 415,981.00 0.00 BOCES ADMINISTRATIVE COSTS * 415,981.00 0.00 415,981.00 0.00 INSURANCE, DUES & BOCES ADMIN ** 970,351.00 5,000.00 965,351.00 959,248.18 0.00 INSURANCE, DUES & BOCES ADMINISTRATIVE EXPENSES ** 9,712,905.00 469,170.76 9,847,690.54 159,765.84 234 CURRICULUM DEVELOPMENT 214,200.00 -10,170.00 204,030.00 203,165.02 0.00 INSTR	1910	INSURANCE *	535,738.00	-2,000.00	533,738.00	528,269.55	0.00	5,468.45
DUES ASSOCIATION MEMBERSHIPS 3,075.00 -2,000.00 1,075.00 459.00 0.00 DUES AND MEMBERSHIPS + 18,632.00 -2,000.00 15,632.00 14,998.00 0.00 DUES AND MEMBERSHIPS + 18,632.00 -3,000.00 15,632.00 14,998.00 0.00 BOCES - ADMINISTRATIVE CHARGES + 18,632.00 0.00 415,981.00 415,981.00 0.00 BOCES ADMINISTRATIVE COSTS + 415,981.00 0.00 415,981.00 415,981.00 0.00 BOCES ADMINISTRATIVE COSTS + 415,981.00 0.00 415,981.00 415,980.63 0.00 INSURANCE, DUES & BOCES ADMIN + 970,351.00 0.00 415,981.00 965,351.00 959,248.18 0.00 INSURANCE, DUES & BOCES ADMINISTRATIVE EXPENSES *** 9,772,905.00 -5,000.00 965,351.00 958,248.18 0.00 INSTRUCTIONAL SALARIES ** 9,772,905.00 -10,170.00 204,030.00 203,165.02 0.00 INSTRUCTIONAL SALARIES *** 9,772,905.00 -	A 1920.400-07-0000	DUES TO SCHOOL ASSOCIATIONS	15,557.00	-1,000.00	14,557.00	14,539.00	00.0	18.00
DUES AND MEMBERSHIPS * 18,632.00 -3,000.00 15,632.00 14,998.00 0.00 BOCES - ADMINISTRATIVE CHARGES 415,981.00 0.00 415,981.00 415,980.63 0.00 BOCES - ADMINISTRATIVE CHARGES * 415,981.00 0.00 415,980.63 0.00 BOCES ADMINISTRATIVE COSTS * 415,981.00 0.00 415,981.00 415,980.63 0.00 INSURANCE, DUES & BOCES ADMIN ** 970,351.00 -5,000.00 965,351.00 959,248.18 0.00 INSURANCE, DUES & BOCES ADMIN ** 9,772,905.00 -5,000.00 965,351.00 959,248.18 0.00 INSURANCE, DUES & BOCES ADMIN ** 9,772,905.00 -5,000.00 965,351.00 969,248.18 0.00 INSTRUCTIONAL SALARIES ** 9,772,905.00 -10,170.00 204,030.00 203,165.02 0.00 INSTRUCTIONAL SALARIES ** 9,772,905.00 -10,170.00 204,030.00 203,165.02 0.00 INSTRUCTIONAL SALARIES *** 9,772,905.00 -10,170.00 204,030.00	A 1920.401-07-0000	DUES ASSOCIATION MEMBERSHIPS	3,075.00	-2,000.00	1,075.00	459.00	0.00	616.00
BOCES - ADMINISTRATIVE CHARGES 415,981.00 0.00 415,981.00 415,980.63 0.00 BOCES ADMINISTRATIVE COSTS * 415,981.00 0.00 415,980.63 0.00 BOCES ADMINISTRATIVE COSTS * 415,981.00 0.00 415,980.63 0.00 INSURANCE, DUES & BOCES ADMIN ** 970,351.00 -5,000.00 965,351.00 415,980.63 0.00 INSURANCE, DUES & BOCES ADMIN ** 9,772,905.00 -5,000.00 965,351.00 959,248.18 0.00 CURRICULUM DEVELOPMENT ** 9,772,905.00 -10,170.00 204,030.00 203,165.02 0.00 NSTRUCTIONAL SALARIES *** 9,772,905.00 -10,170.00 204,030.00 203,165.02 0.00 NSTRUCTIONAL SALARIES *** 9,772,905.00 -10,170.00 204,030.00 203,165.02 0.00 NSTRUCTIONAL SALARIES *** 9,772,905.00 -82,382.00 0.00 0.00 0.00 NSTRUCTIONAL SALARIES *** 9,772,905.00 -82,382.00 0.00 0.00 0.00	1920		18,632.00	-3,000.00	15,632.00	14,998.00	0.00	634.00
BOCES ADMINISTRATIVE COSTS * 415,981.00 0.00 415,981.00 415,980.63 0.00 6 INSURANCE, DUES & BOCES ADMIN ** 970,351.00 -5,000.00 965,351.00 959,248.18 0.00 6 INSURANCE, DUES & BOCES ADMIN ** 9,772,905.00 -5,000.00 965,351.00 959,248.18 0.00 6 CURRICULUM DEVELOPMENT ** 9,772,905.00 -10,170.00 204,030.00 203,165.02 0.00 6 INSTRUCTIONAL SALARIES *** 9,772,905.00 -10,170.00 204,030.00 203,165.02 0.00 0.00 INSTRUCTIONAL SALARIES 82,382.00 -802,382.00 0.00 0.00 0.00 0.00 0.00	A 1981.490-07-3009	BOCES - ADMINISTRATIVE CHARGES	415,981.00	00.00	415,981.00	415,980.63	0.00	0.37
INSURANCE, DUES & BOCES ADMIN ** 970,351.00 -5,000.00 965,351.00 959,248.18 0.00 6 GENERAL ADMINISTRATIVE EXPENSES *** 9,772,905.00 469,170.76 10,242,075.76 9,847,690.54 159,765.84 234 CURRICULUM DEVELOPMENT 214,200.00 -10,170.00 204,030.00 203,165.02 0.00 0.00 INSTRUCTIONAL SALARIES 82,382.00 -82,382.00 0.00 0.00 0.00 0.00 0.00 INSTRUCTIONAL SALARIES NON- 82,382.00 -82,382.00 0.00 0.00 0.00 0.00 0.00	1981	BOCES ADMINISTRATIVE COSTS *	415,981.00	0.00	415,981.00	415,980.63	0.00	0.37
GENERAL ADMINISTRATIVE EXPENSES *** 9,772,905.00 469,170.76 10,242,075.76 9,847,690.54 159,765.84 234 <th2< td=""><td>19</td><td></td><td>970,351.00</td><td>-5,000.00</td><td>965,351.00</td><td>959,248.18</td><td>00.0</td><td>6,102.82</td></th2<>	19		970,351.00	-5,000.00	965,351.00	959,248.18	00.0	6,102.82
CURRICULUM DEVELOPMENT 214,200.00 -10,170.00 204,030.00 203,165.02 0.00 INSTRUCTIONAL SALARIES 2.14,200.00 -10,170.00 204,030.00 203,165.02 0.00 CURRICULUM DEVELOPMENT NON- 82,382.00 -82,382.00 0.00 0.00 0.00 0.00	-		9,772,905.00	469,170.76	10,242,075.76	9,847,690.54	159,765.84	234,619.38
CURRICULUM DEVELOPMENT NON- 82,382.00 -82,382.00 0.00 0.00 0.00 INSTRUCTIONAL SALARIES	A 2010.156-07-0000	CURRICULUM DEVELOPMENT INSTRUCTIONAL SALARIES	214,200.00	-10,170.00	204,030.00	203,165.02	0.00	864.98
	<u>A 2010.160-07-0000</u>	CURRICULUM DEVELOPMENT NON- INSTRUCTIONAL SALARIES	82,382.00	-82,382.00	0.00	0.00	0.00	0.00

BOCES
: Nassau
nsite at
UFSD o
ANTAGH
3



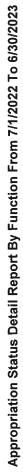
CURRICULIUM DEVELOPMENT 5.2000 3,5000 1,75000 84.22 000 CONTRACTULAR EVELOPMENT 1,0000 0.00 94.100 0.00 CURRICULUM DEVELOPMENT SUPPLIES 1,0000 0.00 1,79,96.00 94.100 0.00 CURRICULUM DEVELOPMENT SUPPLIES 1,0000 0.00 1,79,96.00 94.100 0.00 BUILDING ADMIN PRINCIPAL. MES 72,545.00 1,563.00 1,79,96.00 77,475.90 0.00 BUILDING ADMIN PRINCIPAL. MES 77,545.00 1,75,455.00 1,75,455.00 0.00 0.00 BUILDING ADMIN PRINCIPAL. MES 77,545.00 1,444.42 27,476.50 74,45.37 0.00 WILS BUILDING ADMIN VARIENTAL 517,465.00 1,444.42 27,476.56 0.00 0.00 WILS BUILDING ADMIN VARIENTAL 517,465.00 1,444.40 0.00 0.00 0.00 WILS BUILDING ADMIN VARIENTAL 517,476.56 21,476.56 0.00 0.00 0.00 BUILDING ADMIN VARIENTAL 517,476.50 175,465.00 14,460.00	0000 20 007 0700 -			Adjustments	Auj. Duuget	Expensed	Encumbered	
CURPRICILUM DEVELOPMENT SUPPLIES 1,000,00 0,000	A 2010.400-07-0000	CURRICULUM DEVELOPMENT CONTRACTUAL & TRAVEL	5,250.00	-3,500,00	1,750.00	84.82	0.00	1,665.18
CURRECLUM OFFEL & SUFFERIOR 32,382.00 64,082,00 26,082,00 26,082,00 26,084,10.00 26,491,60.0 20,00 BULLDING ADMIN FRINCIPAL RESISTANT 173,478,00 1,550,00 173,478,00 1,556,455.00 20,00 BULLDING ADMIN FRINCIPAL RESISTANT 323,810.0 -1,44,40.0 321,475.58 20,00 0.00 BULLDING ADMIN FRINCIPAL RESISTANT 327,909.00 -1,44,40.0 33,509.00 343,482.37 0.00 BULLDING ADMIN FRINCIPAL RESISTANT 327,405.00 -1,44,40.0 343,695.00 343,482.37 0.00 BULLDING ADMIN FRINCIPAL & ASSISTANT 327,405.00 1,444.00 343,569.00 1,444.42 221,475.58 0.00 BULLDING ADMIN FRINCIPAL & ASSISTANT 327,405.00 1,144.00 323,569.30 1,26,565.00 0.00 BULLDING ADMIN FRINCIPAL & ASSISTANT 27,250.00 1,144.00 343,485.00 0.00 0.00 BULLDING ADMIN FRINCIPAL & ASSISTANT 27,250.00 1,144.00 24,316.45 0.00 0.00 BULLDING ADMIN FRINCIPAL & ASSISTANT 27,250.00 1,446.00 2,756.00	A 2010.450-07-0000	CURRICULUM DEVELOPMENT SUPPLIES	1,000.00	0.00	1,000.00	941.00	0.00	59.00
BULDING ADMIN PRINCIPAL. FL 173,479.00 1,15,450.00 171,916.00 171,916.00 171,916.00 171,916.00 0.00 BULDING ADMIN PRINCIPAL. MES 175,455.00 175,455.00 175,455.00 0.00 BULDING ADMIN PRINCIPAL. MES 22,391.00 1,44.42 231,476.68 0.00 BULDING ADMIN PRINCIPAL & ASSISTANT 357,989.00 1,44.40.00 343,600 321,475.68 0.00 BULDING ADMIN PRINCIPAL & ASSISTANT 517,480.00 1,44.40.00 343,600 321,475.68 0.00 BULDING ADMIN PRINCIPAL & ASSISTANT 517,480.00 1,14.40.00 343,600 0.00 0.00 BULDING ADMIN PRINCIPAL & ASSISTANT 377,350.00 11,44.00 136,693.00 136,693.00 0.00 BULDING ADMIN VARINCIPAL & ASSISTANT 21,756.00 1,144.00 136,693.00 102,631.73 0.00 BULDING ADMIN VARINCIPAL & ASSISTANT 21,756.00 1,144.00 136,693.00 102,631.73 0.00 BULDING ADMIN CHARPERSONS & 91,462.00 1,144.00 136,693.00 102,631.73 0.00 BULDING ADMIN CHARPE	2010		302,832.00	-96,052.00	206,780.00	204,190.84	0.00	2,589.16
BUILDING ADMIN PERINCIPAL - MES 175,455.00 175,455.00 175,455.00 175,455.00 175,455.00 175,455.00 175,455.00 0.00 BUILDING ADMIN PERINCIPAL & ASSISTANT- 357,900 -1,464.42 321,475.85 20.0 0.00 BUILDING ADMIN PERINCIPAL & ASSISTANT- 357,900 -1,464.42 321,475.85 20.0 0.00 BUILDING ADMIN PERINCIPAL & ASSISTANT- 357,900 -1,44.00.00 523,500 222,252.18 0.00 BUILDING ADMIN VER EVENT STIPEND 2,725.00 17,140.00 52,360.00 136,093.00 0.00 0.00 BUILDING ADMIN VER EVENT STIPEND 2,725.00 11,144.00 156,093.00 102,637.73 0.00 BUILDING ADMIN CHAIRPERSONS & 11,144.00 156,093.00 102,637.73 0.00 BUILDING ADMIN CHAIRPERSONS & 2,44,820 14,455.6 243,164.32 243,164.32 0.00 BUILDING ADMIN CHAIRPERSONS & 2,44,560.0 14,455.6 243,164.32 243,164.32 0.00 BUILDING ADMIN CHAIRPERSONS & 2,44,250.0 16,563.00 14,455.6 243,164.32	A 2020.150-01-0000	BUILDING ADMIN PRINCIPAL - FL	173,479.00	-1,563.00	171,916.00	171,915.90	0.00	0.10
QUEDING ADMIN PRINCIPAL & ASSISTANT- 22.381.00 -1.454.42 27.1476.58 20.1476.58 0.00 QUEDING ADMIN PRINCIPAL & ASSISTANT- 357.903.00 -14.400.00 343.506.00 343.62.59 0.00 QUEDING ADMIN PRINCIPAL & ASSISTANT- 517.405.00 -4.900.00 522.306.00 522.22.18 0.00 QUEDING ADMIN PRINCIPAL & ASSISTANT- 517.405.00 -2.726.00 522.306.00 522.22.18 0.00 QUEDING ADMIN PRINCIPAL & ASSISTANT- 517.405.00 -2.726.00 522.302.00 0.00 0.00 QUEDING ADMIN PRINCIPAL & ASSISTANT- 517.405.00 -4.400.00 522.302.00 0.00 0.00 0.00 QUEDING ADMIN PRINCIPAL & ASSISTANT- 27.350.00 11.148.00 156.065.05 52.322.18 0.00 DILECTORS - MES DILUDING ADMIN PRINCIPAL 27.363.00 19.52.033.00 19.52.323 243.143 0.00 DILECTORS - MES DILUDING ADMIN PRINCIPAL 27.363.00 19.52.033.00 19.53.73 243.143 0.00 DILECTORS - WES DILUDING ADMIN PRINCIPAL 27.260.00 10.56.065.05	A 2020.150-02-0000	BUILDING ADMIN PRINCIPAL - MES	175,455.00	0.00	175,455.00	175,454.98	00.00	0.02
BUILDING ADMIN PERINCIPAL & ASSISTANT- 357,90.00 -14,40.00 34,56.00 34,48.2.37 0.00 BUILDING ADMIN PERINCIPAL & ASSISTANT- 517,405.00 4,900.00 222,306.00 222,222.18 0.00 BUILDING ADMIN VERINCIPAL & ASSISTANT- 517,405.00 4,900.00 222,306.00 232,322.18 0.00 BUILDING ADMIN VERA EVENT STIPEND 2,725.00 1,134.00 135,082.05 0.00 0.00 BUILDING ADMIN VERA EVENT STIPEND 2,725.00 1,134.00 135,082.05 0.00 0.00 BUILDING ADMIN CHAIRPERSONS & 2,4482.00 1,146.00 31,568.45 0.00 0.00 BUILDING ADMIN CHAIRPERSONS & 244.482.00 14,435.55 238,644.55 0.00 0.00 BUILDING ADMIN CHAIRPERSONS & 274,250.00 14,435.55 238,644.55 0.00 0.00 0.00 BUILDING ADMIN CHAIRPERSONS & 274,250.00 14,435.55 238,644.55 0.00 0.00 0.00 BUILDING ADMIN CHAIRPERSONS & 274,56.00 14,435.55 238,644.55 0.00 0.00 0.00	A 2020.150-04-0000	BUILDING ADMIN PRINCIPAL & ASSISTANT - WES	322,931.00	-1,454.42	321,476.58	321,476.58	0.00	0.00
UILDING ADMIN PERINCIPAL & ASSISTANT- 517,406.00 4,900.00 522,306.00 522,227.18 0.00 BUILDING ADMIN WSA EVENT STIPEND 2,775.00 2,775.00 2,756.00 0.000 0.000 0.00 BUILDING ADMIN WSA EVENT STIPEND 2,775.00 2,755.00 2,755.00 2,756.00 0.000 0.00 BUILDING ADMIN CHAIRPERSONS & 9,442.00 8,156.00 102.638.00 126.637.73 0.00 BUILDING ADMIN CHAIRPERSONS & 9,442.00 8,156.00 102.638.00 126.637.73 0.00 BUILDING ADMIN CHAIRPERSONS & 2,442.00 14,435.55 289.694.55 0.00 0.00 BUILDING ADMIN CHAIRPERSONS & 274.259.00 19,571.00 366.963.05 365.962.73 0.00 BUILDING ADMIN CHAIRPERSONS & 274.259.00 14,435.55 289.694.55 0.00 0.00 BUILDING ADMIN CHAIRPERSONS & 377.292.00 19,571.00 366.963.05 365.962.73 0.00 BUILDING ADMIN CHAIRPERSONS & 274.259.00 14,435.55 289.645.55 0.00 0.00 0.00	A 2020.150-05-0000	BUILDING ADMIN PRINCIPAL & ASSISTANT - WMS	357,909.00	-14,400.00	343,509.00	343,482.37	0.00	26.63
BUILDING ADMIN WGA EVENT STIPEND 2.725.00 -2.725.00 0.00 0.00 0.00 0.00 DULLDING ADMIN CHAIRPERSONS & 123,990:00 11,184.00 135,083:00 135,083:05 0.00 0.00 DULLDING ADMIN CHAIRPERSONS & 123,990:00 11,184.00 135,083:00 135,082:35 0.00 DIRECTORS - MES BULLDING ADMIN CHAIRPERSONS & 234,643:55 243,164.32 243,164.32 0.00 BULLDING ADMIN CHAIRPERSONS & 274,259.00 19,532.32 243,164.32 243,164.32 0.00 BULLDING ADMIN CHAIRPERSONS & 274,259.00 14,435.55 288,684.55 288,684.55 0.00 BULDING ADMIN CHAIRPERSONS & 274,259.00 14,435.55 288,684.55 288,684.55 0.00 BULDING ADMIN CHAIRPERSONS & 274,259.00 14,435.55 288,684.55 288,684.55 0.00 BULDING ADMIN CHAIRPERSONS & 274,250.00 14,435.55 288,684.55 288,684.55 0.00 BULDING ADMIN CHAIRPERSONS & 0.00 0.00 0.00 0.00 0.00 0.00 <td< td=""><td>A 2020.150-06-0000</td><td>BUILDING ADMIN PRINCIPAL & ASSISTANT - WHS</td><td>517,406.00</td><td>4,900.00</td><td>522,306.00</td><td>522,292.18</td><td>00.0</td><td>13.82</td></td<>	A 2020.150-06-0000	BUILDING ADMIN PRINCIPAL & ASSISTANT - WHS	517,406.00	4,900.00	522,306.00	522,292.18	00.0	13.82
BULLDING ADMIN CHAIRPERSONS & 123.093.00 11,184.00 136.093.00 136,092.95 0.00 BULLDING ADMIN CHAIRPERSONS & 94,482.00 8,156.00 102,633.00 102,633.00 102,637.73 0.00 BULLDING ADMIN CHAIRPERSONS & 94,482.00 8,156.00 102,633.00 102,633.00 102,633.73 0.00 BULLDING ADMIN CHAIRPERSONS & 274,259.00 14,435.55 243,164.32 243,164.32 0.00 BULLDING ADMIN CHAIRPERSONS & 377,292.00 14,435.55 288,694.55 0.00 0.00 BULLDING ADMIN CHAIRPERSONS & 377,292.00 14,415.00 396,963.00 386,962.73 0.00 BULLDING ADMIN CHAIRPERSONS & 377,292.00 14,415.00 396,963.00 366,962.73 0.00 BULLDING ADMIN CHAIRPERSONS & 377,292.00 14,415.01 396,963.00 396,963.73 0.00 BULLDING ADMIN CHAIRPERSONS & 0.00 0.00 0.00 0.00 0.00 BULLDING ADMIN CHAIRPERSONS & 14,175.01 14,116.01 36,663.01 165,965.03 0.00 BULLDING ADM	A 2020.152-07-0000	BUILDING ADMIN WSA EVENT STIPEND	2,725.00	-2,725.00	00.0	0.00	00.0	0.00
BUILDING ADMIN CHAIRPERSONS & 94.482.00 8,156.00 102,637.73 0.00 BUILDING ADMIN CHAIRPERSONS & 233,632.00 19,532.32 243,164.32 243,164.32 0.00 BUILDING ADMIN CHAIRPERSONS & 223,632.00 19,532.32 243,164.32 243,164.32 0.00 BUILDING ADMIN CHAIRPERSONS & 277,292.00 19,671.00 396,963.00 396,964.55 0.00 BUILDING ADMIN CHAIRPERSONS & 277,292.00 19,671.00 396,963.00 396,962.73 0.00 BUILDING ADMIN CHAIRPERSONS & 77,292.00 19,671.00 396,963.00 396,962.73 0.00 BUILDING ADMIN CHAIRPERSONS & 0.00 0.00 0.00 0.00 0.00 BUILDING ADMIN NON-INSTRUCTIONAL 41,753.00 14,115.07 55,838.07 55,532.57 0.00 BUILDING ADMIN NON-INSTRUCTIONAL 41,723.00 14,115.07 55,638.07 105,905.03 0.00 BUILDING ADMIN NON-INSTRUCTIONAL 104,839.00 51,807.10 165,905.03 0.00 0.00 BUILDING ADMIN NON-INSTRUCTIONAL 104,839.00 51,807.70 </td <td>A 2020.158-01-0000</td> <td>BUILDING ADMIN CHAIRPERSONS & DIRECTORS - FL</td> <td>123,909.00</td> <td>11,184.00</td> <td>135,093.00</td> <td>135,092.95</td> <td>0.00</td> <td>0.05</td>	A 2020.158-01-0000	BUILDING ADMIN CHAIRPERSONS & DIRECTORS - FL	123,909.00	11,184.00	135,093.00	135,092.95	0.00	0.05
BUILDING ADMIN CHAIRPERSONS & 23,532.00 19,532.32 243,164.32 243,164.32 0.00 BUILDING ADMIN CHAIRPERSONS & 274,259.00 14,435.55 288,694.55 288,694.55 0.00 BUILDING ADMIN CHAIRPERSONS & 274,259.00 14,435.55 288,694.55 288,694.55 0.00 BUILDING ADMIN CHAIRPERSONS & 277,292.00 19,671.00 396,963.00 396,962.73 0.00 BUILDING ADMIN CHAIRPERSONS & 0.00 0.00 0.00 0.00 0.00 BUILDING ADMIN CHAIRPERSONS & 0.00 0.00 0.00 0.00 0.00 BUILDING ADMIN CHAIRPERSONS & 0.00 0.00 0.00 0.00 0.00 BUILDING ADMIN NON-INSTRUCTIONAL 41,723.00 14,115.07 55.838.07 55.532.57 0.00 BUILDING ADMIN NON-INSTRUCTIONAL 104,339.00 6,149.11 110,988.11 110,987.31 0.00 BULDING ADMIN NON-INSTRUCTIONAL 104,339.00 51,807.00 158,247.00 156,532.57 0.00 BULDING ADMIN NON-INSTRUCTIONAL 104,339.03 24,790 <t< td=""><td>A 2020.158-02-0000</td><td>BUILDING ADMIN CHAIRPERSONS & DIRECTORS - MES</td><td>94,482.00</td><td>8,156.00</td><td>102,638.00</td><td>102,637.73</td><td>0.00</td><td>0.27</td></t<>	A 2020.158-02-0000	BUILDING ADMIN CHAIRPERSONS & DIRECTORS - MES	94,482.00	8,156.00	102,638.00	102,637.73	0.00	0.27
BUILDING ADMIN CHAIRPERSONS & 274,259.00 14,435.55 288,694.55 288,694.55 0.00 BUILDING ADMIN CHAIRPERSONS & 377,292.00 19,671.100 396,963.00 396,962.73 0.00 BUILDING ADMIN CHAIRPERSONS & 377,292.00 19,671.100 396,963.00 396,962.73 0.00 BUILDING ADMIN CHAIRPERSONS & 0.00 0.00 0.00 0.00 0.00 0.00 BUILDING ADMIN CHAIRPERSONS & 0.14,115.07 56,838.07 55,532.57 0.00 0.00 BUILDING ADMIN NON-INSTRUCTIONAL 41,723.00 14,115.07 56,838.07 55,532.57 0.00 BUILDING ADMIN NON-INSTRUCTIONAL 104,830.00 6,149.11 110,987.91 0.00 BUILDING ADMIN NON-INSTRUCTIONAL 81,108.00 24,797.03 105,905.03 105,905.03 0.00 BUILDING ADMIN NON-INSTRUCTIONAL 81,108.00 51,807.00 158,247.00 158,361.47 0.00 BUILDING ADMIN NON-INSTRUCTIONAL 106,405.00 114,385.93 233,672.93 232,476.83 0.00 BUILDING ADMIN NON-INSTRUCTIONAL 106,40	A 2020.158-04-0000	BUILDING ADMIN CHAIRPERSONS & DIRECTORS - WES	223,632.00	19,532.32	243,164.32	243,164.32	0.00	0.00
BUILDING ADMIN CHAIRPERSONS & DIRECTORS - WHS 377,292.00 19,671.00 396,963.00 396,962.73 0.00 DIRECTORS - WHS 0.00 0.00 0.00 0.00 0.00 0.00 0.00 BUILDING ADMIN CHAIRPERSONS & DIRECTORS 0.00 0.00 0.00 0.00 0.00 0.00 BUILDING ADMIN CHAIRPERSONS & DIRECTORS 0.14,115.07 55,838.07 55,532.57 0.00 BUILDING ADMIN NON-INSTRUCTIONAL 104,839.00 6,149.11 110,988.11 110,987.91 0.00 BUILDING ADMIN NON-INSTRUCTIONAL 81,108.00 24,797.03 105,905.03 105,905.03 0.00 BUILDING ADMIN NON-INSTRUCTIONAL 81,108.00 24,797.03 105,905.03 0.00 0.00 BUILDING ADMIN NON-INSTRUCTIONAL 106,440.00 51,807.00 158,247.00 156,351.47 0.00 BUILDING ADMIN NON-INSTRUCTIONAL 106,440.00 51,807.00 158,247.00 156,351.47 0.00 BUILDING ADMIN NON-INSTRUCTIONAL 219,287.00 158,247.00 158,247.68 0.00 BUILDING ADMIN NON-INSTRUCTIONAL	A 2020.158-05-0000	BUILDING ADMIN CHAIRPERSONS & DIRECTORS - WMS	274,259.00	14,435,55	288,694.55	288,694.55	0.00	0.00
BUILDING ADMIN CHAIRPERSONS & 0.00	A 2020.158-06-0000	BUILDING ADMIN CHAIRPERSONS & DIRECTORS - WHS	377,292.00	19,671.00	396,963.00	396,962.73	0.0	0.27
BUILDING ADMIN NON-INSTRUCTIONAL 41,723.00 14,115.07 55,833.07 55,532.57 0.00 SALARIES - FL BUILDING ADMIN NON-INSTRUCTIONAL 104,839.00 6,149.11 110,988.11 110,987.91 0.00 SULARIES - MES SALARIES - MES 104,839.00 6,149.11 110,988.11 110,987.91 0.00 BUILDING ADMIN NON-INSTRUCTIONAL 81,108.00 24,797.03 105,905.03 105,905.03 0.00 SALARIES - WES BUILDING ADMIN NON-INSTRUCTIONAL 106,440.00 51,807.00 158,247.00 156,351.47 0.00 SALARIES - WMS BUILDING ADMIN NON-INSTRUCTIONAL 219,287.00 14,385.93 233,672.93 232,476.83 0.00 BUILDING ADMIN NON-INSTRUCTIONAL 219,287.00 14,385.93 233,672.93 232,476.83 0.00 SALARIES - WMS BUILDING ADMIN NON-INSTRUCTIONAL 219,287.00 14,385.93 233,672.93 232,476.83 0.00 SALARIES - WMS BUILDING ADMIN NON-INSTRUCTIONAL 219,287.90 14,385.93 232,476.83 0.00 BUILDING ADMIN NON-INSTRUCTIONAL 0.00	A 2020 158-07-0000	BUILDING ADMIN CHAIRPERSONS & DIRECTORS	0.00	0.00	0.00	0.00	00.0	0.00
BUILDING ADMIN NON-INSTRUCTIONAL 104,839.00 6,149.11 110,988.11 110,987.91 0.00 SALARIES - MES BUILDING ADMIN NON-INSTRUCTIONAL 81,108.00 24,797.03 105,905.03 0.00 0.00 BUILDING ADMIN NON-INSTRUCTIONAL 81,108.00 24,797.03 105,905.03 105,905.03 0.00 BUILDING ADMIN NON-INSTRUCTIONAL 81,108.00 51,807.00 51,807.00 158,247.00 156,351.47 0.00 BUILDING ADMIN NON-INSTRUCTIONAL 219,287.00 51,807.00 51,807.00 158,247.00 156,351.47 0.00 BUILDING ADMIN NON-INSTRUCTIONAL 219,287.00 14,385.93 233,672.93 232,476.83 0.00 SALARIES - WMS 201LDING ADMIN NON-INSTRUCTIONAL 219,287.00 14,385.93 233,672.93 232,476.83 0.00 BUILDING ADMIN NON-INSTRUCTIONAL 219,287.00 722.63 714.35 0.00 BUILDING ADMIN NON-INSTRUCTIONAL 0.00 0.00 0.00 0.00 BUILDING ADMIN NON-INSTRUCTIONAL 14,385.93 233,672.93 232,476.83 0.00 BUI	A 2020.160-01-0000	BUILDING ADMIN NON-INSTRUCTIONAL SALARIES - FL	41,723.00	14,115.07	55,838.07	55,532.57	0.00	305.50
BUILDING ADMIN NON-INSTRUCTIONAL 81,108.00 24,797.03 105,905.03 105,905.03 0.00 SALARIES - WES BUILDING ADMIN NON-INSTRUCTIONAL 106,440.00 51,807.00 158,247.00 156,351.47 0.00 BUILDING ADMIN NON-INSTRUCTIONAL 106,440.00 51,807.00 158,247.00 156,351.47 0.00 BUILDING ADMIN NON-INSTRUCTIONAL 219,287.00 14,385.93 233,672.93 232,476.83 0.00 BUILDING ADMIN NON-INSTRUCTIONAL 219,287.00 14,385.93 233,672.93 232,476.83 0.00 BUILDING ADMIN NON-INSTRUCTIONAL 0.00 722.63 722.63 -114.35 0.00 BUILDING ADMIN NON-INSTRUCTIONAL 0.00 0.00 722.63 -114.35 0.00 BUILDING ADMIN CLERICAL OVERTIME 0.00 0.00 722.63 -114.35 0.00 BUILDING ADMIN CLERICAL OVERTIME 1,000.00 3,600.19 4,600.19 2,510.09 0.00	A 2020.160-02-0000	BUILDING ADMIN NON-INSTRUCTIONAL SALARIES - MES	104,839.00	6,149.11	110,988.11	110,987.91	0.00	0.20
BUILDING ADMIN NON-INSTRUCTIONAL 106,440.00 51,807.00 158,247.00 156,351.47 0.00 SALARIES - WMS SALARIES - WMS 219,287.00 14,385.93 233,672.93 232,476.83 0.00 BUILDING ADMIN NON-INSTRUCTIONAL 219,287.00 14,385.93 233,672.93 232,476.83 0.00 BUILDING ADMIN NON-INSTRUCTIONAL 0.00 722.63 722.63 214.35 0.00 BUILDING ADMIN NON-INSTRUCTIONAL 0.00 722.63 722.63 -114.35 0.00 BUILDING ADMIN NON-INSTRUCTIONAL 0.00 0.00 722.63 -114.35 0.00 BUILDING ADMIN NON-INSTRUCTIONAL 0.00 3.600.19 4.600.19 2.510.09 0.00	A 2020.160-04-0000	BUILDING ADMIN NON-INSTRUCTIONAL SALARIES - WES	81,108.00	24,797.03	105,905.03	105,905.03	0.00	0.00
BUILDING ADMIN NON-INSTRUCTIONAL 219,287.00 14,385.93 233,672.93 232,476.83 0.00 SALARIES - WHS 0.00 722.63 722.63 714.35 0.00 BUILDING ADMIN NON-INSTRUCTIONAL 0.00 722.63 722.63 -114.35 0.00 BUILDING ADMIN NON-INSTRUCTIONAL 0.00 0.00 722.63 722.63 -114.35 0.00 BUILDING ADMIN CLERICAL OVERTIME 0.00 3,600.19 4,600.19 2,510.09 0.00	<u>A 2020.160-05-0000</u>	BUILDING ADMIN NON-INSTRUCTIONAL SALARIES - WMS	106,440.00	51,807.00	158,247.00	156,351.47	0.00	1,895.53
BUILDING ADMIN NON-INSTRUCTIONAL 0.00 722.63 -114.35 0.00 SALARIES 0.00 0.00 0.00 0.00 0.00 0.00 BUILDING ADMIN CLERICAL OVERTIME 0.00 </td <td>A 2020.160-06-0000</td> <td>BUILDING ADMIN NON-INSTRUCTIONAL SALARIES - WHS</td> <td>219,287.00</td> <td>14,385.93</td> <td>233,672.93</td> <td>232,476.83</td> <td>00.0</td> <td>1,196.10</td>	A 2020.160-06-0000	BUILDING ADMIN NON-INSTRUCTIONAL SALARIES - WHS	219,287.00	14,385.93	233,672.93	232,476.83	00.0	1,196.10
BUILDING ADMIN CLERICAL OVERTIME 0.00 0.00 0.00 0.00 0.00 0.00 0.00 0.00 0.00 0.00 0.00 0.00 0.00 0.00 0.00 0.00 0.00 2,610.09 0.00 2,09	A 2020.160-07-0000	BUILDING ADMIN NON-INSTRUCTIONAL SALARIES	0.00	722.63	722.63	-114.35	0.00	836.98
BUILDING ADMIN CLERICAL OVERTIME 1,000.00 3,600.19 4,600.19 2,510.09 0.00	A 2020.164-07-0000	BUILDING ADMIN CLERICAL OVERTIME	00.0	00.00	0.00	00.00	00.00	00.00
	A 2020.164-07-0053	BUILDING ADMIN CLERICAL OVERTIME	1,000.00	3,600.19	4,600.19	2,510.09	00.00	2,090.10

SOCES	
assau E	
ite at N	
FSD ons	
AGH UF	
WANT/	



Account	Description	Budget	Adjustments	Adj. Budget	Expensed	Encumbered	Available
A 2020.169-07-0054	BUILDING ADMIN CLERICAL SUBSTITUTES	17,000.00	16,192.50	33,192.50	33,192.50	0.00	0.00
A 2020.400-04-0000	BUILDING ADMIN CONTRACTUAL - WES	800.00	0.00	800.00	656.00	0.00	144.00
A 2020.400-05-0000	BUILDING ADMIN CONTRACTUAL - WMS	350.00	500.00	850.00	589.00	0.00	261.00
A 2020.400-06-0000	BUILDING ADMIN CONTRACTUAL - WHS	300.00	0.00	300.00	270.00	0.00	30.00
A 2020.450-01-0000	BUILDING ADMIN SUPPLIES - FL	1,000.00	121.65	1,121.65	1,103.12	0.00	18.53
A 2020.450-02-0000	BUILDING ADMIN SUPPLIES - MES	550.00	-400.00	150.00	0.00	0.00	150.00
A 2020.450-04-0000	BUILDING ADMIN SUPPLIES - WES	2,000.00	-300.00	1,700.00	1,582.24	00.00	117.76
A 2020.450-05-0000	BUILDING ADMIN SUPPLIES - WMS	2,000.00	-1,500.00	500.00	349.99	00.00	150.01
A 2020.450-06-0000	BUILDING ADMIN SUPPLIES - WHS	9,617.00	710.36	10,327.36	10,284.37	00.00	42.99
A 2020.450-07-0052	BUILDING ADMIN SECURITY SUPPLIES	600.00	0.00	600.00	597.67	0.00	2.33
2020	BUILDING ADMINISTRATION *	3,232,093.00	188,637.92	3,420,730.92	3,413,448.73	0.00	7,282.19
A 2021.150-07-0000	SPECIAL ED ADMIN CSE CHAIRPERSON & ASST SALARIES	190,000.00	159,134.00	349,134.00	349,133.36	0.00	0.64
A 2021.160-07-0000	SPECIAL ED ADMIN CLERICAL SALARIES	189,737.00	-39,396.37	150,340.63	149,913.89	00.0	426.74
A 2021.164-07-0053	SPECIAL ED ADMIN CLERICAL OVERTIME	5,000.00	8,000.00	13,000.00	9,345.61	0.00	3,654.39
A 2021.164-07-0054	SPECIAL ED ADMIN SUBSTITUTE CLERICAL	0.00	2,055.39	2,055.39	2,055.39	0.00	0.00
A 2021.450-07-0000	SPECIAL ED ADMIN MATERIALS & SUPPLIES	2,500.00	0.00	2,500.00	301.54	00'0	2,198,46
2021	SPECIAL ED ADMIN *	387,237.00	129,793.02	517,030.02	510,749.79	0.00	6,280.23
A 2060.150-07-0000	STAFF DEVEL-TEACHER LEADERSHIP PROGS	30,000.00	-17,000.00	13,000.00	13,000.00	0.00	0.00
A 2060.404-07-0000	PLANNING STAFF DEVELOPMENT DISTRICT PROGRAMS	20,500.00	-13,800.00	6,700.00	5,877.71	0.00	822.29
A 2060.450-07-0000	PLANNING MATERIAL & SUPPLIES	1,500.00	-750.00	750.00	333.03	0.0	416.97
2060	* *	52,000.00	-31,550.00	20,450.00	19,210.74	0.00	1,239.26
A 2070.150-07-0000	INSERVICE TEACHER PAYMENTS	0.00	67,157.70	67,157.70	67,157.70	0.00	0.00
A 2070.400-07-0000	INSERVICE TRAINING CONTRACTUAL	75,000.00	-25,400.00	49,600.00	47,973.81	88.00	1,538.19
A 2070.490-07-3013	BOCES - PROFESSIONAL DEVELOPMENT	75,000.00	17,619.00	92,619.00	56,471.25	00.0	36,147.75
2070	INSERVICE TRAINING-INSTRUCTION *	150,000.00	59,376.70	209,376.70	171,602.76	88.00	37,685.94
20	CENTRAL & BUILDING ADMIN, PROF DEVELOPMENT	4,124,162.00	250,205.64	4,374,367.64	4,319,202.86	88.00	55,076.78
A 2110.120-01-0000	GEN ED TEACHER SALARIES SPECIALS - FL	394,383,00	624,277.53	1,018,660.53	1,018,660.18	0.00	0.35
A 2110.120-01-1003	GEN ED TEACHER SALARIES K-3 - FL	1,197,636.00	152,749.00	1,350,385.00	1,350,385.00	0.00	0.00
A 2110.120-01-1006	GEN ED TEACHER SALARIES SUPPORTIVE ED - FL	660,157.00	-659,281.00	876.00	0.00	00.0	876.00
A 2110.120-01-4006	GEN ED TEACHER SALARIES 4-6 - FL	580,195.00	68,526,00	648,721.00	648,421.54	0.00	299.46
09/13/2023 08:30 AM						Page	Je 7/32

BOCES	
Nassau	
onsite at	
UFSD o	
WANTAGH	



(-	
	NA N		

A 2110.120-02-0000 A 2110.120-02-1003							
A 2110.120-02-1003	GEN ED TEACHER SALARIES SPECIALS - MES	236,743,00	304,693.00	541,436.00	540,776.57	0.00	659,43
	GEN ED TEACHER SALARIES K-3 - MES	681,134.00	269,943.90	951,077.90	950,661.52	00.0	416.38
<u>A 2110.120-02-1006</u>	GEN ED TEACHER SALARIES SUPPORTIVE ED - MES	- 301,906.00	-301,906.00	0.0	0.00	00.0	0.00
A 2110.120-02-4006	GEN ED TEACHER SALARIES 4-6 - MES	658,312.00	-229,520.00	428,792.00	428,792.00	00.0	00.00
A 2110.120-04-0000	GEN ED TEACHER SALARIES SPECIALS - WES	753,062.00	718,694.15	1,471,756.15	1,470,292.62	0.00	1,463.53
A 2110.120-04-1003	GEN ED TEACHER SALARIES K-3 - WES	2,580,297.00	-276,138.00	2,304,159.00	2,303,437.00	00.0	722.00
<u>A 2110.120-04-1006</u>	GEN ED TEACHER SALARIES SUPPORTIVE ED - WES	658,538.00	-654,957.00	3,581.00	2,922.50	00.0	658,50
A 2110.120-04-4006	GEN ED TEACHER SALARIES 4-6 - WES	1,116,695.00	-186,173.00	930,522.00	930,522.00	00.0	0.00
A 2110.120-05-4006	GEN ED TEACHER SALARIES 6TH GRADE - WMS	991,257.00	62,419.00	1,053,676.00	1,053,552.00	0.00	124.00
A 2110.120-07-0000	GEN ED TEACHER SALARIES	401,000.00	-380,300.00	20,700.00	0.00	00.0	20,700.00
A 2110.120-07-0020	GEN ED TEACHER SALARIES HORIZON PROGRAM	56,827.00	0.00	56,827.00	56,827.00	0.00	0.00
A 2110.130-05-0000	GEN ED TEACHER SALARIES 7-8 - WMS	5,089,561.00	-7,422.23	5,082,138.77	5,080,783.87	00.0	1,354.90
A 2110.130-06-0000	GEN ED TEACHER SALARIES 9-12 - WHS	7,507,582.00	-206,079.42	7,301,502.58	7,301,462.24	00.00	40.34
A 2110.130-06-0026	GEN ED DRIVER'S ED SALARIES	864.00	1,248.00	2,112.00	1,776.00	00'0	336.00
A 2110.130-09-0000	TEACHER SALARIES 7-12	0.00	0.00	0.00	0.00	0.00	0.00
A 2110.131-06-0000	GEN ED DETENTION SUPERVISOR - WHS	10,301.00	0.00	10,301.00	0.00	0.00	10,301.00
A 2110.140-07-0054	GEN ED PER DIEM SUBSTITUTES	397,500.00	217,439.05	614,939.05	614,939.05	0.00	0.00
A 2110.141-07-0053	GEN ED PREP COVERAGE	65,000.00	-32,825.00	32,175.00	32,175.00	0.00	0.00
<u>A 2110.151-07-0006</u>	GEN ED HOME TUTORING	0.00	0.00	0.00	-400.00	0.00	400.00
<u>A 2110.152-07-0000</u>	GEN ED CURRICULUM WRITING	30,000.00	-5,250.00	24,750.00	24,750.00	0.00	0.00
A 2110.160-07-0000	TEACHER AIDES & MONITORS	0.00	926.35	926.35	191.35	0.00	735.00
A 2110.169-07-0054	SUBSTITUTE TEACHER AIDES/MONITORS	0.00	20,000.00	20,000.00	16,801.89	0.00	3,198.11
A 2110.200-01-0007	GEN ED FURNITURE - MUSIC - FL	12,700.00	-4,587.08	8,112.92	8,112.92	0.00	00.00
A 2110.200-01-0010	GEN ED EQUIPMENT - ART - FL	2,200.00	-2,200.00	0.00	0.00	0.00	0.00
A 2110.200-02-0007	GEN ED FURNITURE - MUSIC - MES	12,300.00	-3,040.13	9,259.87	9,259.87	0.00	0.00
A 2110.200-02-0010	GEN ED EQUIPMENT - ART - MES	2,200.00	-2,200.00	0.00	0.00	0.00	0.00
A 2110.200-04-0000	GEN ED FURNITURE - INSTRUCTIONAL - WES	4,500.00	-1,190.40	3,309.60	3,105.30	0.00	204.30
A 2110.200-04-0007	GEN ED FURNITURE - MUSIC - WES	14,800.00	-224.95	14,575.05	14,223.55	351.50	00.00
A 2110 200-04-0010	GEN ED EQUIPMENT - ART - WES	4,500.00	-4,500.00	0.00	0.00	00.0	0.00

BOCES
t Nassau
onsite a
UFSD
WANTAGH

Account	Description	Budget	Adjustments	Adj. Budget	Expensed	Encumbered	Available
A 2110.200-05-0000	GEN ED FURNITURE - INSTRUCTIONAL - WMS	59,000.00	-9,500,00	49,500.00	49,432.55	0.00	67.45
A 2110.200-05-0007	GEN ED FURNITURE - MUSIC - WMS	19,600.00	6,092.09	25,692.09	21,652.09	1,250.00	2,790.00
A 2110.200-05-0010	GEN ED FURNITURE - ART - WMS	2,000.00	-2,000.00	0.00	0.00	00.00	00.0
A 2110.200-06-0000	GEN ED FURNITURE - INSTRUCTIONAL - WHS	14,000.00	5,185.00	19,185.00	18,576.94	00.0	608,06
A 2110.200-06-0007	GEN ED FURNITURE - MUSIC - WHS	28,250.00	1,360.63	29,610.63	29,610.41	00.0	0.22
A 2110.200-06-0010	GEN ED FURNITURE - ART - WHS	31,000.00	11,280.90	42,280.90	34,200.05	8,080.85	00.0
A 2110.400-01-0007	GEN ED CONTRACTUAL - MUSIC - FL	3,360.00	-538.95	2,821.05	1,734.23	612.00	474.82
A 2110.400-01-0010	GEN ED CONTRACTUAL - ART - FL	280.00	-136.00	144.00	144.00	0.00	00.0
A 2110.400-01-0019	GEN ED CONTRACTUAL - K-5 STEAM - FL	6,000.00	-517.76	5,482.24	5,482.24	0.00	00.00
A 2110.400-02-0000	GEN ED CONTRACTUAL - MES	119.00	0.00	119.00	109.00	00.0	10.00
A 2110.400-02-0007	GEN ED CONTRACTUAL - MUSIC - MES	3,360.00	-745.58	2,614.42	1,944.95	121.00	548.47
A 2110.400-02-0010	GEN ED CONTRACTUAL - ART - MES	280.00	-136.00	144.00	144.00	00.0	00.0
A 2110.400-02-0019	GEN ED CONTRACTUAL - K-5 STEAM - MES	4,850.00	-676.69	4,173.31	4,173.31	00.0	00.0
A 2110.400-04-0000	GEN ED CONTRACTUAL - WES	200.00	0.00	200.00	150.00	00.0	50.00
A 2110.400-04-0007	GEN ED CONTRACTUAL - MUSIC - WES	4,660.00	2,651.77	7,311.77	6,555.77	756.00	00.0
A 2110.400-04-0010	GEN ED CONTRACTUAL - ART - WES	280.00	-136.00	144.00	144.00	0.00	00'0
A 2110.400-04-0019	GEN ED CONTRACTUAL - K-5 STEAM - WES	4,850.00	-1,126.84	3,723.16	3,723.16	0.00	0.00
A 2110.400-05-0007	GEN ED CONTRACTUAL - MUSIC - WMS	7,220.00	-1,500.00	5,720.00	4,840.74	150.00	729.26
A 2110.400-05-0010	GEN ED CONTRACTUAL - ART - WMS	750.00	-526.00	224.00	224.00	0.00	00.00
A 2110.400-05-0011	GEN ED CONTRACTUAL - BUSINESS ED - WMS	0.00	194.95	194.95	105.00	00'0	89.95
<u>A 2110.400-05-0012</u>	Gen ed contractual - English/ela - WMS	175.00	0.00	175.00	107.88	00.0	67.12
A 2110.400-05-0015	GEN ED CONTRACTUAL - FACS - WMS	1,100.00	735.38	1,835.38	967-00	868.38	00.00
A 2110.400-05-0016	GEN ED CONTRACTUAL - MATH - WMS	540.00	0.00	540.00	539.35	0.00	0.65
A 2110.400-05-0017	GEN ED CONTRACTUAL - SCIENCE - WMS	1,000.00	0.00	1,000.00	575.00	0.00	425.00
A 2110.400-05-0027	GEN ED CONTRACTUAL - TECH ED - WMS	3,950.00	0.00	3,950.00	950.00	3,000.00	0.00
<u>A 2110.400-06-0003</u>	GEN ED CONTRACTUAL - WORLD LANGUAGE - WHS	120.00	5.00	125.00	125.00	0.00	0.00
A 2110.400-06-0007	GEN ED CONTRACTUAL - MUSIC - WHS	12,780.00	-1,803.06	10,976.94	10,786.94	190.00	0.00
A 2110.400-06-0010	GEN ED CONTRACTUAL - ART - WHS	4,275.00	2,742.00	7,017.00	4,094.00	2,168.00	755.00
A 2110.400-06-0011	GEN ED CONTRACTUAL - BUSINESS ED - WHS	5,940.00	-1,223.00	4,717.00	4,692.00	0.00	25.00

09/13/2023 08:30 AM

Page

9/32

NUISINN

BOCES
Nassau
onsite at
SH UFSD
WANTAGH



1		-	
	-		

AZ10.400-66.0012 WEN CONTRACTUAL - ENCLISHELA 22000 22000 22000 25000 759.00 759.00 AZ110.400-66.0012 GEN ED CONTRACTUAL - MTH - WHS 1,590.00 -759.00 759.00 779.30 AZ110.400-66.0012 GEN ED CONTRACTUAL - TECH ED - WHS 5,0000 -750.00 8,600.00 5,600.00 <t< th=""><th>Account</th><th>Description</th><th>Budget</th><th>Adjustments</th><th>Adj. Budget</th><th>Expensed</th><th>Encumbered</th><th>Available</th></t<>	Account	Description	Budget	Adjustments	Adj. Budget	Expensed	Encumbered	Available
GEN ED CONTRACTUAL - MATH - WHS 1,50,00 -750,00 780,00 351,00 3 GEN ED CONTRACTUAL - FICH ED - WHS 5,000,00 -750,00 4,550,00 3,51,00 3 GEN ED CONTRACTUAL - PHYS ED 5,000,00 -5,000,00 4,500,00 4,51,00 3,51,00 3 GEN ED CONTRACTUAL - PHYS ED 1,100,00 0,00,00 1,100,00 0,00,00 4,550,00 4,50,00 4,550,00 5,50,50,00 5,50,50,00	A 2110.400-06-0012	GEN ED CONTRACTUAL - ENGLISH/ELA - WHS	320.00	0.00	320.00	45.00	0.00	275.00
GEN ED CONTRACTUAL - SCIENCE - WHS 5,000,00 -750,00 4,250,00 5,160,00 5,160,00	A 2110.400-06-0016	GEN ED CONTRACTUAL - MATH - WHS	1,530.00	-750.00	780.00	779.30	0.00	0.70
GEN ED CONTRACTUAL - TECH ED - WHS 9,015.00 -500.00 8,515.00 5,50.00 4,600.00 3,515.00 GEN ED CONTRACTUAL - PHYS ED 5,50.00 -8,457.00 4,600.00 3,515.00 4,600.00 4,600.00 4,600.00 4,600.00 4,600.00 4,600.00 4,600.00 4,600.00 4,600.00 4,600.00 4,600.00 4,538.00 4,538.00 4,538.00 4,538.00 4,538.00 4,538.00 4,538.00 4,538.00 4,549.08 5,740.00 5,740.00 5,740.00 5,740.00 5,740.00 5,658.47 2,258.47 2,258.47 2,258.47 2,258.47 2,264.47 2,564.47 2,564.47 2,564.47 2,564.47 2,564.47 2,564.47 2,564.47 2,564.47 </td <td>A 2110.400-06-0017</td> <td>GEN ED CONTRACTUAL - SCIENCE - WHS</td> <td>5,000.00</td> <td>-750.00</td> <td>4,250.00</td> <td>3,583.20</td> <td>0.00</td> <td>666.80</td>	A 2110.400-06-0017	GEN ED CONTRACTUAL - SCIENCE - WHS	5,000.00	-750.00	4,250.00	3,583.20	0.00	666.80
GEN ED CONTRACTUAL - PHYS ED 5,500 0 900.00 4,600.00 3 GEN ED CONTRACTUAL - MUSIC 1,100.00 0.00 1,100.00 4,800.00 4,800.00 GEN ED CONTRACTUAL - HORIZONS 12,785 00 -8,457 00 1,380.00 4,338.00 4,100.00 GEN ED CONTRACTUAL - HORIZONS 12,785 00 -8,457 00 1,100.00 4,338.00 4,338.00 4,338.00 GEN ED CONTRACTUAL - CURRICULUM 20,000.00 -1,517,13 18,482.87 13 GEN ED CONTRACTUAL - CURRICULUM 20,000.00 -1,500.00 0.00 1,000.00 GEN ED SUPPLIES - READING - FL 30,000.00 1,131.23 43,303.13 43 GEN ED SUPPLIES - NATH - FL 2,500.00 2,653.59 51,632.95 51 2,264.87 2 GEN ED SUPPLIES - NATH - FL 2,500.00 2,311.62 3,371.162 3,371.162 3,377.162 3,771.62 3,771.62 3,771.62 3,771.62 3,771.62 3,771.62 3,771.62 3,771.62 3,771.62 3,771.62 3,771.62 3,771.62 3,67.40 3,657.40 <t< td=""><td>A 2110.400-06-0027</td><td>GEN ED CONTRACTUAL - TECH ED - WHS</td><td>9,015.00</td><td>-500.00</td><td>8,515.00</td><td>5,930.00</td><td>2,000.00</td><td>585.00</td></t<>	A 2110.400-06-0027	GEN ED CONTRACTUAL - TECH ED - WHS	9,015.00	-500.00	8,515.00	5,930.00	2,000.00	585.00
GEN ED CONTRACTUAL - MUSIC 1,100.00 0.00 1,100.00 1,100.00 GEN ED CONTRACTUAL - HORIZONS 12,785.00 -8,457.00 -4,338.00 -4,338.00 GEN ED CONTRACTUAL - HORIZONS 12,795.00 -1,517.13 18,422.87 13. GEN ED CONTRACTUAL - HORIZONS 1,000.00 -1,617.13 18,428.87 13. GEN ED DISTRICT WIDE TRAVEL 50,000.00 -1,503.14 48,40.06 2 GEN ED SUPPLIES - FL 50,000.00 -1,503.14 48,40.06 2 GEN ED SUPPLIES - READING - FL 25,000.00 26,832.56 51,632.95 51 GEN ED SUPPLIES - NUSIC - FL 2,500.00 2,2116.2 3,311.62 2 GEN ED SUPPLIES - MATH - FL 1,500.00 2,214.87 2 2 GEN ED SUPPLIES - MATH - FL 1,500.00 2,214.87 2 2 3,312.23 43,331.23 3 3,457.40 2 2 2 3 7 2 2 2 3 7 3 2 3 3 3 3 3	A 2110.400-07-0005	GEN ED CONTRACTUAL - PHYS ED	5,500.00	-900.00	4,600.00	3,700.00	0.00	00.006
GEN ED CONTRACTUAL-HORIZONS 12,795.00 -8,457.00 4,388.00 4 GEN ED CONTRACTUAL-HORIZONS 12,795.00 -8,457.00 4,388.00 4 GEN ED CONTRACTUAL-HORIZONS 1,000.00 -1,517.13 18,482.87 13 GEN ED CONTRACTUAL-CURRICULUM 20,000.00 -1,509.14 48,490.86 2 GEN ED SUPPLIES - FL 1,000.00 -1,509.14 48,490.86 2 GEN ED SUPPLIES - READING - FL 2,000.00 1,131.23 43,331.23 43 GEN ED SUPPLIES - MENCI- FL 2,000.00 2,66.32.95 51,632.95 51 GEN ED SUPPLIES - MUSIC - FL 1,500.00 2,56.00 2,366.13 2,371.62 3 GEN ED SUPPLIES - MUSIC - FL 1,500.00 2,366.13 3,457.40 3,457.40 3,457.40 3,457.40 3,457.40 3,457.40 3,61.30 4,3331.23 3,711.62 3,711.62 3,711.62 3,711.62 3,711.62 3,711.62 3,711.62 3,711.62 3,711.62 3,711.62 3,711.62 3,711.62 3,711.62 3,711.62 3,711.62 <	A 2110.400-07-0007	GEN ED CONTRACTUAL - MUSIC	1,100.00	0.00	1,100.00	1,100.00	0.00	0.00
GEN ED CONTRACTUAL - CURRICULUM 20,000.00 -1,517.13 18,42.87 13 GEN ED DISTRICT WIDE TRAVEL 1,000.00 -1,509.14 48,490.36 2 GEN ED DISTRICT WIDE TRAVEL 50,000.00 -1,509.14 48,490.36 2 SECONDARY GEN ED SUPPLIES - FL 42,200.00 1,131.23 43,331.23 43 GEN ED SUPPLIES - FL 25,000.00 26,532.65 51,632.96 51 2 GEN ED SUPPLIES - MUSIC - FL 2,000.00 26,532.65 51,632.96 51 2 GEN ED SUPPLIES - MUSIC - FL 2,000.00 26,532.65 51,632.96 51 2 2 GEN ED SUPPLIES - MUSIC - FL 1,600.00 2,516.74 3,457.40 3 3 3 3 3 3 2 2 2 3 1 2 2 3	A 2110.400-07-0020	GEN ED CONTRACTUAL - HORIZONS PROGRAM	12,795.00	-8,457.00	4,338.00	4,338.00	0.00	0.00
GEN ED DISTRICT WIDE TRAVEL 1,000.00 0.00 1,000.00 1,000.00 1,000.00 2 GEN ED COPIERS ELEMENTARY & 50,000.00 -1,509.14 48,490.86 2 GEN ED SUPPLIES - FL 50,000.00 -1,509.14 48,490.86 2 GEN ED SUPPLIES - MUSIC - FL 2,000.00 2,6632.95 51,632.95 51 GEN ED SUPPLIES - MUSIC - FL 1,500.00 266.32,95 51,632.95 51 GEN ED SUPPLIES - MUSIC - FL 1,500.00 266.32,95 51,632.95 51 GEN ED SUPPLIES - MUSIC - FL 1,500.00 2,6132,95 51,432 3,47,40 3,47,40 3,47,40 3,47,40 3,42,43,94 3,47,40 3,42,43,94	A 2110.402-07-0000	GEN ED CONTRACTUAL - CURRICULUM	20,000.00	-1,517,13	18,482.87	13,332.07	4,309.13	841.67
GEN ED COPIERS ELEMENTARY & 50,000.00 -1,509.14 48,490.86 2 SECONDARY GEN ED SUPPLIES - FL 42,200.00 26,632.95 51,632.95 51 GEN ED SUPPLIES - READING - FL 25,000.00 26,632.95 51,632.95 51 GEN ED SUPPLIES - MUSIC - FL 2,000.00 26,632.95 51,632.95 51 GEN ED SUPPLIES - MUSIC - FL 2,000.00 26,632.95 51,632.95 51 GEN ED SUPPLIES - MUSIC - FL 1,500.00 26,632.95 51,632.95 51 GEN ED SUPPLIES - MUSIC - FL 1,000.00 2,851.39 6,148.61 6 GEN ED SUPPLIES - KEADING - MES 3,000.00 -735.13 2,264.87 2 GEN ED SUPPLIES - KEADING - MES 1,700.00 2,851.39 6,148.61 6 GEN ED SUPPLIES - MES 3,000.00 -735.13 2,256.47 2 GEN ED SUPPLIES - MES 0,000.00 2,457.40 3,457.40 3,457.40 GEN ED SUPPLIES - MES 0,000.00 2,457.40 3,457.40 3,457.40 GEN ED SUPPLIES - MEADING - MES 1,7000.000	A 2110.404-07-0000	GEN ED DISTRICT WIDE TRAVEL	1,000.00	0.00	1,000.00	247.12	0.00	752.88
GEN ED SUPPLIES - FL 42,200,00 1,131,23 43,331,23 43 GEN ED SUPPLIES - READING - FL 25,000,00 26,632,95 51,632,95 51 GEN ED SUPPLIES - MUSIC - FL 25,000,00 26,632,95 51,632,95 51 GEN ED SUPPLIES - MATH - FL 1,500,00 26,632,95 51,632,95 51 GEN ED SUPPLIES - MATH - FL 1,500,00 26,632,95 51,632,95 51 GEN ED SUPPLIES - MATH - FL 1,500,00 26,632,95 51,432,83 1,4192,83 GEN ED SUPPLIES - SCIENCE - FL 1,000,00 2,457,40 3,457,40 <	A 2110.405-07-0000	GEN ED COPIERS ELEMENTARY & SECONDARY	50,000.00	-1,509.14	48,490.86	2,876.79	10,000.00	35,614.07
GEN ED SUPPLIES - READING - FL 25,000.00 26,632.95 51,632.95 51,632.95 51 GEN ED SUPPLIES - MUSIC - FL 2,000.00 268.47 2,258.47 2 2 GEN ED SUPPLIES - MUSIC - FL 1,500.00 268.47 2,258.47 2 2 GEN ED SUPPLIES - MUTH - FL 1,500.00 2,211.62 3,711.62 3,711.62 3 7 2 GEN ED SUPPLIES - SCIENCE - FL 3,000.00 2,457.40 3,457.40 3,457.40 3,457.40 3 3 2 2 2 2 2 3 3 2 2 3 </td <td>A 2110.450-01-0000</td> <td>GEN ED SUPPLIES - FL</td> <td>42,200.00</td> <td>1,131.23</td> <td>43,331.23</td> <td>43,230.51</td> <td>0.00</td> <td>100.72</td>	A 2110.450-01-0000	GEN ED SUPPLIES - FL	42,200.00	1,131.23	43,331.23	43,230.51	0.00	100.72
GEN ED SUPPLIES - MUSIC - FL 2,000.00 258.47 2,258.47 2,268.47 2,268.47 2 GEN ED SUPPLIES - ATT - FL 1,500.00 -80.72 1,419.28 1 GEN ED SUPPLIES - MATH - FL 1,500.00 -2,211.62 3,711.62 3	A 2110.450-01-0004	GEN ED SUPPLIES - READING - FL	25,000.00	26,632.95	51,632.95	51,562.37	00.0	70.58
GEN ED SUPPLIES - ART - FL 1,500.00 -80.72 1,419.28 1 GEN ED SUPPLIES - MATH - FL 1,500.00 -735.13 2,264.87 2 GEN ED SUPPLIES - SCIENCE - FL 3,000.00 -735.13 2,264.87 2 GEN ED SUPPLIES - SCIAL STUDIES - FL 1,0000.00 2,457.40 3,457.40 3 GEN ED SUPPLIES - K-5 STEAM - FL 1,0000.00 2,457.40 3,457.40 3 3 GEN ED SUPPLIES - K-5 STEAM - FL 1,0000.00 2,457.40 3,457.40 3 3 GEN ED SUPPLIES - K-5 STEAM - FL 1,0000.00 -3,851.39 6,148.61 6 GEN ED SUPPLIES - K-5 STEAM - FL 1,0000.00 -3,851.39 6,148.61 6 GEN ED SUPPLIES - K-5 STEAM - MES 5,874.00 28,329.00 34,243.94 34 GEN ED SUPPLIES - MATH - MES 1,7756.00 -0.31 1,724.69 1 1 GEN ED SUPPLIES - MATH - MES 2,415.00 1,491.32 3,923.00 33 35 3 366.32 3 375.53 3 366.32 375.53 3 366.32 375.53 3 36 375.56 5 </td <td>A 2110.450-01-0007</td> <td>GEN ED SUPPLIES - MUSIC - FL</td> <td>2,000.00</td> <td>258.47</td> <td>2,258.47</td> <td>2,258.47</td> <td>0.00</td> <td>0.00</td>	A 2110.450-01-0007	GEN ED SUPPLIES - MUSIC - FL	2,000.00	258.47	2,258.47	2,258.47	0.00	0.00
GEN ED SUPPLIES - MATH - FL 1,500.00 2,211.62 3,711.62 3 GEN ED SUPPLIES - SCIENCE - FL 3,000.00 -735.13 2,264.87 2 GEN ED SUPPLIES - SCIENCE - FL 3,000.00 2,457.40 3,457.40 3 3 GEN ED SUPPLIES - K-5 STEAM - FL 1,000.00 2,457.40 3,457.40 3 3 GEN ED SUPPLIES - MES 0.000 2,851.39 6,148.61 6 GEN ED SUPPLIES - MES 38,929.00 0.00 38,929.00 58,939.31 58,939.31 56,06.30 38,929.31 56,06.30 38,929.31 59,693.31	A 2110.450-01-0010	GEN ED SUPPLIES - ART - FL	1,500.00	-80.72	1,419.28	1,419.28	0.00	00.00
GEN ED SUPPLIES - SCIENCE - FL 3,000.00 -735.13 2,264.87 2 GEN ED SUPPLIES - SOCIAL STUDIES - FL 1,000.00 2,457.40 3,457.40 3 GEN ED SUPPLIES - SOCIAL STUDIES - FL 1,000.00 2,457.40 3,457.40 3 GEN ED SUPPLIES - SOCIAL STUDIES - FL 1,0000.00 -3,851.39 6,148.61 6 GEN ED SUPPLIES - MES 38,929.00 0.00 38,929.00 38,932.00 38,932.00 38,932.00 38,599.00 34,243.94	A 2110.450-01-0016	GEN ED SUPPLIES - MATH - FL	1,500.00	2,211.62	3,711.62	3,684.22	0.00	27.40
GEN ED SUPPLIES - SOCIAL STUDIES - FL 1,000.00 2,457,40 3,457,40 3,457,40 3 GEN ED SUPPLIES - K-5 STEAM - FL 10,000.00 -3,851.39 6,148.61 6 GEN ED SUPPLIES - MES 38,929.00 -0.00 38,929.00 38 GEN ED SUPPLIES - MES 38,929.00 -0.00 38,929.00 38 GEN ED SUPPLIES - MES 5,874,00 28,369.94 34,243.94 34 GEN ED SUPPLIES - MUSIC - MES 5,874,00 28,369.94 34,243.94 34 GEN ED SUPPLIES - MUSIC - MES 1,1725.00 -0.31 1,724.69 1 GEN ED SUPPLIES - MUSIC - MES 2,415.00 1,491.32 3,906.32 3 GEN ED SUPPLIES - MATH - MES 2,415.00 1,491.32 3,906.32 3 GEN ED SUPPLIES - MES 2,416.00 7,906.31 937.53 5 GEN ED SUPPLIES - MES 9,216.00 7,906.31 937.53 5 GEN ED SUPPLIES - WES 5,450.00 2,7306.61 79 79 GEN ED SUPPLIES - MUSIC - WES 5,450.00 2,7306.61 79 79 GEN ED SUPPLIES - MUSIC - WES 2	A 2110.450-01-0017	GEN ED SUPPLIES - SCIENCE - FL	3,000.00	-735.13	2,264.87	2,259.29	0.00	5.58
GEN ED SUPPLIES - K -5 STEAM - FL 10,000.00 -3,851.39 6,148.61 6 GEN ED SUPPLIES - MES 38,929.00 -3,851.39 6,148.61 6 GEN ED SUPPLIES - MES 5,874.00 28,369.94 34,243.94 34 GEN ED SUPPLIES - READING - MES 5,874.00 28,369.94 34,243.94 34 GEN ED SUPPLIES - MUSIC - MES 1,725.00 -0.31 1,724.69 1 GEN ED SUPPLIES - MATH - MES 1,100.00 -50.39 1,049.61 1 GEN ED SUPPLIES - MATH - MES 2,415.00 1,491.32 3,906.32 3 GEN ED SUPPLIES - SCIENCE - MES 2,416.00 -1,062.47 937.53 3 396.32 3 GEN ED SUPPLIES - SCIENCE - MES 2,200.00 -1,062.47 937.53 3 396.32 3 GEN ED SUPPLIES - K-5 STEAM - MES 2,200.00 -1,062.47 937.53 3 396.32 3 3 GEN ED SUPPLIES - K-5 STEAM - MES 2,2450.00 79 5,993.13 85 37.53 3 3 3 3 3 3 3 3 3 3 3 3	A 2110.450-01-0018	GEN ED SUPPLIES - SOCIAL STUDIES - FL	1,000.00	2,457.40	3,457.40	3,457.40	0.00	00.00
GEN ED SUPPLIES - MES 38,929.00 0.00 38,929.00 38 GEN ED SUPPLIES - READING - MES 5,874,00 28,369.94 34,243.94 34 GEN ED SUPPLIES - READING - MES 5,874,00 28,369.94 34,243.94 34 GEN ED SUPPLIES - MUSIC - MES 1,725.00 -0.31 1,724.69 1 GEN ED SUPPLIES - MATH - MES 2,415.00 -0.31 1,724.69 1 GEN ED SUPPLIES - MATH - MES 2,415.00 1,491.32 3,906.32 3 GEN ED SUPPLIES - SCIENCE - MES 2,415.00 1,491.32 3,906.32 3 GEN ED SUPPLIES - SCIENCE - MES 9,216.00 -3,322.79 5,893.21 5 GEN ED SUPPLIES - WUSIC - WES 7,8,000.00 -3,322.79 5,893.21 5 GEN ED SUPPLIES - WUSIC - WES 5,2450.00 2,7306.61 79 79 GEN ED SUPPLIES - MUSIC - WES 5,2450.00 2,7306.61 79 79 GEN ED SUPPLIES - MATH - WES 5,500.00 2,7306.61 79 79 GEN ED SUPPLIES - MATH - WES 5,600.00 2,7306.61 79 79 79 GEN ED SUPPLIES - MATH	A 2110.450-01-0019	GEN ED SUPPLIES - K -5 STEAM - FL	10,000.00	-3,851.39	6,148.61	6,076.93	0.00	71.68
GEN ED SUPPLIES - READING - MES 5,874,00 28,369.94 34,243.94 34 GEN ED SUPPLIES - MUSIC - MES 1,725.00 -0.31 1,724.69 1 GEN ED SUPPLIES - MUSIC - MES 1,725.00 -0.31 1,724.69 1 GEN ED SUPPLIES - MUTH - MES 2,415.00 -60.31 1,724.69 1 GEN ED SUPPLIES - MATH - MES 2,415.00 1,491.32 3,906.32 3 GEN ED SUPPLIES - MATH - MES 2,415.00 1,491.32 3,906.32 3 GEN ED SUPPLIES - SCIENCE - MES 2,000.00 -1,062.47 937.53 3 GEN ED SUPPLIES - SCIENCE - MES 9,216.00 -3,322.79 5,893.13 85 GEN ED SUPPLIES - K-5 STEAM - MES 9,216.00 2,790.61 79 79 GEN ED SUPPLIES - MUSIC - WES 52,450.00 2,7306.61 79 79 GEN ED SUPPLIES - MATH - WES 5,750.00 2,076.30 4,826.30 4 GEN ED SUPPLIES - MATH - WES 2,600.00 -2,076.30 4,833.12 6,383.12 6 GEN ED SUPPLIES - MATH - WES 2,000.00 -3,323.13 6,383.12 6,383.12 6,383.12	A 2110.450-02-0000	GEN ED SUPPLIES - MES	38,929.00	0.00	38,929.00	38,639.30	0.00	289.70
GEN ED SUPPLIES - MUSIC - MES 1,725.00 -0.31 1,724.69 1 GEN ED SUPPLIES - ART - MES 1,100.00 -50.39 1,049.61 1 GEN ED SUPPLIES - ART - MES 2,415.00 1,491.32 3,906.32 3 GEN ED SUPPLIES - MATH - MES 2,415.00 1,491.32 3,906.32 3 GEN ED SUPPLIES - SCIENCE - MES 2,000.00 -1,062.47 937.53 3 GEN ED SUPPLIES - SCIENCE - MES 2,000.00 -1,062.47 937.53 3 GEN ED SUPPLIES - K-5 STEAM - MES 9,216.00 -3,322.79 5,893.21 5 GEN ED SUPPLIES - K-5 STEAM - MES 78,000.00 7,993.13 85 GEN ED SUPPLIES - K-5 STEAM - MES 78,000.00 7,993.13 85 GEN ED SUPPLIES - MUSIC - WES 52,450.00 2,7306.61 79 GEN ED SUPPLIES - MUSIC - WES 2,750.00 2,076.30 4,826.30 4 GEN ED SUPPLIES - MATH - WES 2,600.00 2,076.30 4,826.30 4 GEN ED SUPPLIES - MATH - WES 2,000.00 -2,12.66 2,837.12 6 GEN ED SUPPLIES - MATH - WES 2,000.00 4,383.12	A 2110 450-02-0004	GEN ED SUPPLIES - READING - MES	5,874,00	28,369.94	34,243.94	34,243.54	00.00	0.40
GEN ED SUPPLIES - ART - MES 1,100.00 -50.39 1,049.61 1 GEN ED SUPPLIES - MATH - MES 2,415.00 1,491.32 3,906.32 3 GEN ED SUPPLIES - MATH - MES 2,415.00 1,491.32 3,906.32 3 GEN ED SUPPLIES - SCIENCE - MES 2,000.00 -1,062.47 937.53 3 GEN ED SUPPLIES - K-5 STEAM - MES 9,216.00 -3,322.79 5,893.21 5 GEN ED SUPPLIES - K-5 STEAM - MES 9,216.00 -3,322.79 5,893.21 5 GEN ED SUPPLIES - K-5 STEAM - MES 9,216.00 7,993.13 85 85 GEN ED SUPPLIES - WES 78,000.00 7,993.13 85,993.13 85 GEN ED SUPPLIES - MUSIC - WES 52,450.00 2,750.00 2,076.30 4,826.30 4 GEN ED SUPPLIES - MUSIC - WES 2,750.00 2,076.30 4,826.30 4 2 GEN ED SUPPLIES - MATH - WES 2,000.00 -1,383.12 6,383.12 6 383.12 6 GEN ED SUPPLIES - MATH - WES 2,000.00 -8,566.90 4,333.12 6,383.12 6 733.10 733.10	A 2110.450-02-0007	GEN ED SUPPLIES - MUSIC - MES	1,725.00	-0.31	1,724.69	1,724.69	0.00	0.00
GEN ED SUPPLIES - MATH - MES 2,415.00 1,491.32 3,906.32 3 GEN ED SUPPLIES - SCIENCE - MES 2,000.00 -1,062.47 937.53 3 GEN ED SUPPLIES - SCIENCE - MES 9,216.00 -1,062.47 937.53 5 GEN ED SUPPLIES - K-5 STEAM - MES 9,216.00 -3,322.79 5,893.21 5 GEN ED SUPPLIES - WES 78,000.00 7,993.13 85 85 GEN ED SUPPLIES - WES 52,450.00 27,306.61 79 79 GEN ED SUPPLIES - WES 52,450.00 27,306.61 79 79 GEN ED SUPPLIES - MUSIC - WES 2,750.00 27,306.61 79 79 GEN ED SUPPLIES - MUSIC - WES 2,750.00 2,076.30 4,826.30 4 GEN ED SUPPLIES - MATH - WES 2,000.00 -212.66 2,287.34 2 GEN ED SUPPLIES - MATH - WES 2,000.00 -8,566.90 4,33.12 6 GEN ED SUPPLIES - SCIENCE - WES 9,000.00 -8,566.90 433.10 73.10	A 2110.450-02-0010	GEN ED SUPPLIES - ART - MES	1,100.00	-50.39	1,049.61	1,049.61	0.00	0.00
GEN ED SUPPLIES - SCIENCE - MES 2,000.00 -1,062.47 937.53 GEN ED SUPPLIES - K-5 STEAM - MES 9,216.00 -3,322.79 5,893.21 5 GEN ED SUPPLIES - K-5 STEAM - MES 9,216.00 -3,322.79 5,893.21 5 GEN ED SUPPLIES - WES 78,000.00 7,993.13 85,993.13 85 GEN ED SUPPLIES - WES 52,450.00 7,993.13 85,993.13 85 GEN ED SUPPLIES - MUSIC - WES 52,450.00 27,306.61 79,756.61 79 GEN ED SUPPLIES - MUSIC - WES 2,750.00 27,750.661 79,756.61 79 GEN ED SUPPLIES - MUSIC - WES 2,750.00 2,076.30 4,826.30 4 GEN ED SUPPLIES - MATH - WES 2,000.00 4,383.12 6,383.12 6 GEN ED SUPPLIES - SCIENCE - WES 9,000.00 -8,566.90 433.10	A 2110.450-02-0016	GEN ED SUPPLIES - MATH - MES	2,415.00	1,491.32	3,906.32	3,906.32	0.00	00.00
GEN ED SUPPLIES - K-5 STEAM - MES 9,216.00 -3,322.79 5,893.21 5 GEN ED SUPPLIES - WES 78,000.00 7,993.13 85,993.13 85 GEN ED SUPPLIES - WES 78,000.00 7,993.13 85,993.13 85 GEN ED SUPPLIES - WES 52,450.00 27,306.61 79 79 GEN ED SUPPLIES - MUSIC - WES 52,450.00 27,506.61 79 79 GEN ED SUPPLIES - MUSIC - WES 2,750.00 2,076.30 4,826.30 4 GEN ED SUPPLIES - MUSIC - WES 2,500.00 2,076.30 4,826.30 2 GEN ED SUPPLIES - MATH - WES 2,000.00 4,383.12 6,383.12 6 GEN ED SUPPLIES - SCIENCE - WES 9,000.00 -8,566.90 433.10	A 2110.450-02-0017	GEN ED SUPPLIES - SCIENCE - MES	2,000.00	-1,062.47	937.53	937.53	0.00	00.00
GEN ED SUPPLIES - WES 78,000.00 7,993.13 85,993.13 85 GEN ED SUPPLIES - READING - WES 52,450.00 27,306.61 79,756.61 79 GEN ED SUPPLIES - READING - WES 52,450.00 27,306.61 79,756.61 79 GEN ED SUPPLIES - MUSIC - WES 2,750.00 2,076.30 4,826.30 4 GEN ED SUPPLIES - ART - WES 2,500.00 -212.66 2,287.34 2 GEN ED SUPPLIES - MATH - WES 2,000.00 -4,383.12 6 333.12 6 GEN ED SUPPLIES - SCIENCE - WES 9,000.00 -8,566.90 433.10 433.10 10	A 2110.450-02-0019	GEN ED SUPPLIES - K-5 STEAM - MES	9,216.00	-3,322.79	5,893.21	5,893.21	0.00	0.00
GEN ED SUPPLIES - READING - WES 52,450.00 27,306.61 79,756.61 79 GEN ED SUPPLIES - MUSIC - WES 2,750.00 2,076.30 4,826.30 4 GEN ED SUPPLIES - MUSIC - WES 2,500.00 2,076.30 4,826.30 4 GEN ED SUPPLIES - MATH - WES 2,500.00 -212.66 2,287.34 2 GEN ED SUPPLIES - MATH - WES 2,000.00 4,383.12 6,383.12 6 GEN ED SUPPLIES - SCIENCE - WES 9,000.00 -8,566.90 433.10 13	A 2110.450-04-0000	GEN ED SUPPLIES - WES	78,000.00	7,993.13	85,993.13	85,858.98	0.00	134.15
GEN ED SUPPLIES - MUSIC - WES 2,750.00 2,076.30 4,826.30 4 GEN ED SUPPLIES - ART - WES 2,500.00 -212.66 2,287.34 2 GEN ED SUPPLIES - MATH - WES 2,000.00 4,383.12 6 GEN ED SUPPLIES - MATH - WES 2,000.00 4,383.12 6 GEN ED SUPPLIES - SCIENCE - WES 9,000.00 -8,566.90 433.10	A 2110.450-04-0004	GEN ED SUPPLIES - READING - WES	52,450.00	27,306.61	79,756.61	79,714.61	0.00	42.00
GEN ED SUPPLIES - ART - WES 2,500.00 -212.66 2,287.34 2 GEN ED SUPPLIES - MATH - WES 2,000.00 4,383.12 6 GEN ED SUPPLIES - SCIENCE - WES 9,000.00 -8,566.90 433.10	A 2110 450-04-0007	GEN ED SUPPLIES - MUSIC - WES	2,750.00	2,076.30	4,826.30	4,739.14	52.75	34.41
GEN ED SUPPLIES - MATH - WES 2,000.00 4,383.12 6,383.12 6 GEN ED SUPPLIES - SCIENCE - WES 9,000.00 -8,566.90 433.10	A 2110.450-04-0010	GEN ED SUPPLIES - ART - WES	2,500.00	-212.66	2,287.34	2,287.34	0.00	00.00
GEN ED SUPPLIES - SCIENCE - WES 9,000.00 -8,566.90 433.10	A 2110.450-04-0016	GEN ED SUPPLIES - MATH - WES	2,000.00	4,383.12	6,383.12	6,383.12	0.00	0.00
	A 2110.450-04-0017	GEN ED SUPPLIES - SCIENCE - WES	9,000.00	-8,566.90	433.10	433.10	0.00	00.00
09/13/2023 08:30 AM	09/13/2023 08:30 AM							Page 10/32

NUISIAN

Account	Description	Budget	Adiustments	Adi. Budaet	Expensed	Encumbered	Available
A 2110.450-04-0018	GEN ED SUPPLIES - SOCIAL STUDIES -	1,500.00	-1,049.45	450.55	450.55	00.0	0.00
A 0110 150 01 0010			64 604 V	16 976 97	15 276 21		00 0
A 2110.450-04-0019	GEN ED SUPPLIES - K-5 STEAM - WES	19,500.00	-4,123.73	15,3/0.2/	15,3/6.21	0.00	0.00
A 2110.450-05-0000	GEN ED SUPPLIES - WMS	30,000.00	-4,200.00	25,800.00	23,786.30	0.00	2,013.70
A 2110.450-05-0003	GEN ED SUPPLIES - WORLD LANGUAGE - WMS	2,100,00	-1,000.00	1,100.00	573.09	0.00	526.91
A 2110.450-05-0004	GEN ED SUPPLIES - READING - WMS	4,210.00	1,400.00	5,610.00	5,529.03	0.00	80.97
A 2110.450-05-0007	GEN ED SUPPLIES - MUSIC - WMS	4,200.00	14.44	4,214.44	3,324.85	0.00	889.59
A 2110.450-05-0010	GEN ED SUPPLIES - ART - WMS	17,000.00	7,538.33	24,538.33	23,757.42	0.00	780.91
A 2110.450-05-0011	GEN ED SUPPLIES - BUSINESS ED - WMS	3,100.00	-2,149.72	950.28	950.28	0.00	0,00
<u>A 2110.450-05-0012</u>	GEN ED SUPPLIES - ENGLISH/ELA - WMS	3,000.00	0.00	3,000.00	2,621.28	0.00	378.72
A 2110.450-05-0015	GEN ED SUPPLIES - FACS - WMS	7,700.00	335.76	8,035.76	7,786.14	0.00	249.62
A 2110.450-05-0016	GEN ED SUPPLIES - MATH - WMS	2,110.00	00'0	2,110.00	2,000.62	0.00	109.38
A 2110.450-05-0017	GEN ED SUPPLIES - SCIENCE - WMS	12,500.00	295.00	12,795.00	12,793.87	0.00	1.13
A 2110.450-05-0018	GEN ED SUPPLIES - SOCIAL STUDIES - WMS	2,667.00	-2,451.63	215.37	215.37	0.00	00.0
A 2110.450-05-0027	GEN ED SUPPLIES - TECH ED - WMS	3,260.00	500.00	3,760.00	3,698.90	0.00	61.10
A 2110.450-06-0000	GEN ED SUPPLIES - WHS	42,146.00	15,997.09	58,143.09	58,089.47	53.62	0.00
A 2110 450-06-0003	GEN ED SUPPLIES - WORLD LANGUAGE - WHS	2,650.00	-5,00	2,645.00	1,716.85	0.00	928.15
A 2110.450-06-0004	GEN ED SUPPLIES - READING - WHS	1,409.00	-50.00	1,359.00	1,353.73	0.00	5.27
A 2110.450-06-0007	GEN ED SUPPLIES - MUSIC - WHS	9,450.00	-1,202.00	8,248.00	7,359.03	0.00	888.97
A 2110.450-06-0010	GEN ED SUPPLIES - ART - WHS	20,000.00	4,995.81	24,995.81	17,936.60	6,401.36	657.85
A 2110.450-06-0011	GEN ED SUPPLIES - BUSINESS ED - WHS	2,350.00	-770.78	1,579.22	1,579.22	0.00	0.00
A 2110.450-06-0012	GEN ED SUPPLIES - ENGLISH/ELA - WHS	2,572.00	1,155.44	3,727.44	3,035.27	0.00	692.17
A 2110 450-06-0015	GEN ED SUPPLIES - FACS - WHS	10,200.00	-735.38	9,464.62	9,337.09	0.00	127.53
A 2110.450-06-0016	GEN ED SUPPLIES - MATH - WHS	10,700.00	4,000.00	14,700,00	14,516.73	0.00	183.27
A 2110.450-06-0017	GEN ED SUPPLIES - SCIENCE - WHS	19,315.00	0.00	19,315.00	18,620.35	0.00	694.65
A 2110.450-06-0018	GEN ED SUPPLIES - SOCIAL STUDIES - WHS	1,741.00	-1,135.91	605.09	605.09	00.0	0.00
A 2110.450-06-0027	GEN ED SUPPLIES - TECH ED - WHS	8,520,00	0.00	8,520.00	7,966.69	0.00	553.31
A 2110.450-07-0000	GEN ED TESTING SUPPLIES	1,500.00	-785.55	714.45	0.00	0.00	714.45
A 2110.450-07-0003	GEN ED SUPPLIES - WORLD LANGUAGE	3,400.00	-2,100.00	1,300.00	19.56	0.00	1,280.44
A 2110.450-07-0005	GEN ED SUPPLIES - PHYS ED	4,725.00	0.00	4,725.00	4,109.72	235.02	380.26
A 2110.450-07-0020	GEN ED SUPPLIES - HORIZON PROGRAM	12,188.00	3,801.87	15,989.87	15,629.79	00.0	360.08
09/13/2023 08:30 AM						Page	le 11/32

WANTAGH UFSD onsite at Nassau BOCES

Appropriation Status Detail Report By Function From 7/1/2022 To 6/30/2023

Description	Budget	Budget Adjustments	Adj. Bı
GEN ED SUPPLIES - SCIENCE - WMS	5,000.00	205.00	5,21
GEN ED PRINTING SUPPLIES	5,000,00	-5,000.00	
GEN ED TEXTBOOKS - READING - FL	9,000.00	4,380.97	13,3
GEN ED TEXTBOOKS - READING - MES	3,963.00	7,411.43	11,3
GEN ED TEXTBOOKS - MATH - MES	805.00	-805.00	
GEN ED TEXTBOOKS - SCIENCE - MES	16,918.00	-4,666.64	12,2
GEN ED TEXTBOOKS - SOCIAL STUDIES - MES	7,038.00	-6,562.85	4

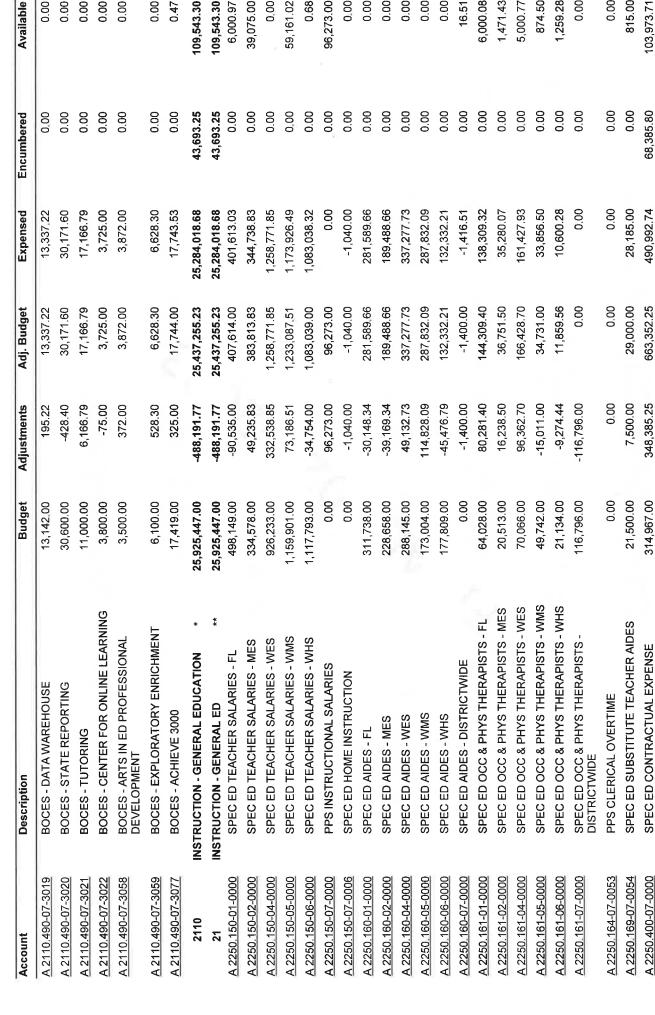
Account	Description	Budget	Adjustments	Adj. Budget	Expensed	Encumbered	Available
A 2110 451-05-0017	GEN ED SUPPLIES - SCIENCE - WMS	5.000.00	205.00	5.205.00	5.080.50	0.00	124.50
A 2110.451-07-0000	GEN ED PRINTING SUPPLIES	5,000,00	-5,000.00	00.0	0.00	0.00	0.00
A 2110.480-01-0004	GEN ED TEXTBOOKS - READING - FL	9,000.00	4,380.97	13,380.97	13,380.97	00.0	0.00
A 2110.480-02-0004	GEN ED TEXTBOOKS - READING - MES	3,963.00	7,411.43	11,374.43	11,374.43	0.00	0.00
A 2110.480-02-0016	GEN ED TEXTBOOKS - MATH - MES	805.00	-805.00	0.00	0.00	0.00	0.00
A 2110.480-02-0017	GEN ED TEXTBOOKS - SCIENCE - MES	16,918.00	-4,666.64	12,251,36	12,251.35	0.00	0.01
A 2110.480-02-0018	GEN ED TEXTBOOKS - SOCIAL STUDIES - MES	7,038.00	-6,562.85	475.15	475.15	0.00	0.00
A 2110 480-04-0004	GEN ED TEXTBOOKS - READING - WES	12,800,00	6,732.35	19,532.35	19,531.60	00.00	0.75
A 2110 480-04-0016	GEN ED TEXTBOOKS - MATH - WES	1,000.00	-1,000,00	0.00	0.00	00'0	0.00
<u>A 2110.480-04-0017</u>	GEN ED TEXTBOOKS - SCIENCE - WES	36,000.00	-26,517.17	9,482.83	9,482.83	00.0	0.00
A 2110.480-04-0018	GEN ED TEXTBOOKS - SOCIAL STUDIES - WES	00.000,6	-6,835.00	2,165.00	2,165.00	0.00	00.0
A 2110.480-05-0012	GEN ED TEXTBOOKS - ENGLISH/ELA - WMS	2,877 00	-8.75	2,868.25	1,112.78	00.0	1,755.47
A 2110 480-05-0016	GEN ED TEXTBOOKS - MATH - WMS	4,000.00	-4,000.00	0.00	0.00	0.00	0.00
A 2110.480-05-0017	GEN ED TEXTBOOKS - SCIENCE - WMS	7,200.00	-1,160.00	6,040.00	5,386.55	0.00	653.45
A 2110.480-06-0011	GEN ED TEXTBOOKS - BUSINESS ED - WHS	600.00	-600.00	0.00	0.00	0.00	0.00
A 2110.480-06-0012	GEN ED TEXTBOOKS - ENGLISH/ELA - WHS	4,134.00	0.00	4,134.00	1,888.90	0.00	2,245.10
A 2110.480-06-0016	GEN ED TEXTBOOKS - MATH - WHS	18,705.00	0.00	18,705.00	18,600.00	0.00	105.00
A 2110.480-06-0017	GEN ED TEXTBOOKS - SCIENCE - WHS	18,550.00	1,160.00	19,710.00	19,101.13	0.00	608.87
<u>A 2110.480-06-0018</u>	GEN ED TEXTBOOKS - SOCIAL STUDIES - WHS	2,100.00	4,787.54	6,887.54	6,839.85	0.00	47.69
A 2110.480-07-0013	GEN ED TEXTBOOKS - ENL - DISTRICTWIDE	1,100.00	0.00	1,100.00	00.00	0.00	1,100.00
A 2110.481-01-0000	GEN ED NEW TEXTBOOKS - FL	30,900.00	-6,977.15	23,922.85	23,922.85	0.00	0.00
A 2110.481-02-0000	GEN ED NEW TEXTBOOKS - MES	23,000.00	-7,384.30	15,615.70	15,615.70	0.00	0.00
A 2110.481-04-0000	GEN ED NEW TEXTBOOKS - WES	46,000.00	-7,707.09	38,292.91	38,292.91	00'0	0.00
<u>A 2110.481-05-0000</u>	GEN ED NEW TEXTBOOKS - WMS	52,943.00	-22,121.29	30,821.71	30,821.71	0.00	0.00
A 2110.481-06-0000	GEN ED NEW TEXTBOOKS - WHS	67,632.00	-21,628.71	46,003.29	42,907.93	3,093.64	1.72
A 2110.482-07-0000	GEN ED NON-PUBLIC SCHOOL TEXTBOOKS	40,000.00	-10,000.00	30,000.00	29,201.32	0.00	798.68
A 2110.490-07-3014	BOCES - ELLEVATION	7,094.00	-7,094.00	0.00	0.00	0.00	0.00
A 2110.490-07-3015	BOCES - IREADY	22,806.00	-930,00	21,876.00	21,875.88	0.00	0.12
A 2110.490-07-3016	BOCES - ARTS IN ED	25,500.00	22,107.31	47,607.31	47,607.31	0.00	0.00
A 2110.490-07-3017	BOCES - LANGUAGE ASSESSMENT	10,000.00	21,051.00	31,051.00	31,051.00	0.00	0.00
A 2110 490-07-3018	BOCES - SCORING & ASSESSMENTS	40,000.00	-5,237.59	34,762.41	34,762.41	00.0	0.00

09/13/2023 08:30 AM



12/32

WANTAGH UFSD onsite at Nassau BOCES	Appropriation Status Detail Report By Function From 7/1/2022 To 6/30/2023



0.0 0.00 0.00 0.00 0.00

96,273.00

0.68

0.0

59, 161.02

6,000.97 39,075.00 1,471.43

5,000.77

6,000.08

0.00

16.51

874.50 1,259.28 0.00

DISINZ

0.00 0.00 0.00 0.00 0.00 0.47

0.00

Available

375.00 13/32 103,973.71

17,950.00

32,225.00

50,550.00

25,550.00

25,000.00

SPEC ED SCREENINGS

09/13/2023 08:30 AM

A 2250.401-07-0000

Page

0.00 815.00

BOCES	
Vassau I	
onsite at h	
UFSD (
WANTAGH	

Adjustments Budget Description Account

Account	Docorintion	Budaot	Adiuetmonte	Adi Budaat	Evnoncod	Enclimborod
Account	nescription	Dudger	Sillalinenfny	Jafing .		Cilcuinated
A 2250.450-07-0000	SPEC ED MATERIALS & SUPPLIES	12,000.00	11,302.52	23,302,52	22,609.83	00.0
A 2250 451-07-0000	SPEC ED SPEECH SUPPLIES	1,200,00	0.00	1,200.00	1,164.42	0.00
A 2250.471-07-0000	SPEC ED PUBLIC SCHOOL TUITION	814,845.00	-70,267.00	744,578.00	723,830.50	12,200.30
A 2250.472-07-0000	SPEC ED NON-PUBLIC SCHOOL TUITION	821,946.00	-173,975.72	647,970.28	551,543.94	50,268.36
A 2250.473-07-0000	SPEC ED RESIDENTIAL MAINTENANCE	62,326.00	87,225.77	149,551.77	53,098.17	96,453.60
A 2250.480-07-0000	SPEC ED TEXTBOOKS	500.00	-500.00	00.0	00.0	00.00
A 2250.490-07-3028	BOCES - SPEC ED TUITION	1,348,424.00	244,794.43	1,593,218.43	1,521,113.68	00.0
A 2250.490-07-3060	BOCES - IEP DIRECT	28,427.00	13,952.35	42,379.35	42,379.35	00.0
A 2250.490-07-3061	BOCES - SPEECH SERVICES	6,000.00	-6,000.00	0.00	0.00	0.00
2250	INSTRUCTION - SPECIAL EDUCATION *	9,015,422.00	1,012,440.30	10,027,862.30	9,334,769.09	245,258.06
A 2280.490-06-3029	BOCES - OCC. ED TUITION	550,642.00	-13,451.00	537,191.00	537,191.00	0.00
2280	OCCUPATIONAL EDUCATION *	550,642.00	-13,451.00	537,191.00	537,191.00	00.0
22	INSTRUCTION - SPECIAL ED & ** OCCUPATIONAL ED	9,566,064.00	998,989.30	10,565,053.30	9,871,960.09	245,258.06
A 2330.400-07-0026	SPECIAL PROGRAMS CONTRACTUAL DRIVER ED	125,000.00	-32,000.00	93,000.00	52,946.50	16,617.50
A 2330.450-07-0026	SPECIAL PROGRAMS SUPPLIES DRIVER ED	100.00	0.00	100.00	0.00	00.0
A 2330.490-06-3030	BOCES - TWILIGHT PROGRAM	0.0	219,101.93	219,101.93	219,101.93	0.00
2330	TEACHING-SPECIAL PROGRAMS *	125,100.00	187,101.93	312,201.93	272,048.43	16,617.50
23	TEACHING-SPECIAL PROGRAMS	125,100.00	187,101.93	312,201.93	272,048.43	16,617.50
A 2610.150-01-0000	IMC LIBRARIAN SALARIES - FL	20,839.00	-3,707.00	17,132.00	17,131.50	00.0
A 2610.150-02-0000	IMC LIBRARIAN SALARIES - MES	13,892.00	3,240.00	17,132.00	17,131.50	0.00
A 2610.150-04-0000	IMC LIBRARIAN SALARIES - WES	34,731.00	-468.00	34,263.00	34,263.00	0.00
A 2610.150-05-0000	IMC LIBRARIAN SALARIES - WMS	93,731.00	-11,102.03	82,628.97	82,628.97	0.00
A 2610.150-06-0000	IMC LIBRARIAN SALARIES - WHS	129,718.00	-43,440.55	86,277,45	86,041.32	0.00
A 2610.150-07-0000	LIBRARIANS	0.00	0.00	0.00	0.00	0.00
A 2610.160-01-0000	IMC CLERICAL SALARIES - FL	44,308.00	4,506.95	48,814.95	48,814.95	0,00
A 2610.160-02-0000	IMC CLERICAL SALARIES - MES	00.0	7,164.16	7,164.16	7,164.16	0.00
A 2610.160-04-0000	IMC CLERICAL SALARIES - WES	55,436.00	-19.70	55,416.30	54,710.74	0.00
A 2610.160-05-0000	IMC CLERICAL SALARIES - WMS	40,219.00	3,818,09	44,037.09	44,037.09	0.00
A 2610.160-06-0000	IMC CLERICAL SALARIES - WHS	52,659.00	5,149.85	57,808.85	57,294.14	0.00
<u>A 2610.160-07-0000</u>	LIBRARY / A.V. CLERICALS	0.00	3,617.90	3,617.90	3,617.90	0.00
A 2610.169-07-0054	IMC CLERICAL SUBSTITUTES	500.00	0.00	500.00	0.00	0.00
A 2610.200-01-0000	IMC LIBRARY & AV FURNITURE - FL	2,000.00	-2,000.00	0.00	0.00	0.00

23,536.00 0.50

0.50 0.00 0.00 236.13 0.00 0.00 0.00 705.56 0.00

23,536.00

100.00 0.00

NUISINN

692.69 35.58

Available

8,547.20

46,157.98

0.00 0.00 0.00 0.00

72,104.75

0.00 0.00 447,835.15

23,436.00

447,835.15

00.0 14/32

Page

09/13/2023 08:30 AM

0.00 500.00

514.71

WANTAGH UFSD onsite at Nassau BOCES

NOISIAN

Account	Description	Budget	Adjustments	Adj. Budget	Expensed	Encumbered	Available
A 2610.200-05-0000	IMC LIBRARY & AV FURNITURE - WMS	32,400.00	-1,155.44	31,244.56	30,968.76	00.0	275.80
A 2610.200-06-0050	IMC AV EQUIPMENT - WHS	5,600,00	-1,613.09	3,986.91	3,478.87	0.00	508.04
A 2610.400-01-0000	IMC CONTRACTUAL EXPENSE - FL	300.00	0.00	300.00	0.00	0.00	300.00
A 2610.400-06-0050	IMC CONTRACTUAL - AV	2,600.00	-2,000.00	600.00	0.00	0.00	600.00
A 2610.450-01-0000	IMC SUPPLIES - FL	1,000.00	-50.00	950.00	922.17	0.00	27.83
A 2610.450-02-0000	IMC SUPPLIES - MES	300.00	00*00	300.00	292.89	0.00	7.11
A 2610.450-04-0000	IMC SUPPLIES - WES	400.00	92.80	492.80	492.80	0.00	00.00
A 2610.450-05-0000	IMC SUPPLIES - WMS	2,300.00	0.00	2,300.00	2,006.19	0.00	293.81
A 2610 450-06-0000	IMC SUPPLIES - WHS	2,012.00	0.00	2,012.00	2,006.31	0.00	5.69
A 2610.450-06-0050	IMC SUPPLIES - AV	2,800.00	2,030.65	4,830,65	4,442,62	0.00	388,03
A 2610.460-01-0000	IMC AIDABLE LIBRARY MATERIALS - FL	5,800.00	00.0	5,800.00	5,782.44	00.0	17.56
A 2610.460-02-0000	IMC AIDABLE LIBRARY MATERIALS - MES	5,100.00	00.00	5,100.00	5,091.07	0.00	8.93
A 2610.460-04-0000	IMC AIDABLE LIBRARY MATERIALS - WES	8,000.00	00.00	8,000.00	7,995.02	00.0	4.98
A 2610.460-05-0000	IMC AIDABLE LIBRARY MATERIALS - WMS	16,760.00	1,955.84	18,715.84	18,650.12	00'0	65.72
A 2610.460-06-0000	IMC AIDABLE LIBRARY MATERIALS - WHS	17,840.00	00.00	17,840.00	17,759.48	0.00	80.52
A 2610.490-01-3032	BOCES LIBRARY SERVICES - FL	7,750.00	1,255.79	9,005.79	9,005.79	00.0	00.00
A 2610.490-02-3033	BOCES LIBRARY SERVICES - MES	3,250.00	352.31	3,602.31	3,602.29	00.0	0.02
A 2610.490-04-3034	BOCES LIBRARY SERVICES - WES	13,250.00	1,159.25	14,409.25	14,409.25	00.00	00.00
A 2610.490-05-3035	BOCES LIBRARY SERVICES - WMS	14,250.00	759.63	15,009.63	15,009.63	0.00	00.00
A 2610.490-06-3036	BOCES LIBRARY SERVICES - WHS	16,500.00	1,511.56	18,011.56	18,011.55	00.00	0.01
A 2610.490-07-3038	BOCES - AV/TV REPAIR	1,000.00	-245.00	755.00	755.00	0.00	00.00
2610	SCHOOL LIBRARY & AUDIOVISUAL *	647,245.00	-29,186.03	618,058.97	613,517.52	0.00	4,541.45
A 2630.151-07-0000	COMPUTER ED MENTORS	115,394.00	55,713.00	171,107.00	171,106.00	00.00	1.00
<u>A 2630.152-07-0000</u>	TECHNOLOGY TURNKEY & WEBMASTER SALARIES	5,000.00	0.00	5,000.00	0.00	0.00	5,000.00
A 2630.160-07-0000	TECHNOLOGY NON-INSTRUCTIONAL SALARIES	68,335.00	6,800.00	75,135.00	71,835.00	0.00	3,300.00
A 2630.200-07-0000	TECHNOLOGY FURNITURE	10,000.00	00.0	10,000.00	9,695.56	0.00	304.44
A 2630.220-07-0000	TECHNOLOGY STATE AIDED HARDWARE	50,000.00	00.00	50,000.00	43,450.13	3,950.00	2,599.87
A 2630.400-07-0000	TECHNOLOGY CONTRACTUAL EXPENSES	63,300.00	19,313.23	82,613.23	82,575.26	0.00	37.97
A 2630.401-07-0000	TECHNOLOGY COMPUTER REPAIRS	5,000.00	00.0	5,000.00	3,333.19	0.00	1,666.81
A 2630.402-07-0000	TECHNOLOGY CONFERENCES & TRAVEL	1,500.00	00.0	1,500.00	391.64	0.00	1,108.36
A 2630.450-07-0000	TECHNOLOGY SUPPLIES	80,000.00	-3,682.11	76,317.89	59,240,88	3,290.04	13,786.97
A 2630.460-07-0000	TECHNOLOGY SOFTWARE	80,528.00	-3,500.00	77,028,00	74,703.01	00.0	2,324.99
09/13/2023 08:30 AM						Page	je 15/32

OCES
ğ
Nassau
at
onsite
UFSD
ITAGH
WAN

Z	-
101/	
ž	

Account	Description	Budget	Adjustments	Adj. Budget	Expensed	Encumbered	Available
A 2630.490-07-3039	BOCES - NETWORK SERVICES	565,859.00	51,220,97	617,079.97	617,079.97	0.00	0.00
A 2630.490-07-3064	BOCES - NASTECH	6,500.00	-40.00	6,460.00	6,460.00	00'0	0.00
A 2630.490-07-3065	BOCES - ERATE	3,720.00	-74.00	3,646.00	00.00	0.00	3,646.00
A 2630.490-07-3066	BOCES - MULTI-YEAR TECHNOLOGY PROJECTS	455,699.00	87,800.77	543,499.77	543,465.43	0.0	34.34
A 2630.490-07-3067	BOCES - MODEL SCHOOLS	6,475.00	460.00	6,935,00	6,935,00	00'0	0.00
A 2630.490-07-3068	BOCES - SMART LICENSES	6,600.00	-160.00	6,440.00	6,440.00	0.00	0.00
A 2630.490-07-3069	BOCES - CASTLE LEARNING	10,500.00	-12.00	10,488.00	10,488.00	0.00	0.00
A 2630.490-07-3070	BOCES - TECHNOLOGY REPAIRS	70,000.00	10,000,00	80,000.00	80,000.00	00.0	0,00
A 2630.490-07-3071	BOCES - MICROSOFT CONSORTIUM	65,000.00	-12,342.60	52,657.40	52,657.40	0.00	0.00
A 2630.490-07-3072	BOCES - BOTIE	106,410.00	-18.17	106,391.83	106,391.83	0.00	0.00
A 2630.490-07-3073	BOCES - PARENT SQUARE	11,525.00	-4,456.09	7,068.91	7,068.91	0.00	0.00
A 2630.490-07-3075	BOCES - NETWORK & OTHER SOFTWARE PROGRAMS	86,810.00	-2,055.76	84,754.24	84,754.24	00.0	0.0
A 2630.490-07-3076	BOCES - COPIER EQUIPMENT	93,486.00	-93,486.00	0.00	00.00	0.00	0.00
2630	COMPUTER ASSISTED INSTRUCTION *	1,967,641.00	111,481.24	2,079,122.24	2,038,071.45	7,240.04	33,810.75
26	LIBRARY & TECHNOLOGY **	2,614,886.00	82,295.21	2,697,181.21	2,651,588.97	7,240.04	38,352.20
A 2805.160-06-0000	ATTENDANCE NON-INSTRUCTIONAL SALARIES	59,027.00	6,234.24	65,261,24	63,440.79	0.00	1,820.45
2805	ATTENDANCE-REGULAR SCHOOL *	59,027.00	6,234.24	65,261.24	63,440.79	0.00	1,820.45
A 2810.150-01-0000	GUIDANCE COUNSELOR SALARIES - FL	40,207.00	0.00	40,207.00	40,206.50	00.00	0.50
A 2810.150-02-0000	GUIDANCE COUNSELOR SALARIES - MES	40,207,00	0.00	40,207.00	40,206.50	0.00	0.50
A 2810.150-04-0000	GUIDANCE COUNSELOR SALARIES - WES	72,776.00	0.00	72,776.00	72,776.00	0.00	0.00
A 2810.150-05-0000	GUIDANCE COUNSELORS SALARIES - WMS	383,901.00	11,517.06	395,418.06	395,418.06	0.00	0.00
A 2810.150-06-0000	GUIDANCE COUNSELORS SALARIES - WHS	623,945.00	18,718.44	642,663.44	642,663.44	0.00	0.00
A 2810.152-07-0000	GUIDANCE COUNSELORS - ADDITIONAL DAYS	28,080.00	-28,000.00	80.00	0.00	0.00	80.00
A 2810.153-07-0006	GUIDANCE HOME TUTORING INSTRUCTIONAL SALARIES	162,000.00	-7,620.00	154,380.00	126,280.00	0.0	28,100.00
A 2810.160-05-0000	GUIDANCE CLERICAL SALARIES - WMS	57,763.00	5,322.70	63,085.70	61,845.50	00.0	1,240.20
A 2810.160-06-0000	GUIDANCE CLERICAL SALARIES - WHS	85,318.00	7,232.00	92,550.00	92,550.00	0.00	0.00
A 2810.400-07-0000	GUIDANCE CONTRACTUAL EXPENSE	2,755.00	0.00	2,755.00	2,710.00	0.00	45.00
<u>A 2810.401-07-0006</u>	GUIDANCE HOME TUTORING CONTRACTUAL	15,000.00	18,534.80	33,534.80	23,390.25	0.00	10,144.55
A 2810.450-07-0000	GUIDANCE MATERIALS & SUPPLIES	4,050.00	-1,000.00	3,050.00	2,822.07	0.00	227.93
09/13/2023 08:30 AM						Pa	Page 16/32

BOCES
BQ
it Nassau
at
onsite
UFSD
TAGH
VANT/
>

NUISINN

Account	Description	Budget	Adjustments	Adj. Budget	Expensed	Encumbered	Available
A 2810.490-07-3040	BOCES - NAVIANCE	25,008.00	-13,591.20	11,416.80	11,416.78	0.00	0.02
A 2810.490-07-3085	BOCES - MENTAL HEALTH CONSORTIUM	0.00	2,950.00	2,950.00	2,950.00	0.00	00.0
A 2810.490-07-3086	BOCES - GUIDANCE DIRECT	0.00	2,140.00	2,140.00	2,082.15	0.00	57.85
A 2810.490-07-3087	BOCES - SAT/ACT	0.00	4,995.00	4,995.00	4,994.94	0.00	0.06
A 2810.490-07-3090	BOCES - MENTAL HEALTH PARTNERSHIP	0.00	39,243.75	39,243.75	39,243.75	0.00	0.00
2810	GUIDANCE-REGULAR SCHOOL *	1,541,010.00	60,442.55	1,601,452.55	1,561,555.94	00.0	39,896.61
A 2815.160-01-0000	HEALTH SERVICES NURSE SALARIES - FL	46,002.00	4,908.93	50,910.93	49,214.49	0.00	1,696.44
A 2815.160-02-0000	HEALTH SERVICES NURSE SALARIES - MES	50,603.00	3,000.00	53,603.00	50,603.00	0.00	3,000.00
<u>A 2815.160-04-0000</u>	HEALTH SERVICES NURSE SALARIES - WES	93,689.00	31,092.66	124,781.66	120,221.30	0.00	4,560,36
A 2815.160-05-0000	HEALTH SERVICES NURSE SALARIES - WMS	102,245.00	6,504.09	108,749.09	102,748.90	0.00	6,000.19
A 2815.160-06-0000	HEALTH SERVICES NURSES SALARIES - WHS	91,872.00	23,106,69	114,978.69	114,978.69	00'0	00.0
A 2815.160-07-0000	NURSES CLERICAL DISTRICT WIDE	0.00	0.00	00.0	00.0	00.0	00.0
A 2815.163-07-0054	HEALTH SERVICES SUBSTITUTE NURSES	1,500.00	3,440.00	4,940.00	4,940.00	00.0	00.0
A 2815.164-07-0053	HEALTH SERVICES OVERTIME	12,000.00	0.00	12,000.00	8,894.50	0.00	3,105.50
A 2815 400-07-0000	HEALTH SERVICES OTHER DISTRICTS	155,000.00	-2,431.79	152,568.21	150,733.99	1,800.00	34.22
A 2815.401-07-0000	HEALTH SERVICES CONTRACTUAL	700.00	-566.73	133.27	0.00	0.00	133.27
A 2815.402-07-0000	HEALTH SERVICES PHYSICIANS	39,500.00	0.00	39,500.00	39,500.00	00.0	0.00
A 2815.410-07-0000	HEALTH SERVICES CONFERENCES	1,500.00	-650.00	850.00	25.00	0.00	825.00
A 2815.450-01-0000	HEALTH SERVICES SUPPLIES - FL	1,991.00	0.00	1,991.00	1,822.41	00.0	168,59
A 2815.450-02-0000	HEALTH SERVICES SUPPLIES - MES	2,040.00	-300.00	1,740.00	1,321.91	0.00	418.09
A 2815.450-04-0000	HEALTH SERVICES SUPPLIES - WES	3,400.00	2,343.00	5,743.00	5,503.33	0.00	239.67
A 2815.450-05-0000	HEALTH SERVICES SUPPLIES - WMS	1,856.00	605.78	2,461.78	2,461.78	0.00	0.00
A 2815.450-06-0000	HEALTH SERVICES SUPPLIES - WHS	3,108.00	7.95	3,115.95	3,076.62	0.00	39.33
A 2815.490-07-3041	BOCES - HEALTH SERVICES	40,000.00	7,908.41	47,908.41	45,597.88	0.00	2,310.53
2815	HEALTH SERVICES-REGULAR SCHOOL *	647,006.00	78,968.99	725,974.99	701,643.80	1,800.00	22,531.19
A 2820.150-01-0000	PSYCH SVCS PSYCHOLOGIST SALARIES - FL	74,470.00	0.00	74,470.00	74,470.00	0.00	0.00
A 2820.150-02-0000	PSYCH SVCS PSYCHOLOGIST SALARIES - MES	80,413.00	-1,020.00	79,393.00	76,392.35	0.00	3,000.65
A 2820.150-04-0000	PSYCH SVCS PSYCHOLOGIST SALARIES - WES	210,284.00	-42,000.00	168,284.00	161,217.35	0.00	7,066.65
A 2820.150-05-0000	PSYCH SVCS PSYCHOLOGIST SALARIES - WMS	205,411.00	-3,055.00	202,356.00	200,855,12	00.0	1,500.88
09/13/2023 08:30 AM						Å.	Page 17/32

ES
BOCI
Nassau
te at
onsite
UFSD
ITAGH
WAN



	5	Arche C	A dimension and	And: Durdrack		Constraint	Austable
Account	Description	Budget	Adjustments	Aaj. Buaget	Expensed	Encumpered	Available
A 2820.150-06-0000	PSYCH SVCS PSYCHOLOGIST SALARIES - WHS	207,823.00	3,000.00	210,823.00	207,823.00	0.00	3,000.00
A 2820.150-07-0000	PSYCH SVCS PSYCHOLOGIST SALARIES - DW	135,316.00	16,237.92	151,553.92	151,553.92	0.00	0.00
A 2820.158-07-0000	P.P.S. CHAIRPERSON & ASST	0.00	00.0	0.00	0.00	00.0	0.00
A 2820.160-07-0000	PPS OFFICE CLERICAL SALARIES	0.00	00.0	00.00	0.00	0.00	0.00
A 2820.450-07-0000	PSYCH SVCS MATERIALS & SUPPLIES	2,500.00	0.00	2,500.00	2,429.19	0.00	70.81
2820 A 2825.150-07-0000	PSYCHOLOGICAL SRVC-REG SCHOOL SOCIAL WORK SVC SOCIAL WORKER SALARIES - DISTRICTWIDE	916,217.00 195,664.00	-26,837.08 6,506.00	889,379.92 202,170.00	874,740.93 200,670.00	0.00 0.00	14,638.99 1,500.00
2825	SOCIAL WORK SRVC-REG SCHOOL *	195,664.00	6,506.00	202,170.00	200,670.00	00.0	1,500.00
A 2850.150-07-0000	CO-CURRICULAR SALARIES	245,000.00	16,423.38	261,423.38	261,416.98	0.00	6.40
A 2850.151-07-0000	CO-CURRICULAR SUPERVISIONS	30,000.00	15,154.25	45,154.25	45,154.25	0.00	0.00
A 2850.160-06-0000	CO-CURRICULAR NON-INST SALARIES	0.00	0.00	0.00	0.00	0.00	0.00
A 2850.400-01-0007	CO-CURRICULAR CONTRACTUAL - MUSIC - FL	695.00	0.00	695.00	94.00	0.00	601.00
A 2850.400-02-0007	CO-CURRICULAR CONTRACTUAL - MUSIC - MES	520.00	0.00	520.00	94.00	0.00	426.00
A 2850.400-04-0007	CO-CURRICULAR CONTRACTUAL - MUSIC - WES	695.00	0.00	695,00	301.00	00'0	394.00
A 2850.400-05-0000	CO-CURRICULAR CONTRACTUAL - WMS	3,700.00	-3,000.00	700.00	0.00	0.00	700.00
A 2850.400-05-0007	CO-CURRICULAR CONTRACTUAL - MUSIC - WMS	27,500.00	-25,900.00	1,600.00	236.00	0.00	1,364.00
A 2850.400-05-0016	CO-CURRICULAR CONTRACTUAL - MATH - WMS	260.00	0.00	260,00	00'0	0.00	260.00
A 2850.400-05-0017	CO-CURRICULAR CONTRACTUAL - SCIENCE - WIMS	1,550.00	-1,300.00	250.00	0.00	0.00	250.00
A 2850.400-06-0000	CO-CURRICULAR CONTRACTUAL - WHS	5,542.00	-1,000.00	4,542.00	4,160.16	0.00	381.84
A 2850.400-06-0007	CO-CURRICULAR CONTRACTUAL - MUSIC - WHS	3,000.00	4,000.00	7,000.00	6,077,84	0.00	922.16
A 2850.400-06-0016	CO-CURRICULAR CONTRACTUAL - MATH - WHS	1,100.00	-750.00	350.00	0.00	0.00	350.00
A 2850.401-06-0000	CO-CURRICULAR CONTRACTUAL - DRAMA - WHS	9,450.00	-1,000.00	8,450.00	7,439.30	0.00	1,010.70
A 2850.450-05-0017	CO-CURRICULAR SUPPLIES - SCIENCE - WMS	250.00	-250.00	0.00	0.00	00.0	0.00
A 2850.450-06-0000	CO-CURRICULAR SUPPLIES - WHS	6,200.00	-750.00	5,450.00	5,308.34	0.00	141.66
A 2850.450-06-0017	CO-CURRICULAR SUPPLIES - SCIENCE -	1,000.00	-1,000.00	0.00	0.00	0.00	0.00
09/13/2023 08:30 AM						Page	Je 18/32

SOCES
ğ
Nassau
at
onsite
UFSD
TAGH
WAN



Account	Description	Budget	Adjustments	Adj. Budget	Expensed	Encumbered	Available
	SHM						
2850	CO-CURRICULAR ACTIVITIES	336,462.00	627.63	337,089.63	330,281.87	00.0	6,807.76
A 2855.150-06-0051	ATHLETICS COACH SALARIES	574,454.00	1,427.08	575,881.08	558,644.65	0.00	17,236.43
A 2855.151-06-0051	ATHLETICS GAME SUPERVISION SALARIES	83,297.00	16,023.00	99,320.00	99,320.00	0.00	00.0
A 2855.200-06-0051	ATHLETICS FURNITURE	38,027.00	0.00	38,027.00	0.00	37,475.00	552.00
A 2855.400-06-0051	ATHLETICS CONTRACTUAL	93,346.00	34,683.16	128,029.16	103,721.10	21,241.76	3,066.30
A 2855.402-06-0051	ATHLETICS LIFEGUARD/ATHLETIC TRAINER	36,080.00	0.00	36,080.00	36,080.00	0.00	0.00
A 2855.450-06-0051	ATHLETICS MATERIALS & SUPPLIES	81,150.00	3,450.20	84,600.20	72,869.29	7,648.70	4,082.21
A 2855.490-06-3043	BOCES - INTERSCHOLASTIC FEES	24,082.00	-7,777.98	16,304.02	16,304.00	0.00	0.02
A 2855.490-06-3062	BOCES - REFEREE FEES	107,362 00	-7,362.02	99,999.98	68,890.42	0.00	31,109.56
A 2855.490-06-3063	BOCES - PROFESSIONAL DEVELOPMENT	1,428.00	-28.00	1,400.00	1,400.00	0.00	0.00
A 2855.490-06-3088	BOCES - HUDL	0.00	20,355.00	20,355.00	20,355.00	0.00	0.00
2855	INTERSCHOLASTIC ATHLETICS *	1,039,226.00	60,770.44	1,099,996.44	977,584.46	66,365.46	56,046.52
28	PUPIL SERVICES	4,734,612.00	186,712.77	4,921,324.77	4,709,917.79	68,165.46	143,241.52
2	INSTRUCTIONAL & PUPIL SERVICES ***	47,090,271.00	1,217,113.08	48,307,384.08	47,108,736.82	381,062.31	817,584.95
A 5510.160-07-0000	DISTRICT TRANSPORTATION NON- INSTRUCTIONAL SALARIES	88,201.00	2,601.50	90,802.50	83,674.31	0.00	7,128.19
A 5510.161-06-0051	DISTRICT TRANSPORTATION NON- INSTRUCTIONAL SALARIES - ATHLETIC TRIPS	2,500.00	-2,499.50	0.50	0.00	0.00	0.50
A 5510.162-07-0000	DISTRICT TRANSPORTATION BUS MONITOR SALARIES	42,313.00	6,936.37	49,249.37	49,249.37	0.0	0.0
A 5510.164-07-0000	DISTRICT TRANSPORTATION OVERTIME	0.00	6,124.78	6,124.78	6,124.78	0.00	0.00
A 5510.169-07-0054	DISTRICT TRANSPORTATION SUBSTITUTE BUS DRIVERS	0.00	606.25	606.25	606.25	0.00	0.00
A 5510.400-07-0000	DISTRICT TRANSPORTATION CONTRACTUAL	19,749.00	-1,079.36	18,669.64	9,205.79	1,337.28	8,126.57
A 5510.410-07-0000	Conference & Travel	2,000.00	-2,000.00	0.00	0.00	0.00	0.00
<u>A 5510.450-07-0000</u>	DISTRICT TRANSPORTATION SUPPLIES	13,000.00	-7,500.00	5,500.00	810.44	0.00	4,689.56
5510 A 5540.400-07-0000	DISTRICT TRANSPORTATION SERVICES * CONTRACT TRANSPORTATION CONTRACTUAL	167,763.00 3,611,080.00	3,190.04 -495,810.00	170,953.04 3,115,270.00	149,670.94 3,067,501.64	1,337.28 0.00	19,944.82 47,768.36
A 5540.401-06-0051	CONTRACT TRANSPORTATION ATHLETIC TRIPS	309,458.00	0.00	309,458.00	234,520.41	0.00	74,937.59
A 5540.402-01-0007	CONTRACT TRANSPORTATION FIELD TRIPS - MUSIC - FL	4,000.00	-3,000.00	1,000.00	00.0	0.00	1,000.00

19/32

Page

09/13/2023 08:30 AM

-	
6/30/2023	Appropriation Status Detail Report By Function From 7/1/2022 To 6/30/2023
	WANTAGH UFSD onsite at Nassau BOCES



(
	> Z	

Account	Description	Budget	Adjustments	Adj. Budget	Expensed	Encumbered	Available
A 5540,402-02-0007	CONTRACT TRANSPORTATION FIELD TRIPS - MUSIC - MES	3,500.00	-3,000,00	500.00	0.00	0.00	500.00
A 5540.402-04-0007	CONTRACT TRANSPORTATION FIELD TRIPS - MUSIC - WES	10,000.00	-10,000.00	0.00	0.00	0.00	0.00
A 5540.402-05-0016	CONTRACT TRANSPORTATION FIELD TRIPS - MATH - WMS	1,500,00	0.00	1,500.00	0.00	00.0	1,500.00
A 5540.402-06-0000	CONTRACT TRANSPORTATION FIELD TRIPS - WHS	3,000.00	0.00	3,000.00	841.02	0.00	2,158.98
A 5540.402-06-0007	CONTRACT TRANSPORTATION FIELD TRIPS - MUSIC - WHS	25,000.00	9,708.00	34,708.00	32,472.76	0.0	2,235.24
A 5540 402-06-0011	CONTRACT TRANSPORTATION FIELD TRIPS - BUSINESS ED - WHS	2,400.00	-500.00	1,900.00	642.00	0.00	1,258.00
A 5540.402-06-0016	CONTRACT TRANSPORTATION FIELD TRIPS - MATH - WHS	1,000.00	0.00	1,000.00	0.00	0.00	1,000.00
A 5540.402-06-0017	CONTRACT TRANSPORTATION FIELD TRIPS - SCIENCE - WHS	3,100.00	3,410.00	6,510.00	5,670.00	0.00	840.00
5540	CONTRACT TRANSPORTION *	3,974,038.00	-499,192.00	3,474,846.00	3,341,647.83	0.00	133,198.17
A 5581.490-07-3044 A 5581 490-07-3092	BOCES - I KANSPOKI A HON BOCES - RUS INSPECTIONS	1/8,004.00	18,259.10 6.400.00	196,263.10 6.400.00	195,6U3.2U 6.400.00	0.00	00.00
5581	TRANSPORTATION FROM BOCES *	178,004.00	24,659.10	202,663.10	202,003.20	0.0	659.90
55	TRANSPORTATION **	4,319,805.00	-471,342.86	3,848,462.14	3,693,321.97	1,337.28	153,802.89
5 A 9010.800-07-0000	TRANSPORTATION NYS EMPLOYEES RETIREMENT SYSTEM	4,319,805.00 975,674.00	-471,342.86 -133,447.48	3,848,462.14 842,226.52	3,693,321.97 842,226.52	1,337.28 0.00	153,802.89 0.00
9010 A 9020.800-07-0000	STATE RETIREMENT NYS TEACHERS RETIREMENT SYSTEM	975,674.00 3,752,005.00	-133,447.48 23,537.00	842,226.52 3,775,542.00	842,226.52 3,739,842.73	0.00 0.00	0.00 35,699.27
9020 A 9030.800-07-0000	TEACHERS' RETIREMENT SOCIAL SECURITY	3,752,005.00 3,154,965.00	23,537.00 155,673.45	3,775,542.00 3,310,638.45	3,739,842.73 3,284,370.35	0.00 0.00	35,699.27 26,268.10
9030 A 9040.800-07-0000	SOCIAL SECURITY WORKERS' COMPENSATION	3,154,965.00 275,000.00	155,673.45 147,297.49	3,310,638.45 422,297.49	3,284,370.35 412,158.10	0.00 10,139.39	26,268.10 0.00
9040 A 9045.800-07-0000	WORKERS' COMPENSATION LIFE INSURANCE	275,000.00 9,300.00	147,297.49 1,100.00	422,297.49 10,400.00	412,158.10 10,394.38	10,139.39 5.62	0.00 0.00
9045 A 9050.800-07-0000	LIFE INSURANCE UNEMPLOYMENT INSURANCE	9,300.00 20,000.00	1,100.00 0,00	10,400.00 20,000.00	10,394.38 1,418.25	5.62 18,581.75	0.00 0.00
9050 A 9055.800-07-0000	UNEMPLOYMENT INSURANCE DISABILITY INSURANCE	20,000.00 21,000.00	0.00 0.00	20,000.00 21,000.00	1,418.25 20,020.37	18,581.75 979.63	0.00
9055	DISABILITY INSURANCE	21,000.00	0.00	21,000.00	20,020.37	979.63	0.00
09/13/2023 08:30 AM						đ.	Page 20/32

NOISIAN

A 9060.800-07-0000 A 9060.801-07-0000								
A 9060.801-07-0000	HEALTH INSURANCE		9,993,516.00	-290,786.15	9,702,729.85	9,464,192.48	166.22	238,371.15
	HEALTH INSURANCE DECLINATION		299,952.00	-21,585.45	278,366.55	278,365,75	0,00	0.80
A 9060.802-01-0000	MEDICARE REIMBURSEMENT		1,100,000.00	-205,087.00	894,913.00	894,912.71	0.00	0.29
A 9060.803-07-0000	DENTAL		67,200.00	1,500.00	68,700.00	68,488.41	144.96	66.63
	HOSPITAL, MEDICAL & DENTAL INS	*	11,460,668.00	-515,958.60	10,944,709.40	10,705,959.35	311.18	238,438.87
A 9070.800-07-0000	UNION EMPLOYEE BENEFITS		447,525.00	0.00	447,525.00	428,697.46	0.00	18,827.54
	UNION WELFARE BENEFITS	*	447,525.00	0.00	447,525.00	428,697.46	00.0	18,827.54
A 9089.800-07-0000	CONTRACTUAL 403B PAYMENTS		21,000.00	0.00	21,000.00	21,000.00	0.00	00.00
A 9089 801-07-0000	UNUSED LEAVE		25,000,00	375,000,00	400,000.00	372,205.53	00'0	27,794.47
A 9089.802-07-0000	SECTION 403B RELATED EXPENSES		2,400.00	0.00	2,400.00	2,328.00	0.00	72.00
1NU 6806	UNUSED SICK LEAVE	*	48,400.00	375,000.00	423,400.00	395,533.53	0.00	27,866.47
90 EMF	EMPLOYEE BENEFITS	**	20,164,537.00	53,201.86	20,217,738.86	19,840,621.04	30,017.57	347,100.25
A 9711.600-07-0000	BONDS-SCHOOL CONSTRUCTION		2,315,000.00	0.00	2,315,000.00	2,315,000.00	0.00	0.00
A 9711.700-07-0000	INTEREST - SCHOOL CONSTRUCTION BONDS	7	63,875.00	0.00	63,875,00	63,875,00	0.00	0.00
9711 DEE	DEBT SERVICE - BONDS	*	2,378,875.00	0.00	2,378,875.00	2,378,875.00	0.00	0.00
A 9760 700-07-0000	INTEREST ON TANS		145,000.00	-50,001.00	94,999.00	89,048.66	0.00	5,950.34
9760 DEE	DEBT SERVICE-TAX ANTICIP NOT	*	145,000.00	-50,001.00	94,999.00	89,048.66	0.00	5,950.34
A 9789.610-07-0000	ENERGY PERF CONTRACT - PRINC		625,107.00	0.00	625,107.00	625,106.44	0.00	0.56
A 9789.710-07-0000	ENERGY PERF CONTRACT - INTEREST	й	140,112.00	00.00	140,112.00	140,111.52	0.00	0.48
9789 DEE	DEBT SERVICE-EPC	*	765,219.00	0.00	765,219.00	765,217.96	0.00	1.04
97 DEE	DEBT SERVICE	**	3,289,094.00	-50,001.00	3,239,093.00	3,233,141.62	00.0	5,951.38
A 9901.930-00-0000	TRANSFER TO SCHOOL LUNCH		220,000.00	-15,790.14	204,209.86	204,209.86	0.00	00.00
A 9901.950-00-0000	TRANSFER TO SPECIAL AID FUND		100,000.00	121,667.47	221,667.47	221,667.47	0.00	00.0
	TRANSFER TO SPECIAL AID	*	320,000.00	105,877.33	425,877.33	425,877.33	00.0	0.00
A 9950 900-00-0000	TRANSFER TO CAPITAL FUND		0.00	3,036,000.00	3,036,000.00	3,036,000.00	00.0	00.00
<u>A 9950.901-00-0000</u>	TRANSFER TO REPAIR RESERVE		25,000.00	00.00	25,000.00	0.00	00.0	25,000.00
9950 TR/	TRANSFER TO CAPITAL	*	25,000.00	3,036,000.00	3,061,000.00	3,036,000.00	0.00	25,000.00
1UI 66	INTER-FUND TRANSFERS	**	345,000.00	3,141,877.33	3,486,877.33	3,461,877.33	0.00	25,000.00
9 BEN	BENEFITS, DEBT SERVICE & TRANSFERS	***	23,798,631.00	3,145,078.19	26,943,709.19	26,535,639.99	30,017.57	378,051.63
	Fund ATotals:		84,981,612.00	4,360,019.17	89,341,631.17	87,185,389.32	572,183.00	1,584,058.85
C 2860.160-00-0000	LUNCH MONITORS		110,000.00	100,000.00	210,000.00	202,092.98	0.00	7,907.02
C 2860.200-00-0000	EQUIPMENT		10,000.00	32,798.00	42,798.00	25,996.00	0.00	16,802.00

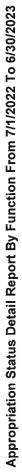
BOCES	
Nassau B(
e at	
FSD onsite	
LAGH UI	
MAN	

VISION	Available
Ż	Encumbered
	Expensed

l

Account	Description		Budget	Adjustments	Adj. Budget	Expensed	Encumbered	Available
C 2860.400-00-0000	ARAMARK CONTRACTUAL		1,000,000.00	0.00	1,000,000.00	943,392.59	0.00	56,607.41
C 2860 401-00-0000	OTHER CONTRACTUAL		10,000.00	11,350.00	21,350.00	13,209.75	0.00	8,140.25
C 2860.410-00-0000	FOOD COSTS		50,000.00	0.00	50,000.00	63,165.91	0.00	-13,165.91
C 2860.450-00-0000	SUPPLIES		5,000.00	00.00	5,000.00	00.00	0.00	5,000.00
2860 Sr	SCHOOL LUNCH	*	1,185,000.00	144,148.00	1,329,148.00	1,247,857.23	0.00	81,290.77
28 Si	SCHOOL LUNCH	**	1,185,000.00	144,148.00	1,329,148.00	1,247,857.23	0.00	81,290.77
2		***	1,185,000.00	144,148.00	1,329,148.00	1,247,857.23	0.00	81,290.77
	Fund CTotals:		1,185,000.00	144,148.00	1,329,148.00	1,247,857.23	0.00	81,290.77
CM 2989.400-05-7504	M.S. Drama Club		00.0	0.00	0.00	25,669.88	0.00	-25,669.88
CM 2989.400-05-7505	M.S. General Store		0.00	0.00	0.00	11,493.12	0.00	-11,493.12
CM 2989.400-05-7506	M.S. Home & Careers		0.00	00.00	0.00	133.33	0.00	-133.33
CM 2989.400-05-7507	M.S. Yearbook		0.00	0.00	00'0	33,170.25	0.00	-33,170.25
CM 2989.400-05-7511	M.S. Tri-M Honor Sociarty		0.00	0.00	0.00	16,740.59	0.00	-16,740.59
CM 2989.400-06-7001	Athletic Association-Baseball		0.00	0.00	0.00	24,750.53	0.00	-24,750.53
CM 2989.400-06-7004	Athletic Association-Football		0.00	00.0	0.00	20,824.11	0.00	-20,824.11
CM 2989.400-06-7009	Athletic Association-Soccer		0.00	0.00	0.00	278.53	0.00	-278.53
CM 2989 400-06-7010	Athletic Association-Softball		0.00	0.00	0.00	604.24	0.00	-604.24
CM 2989.400-06-7011	Athletic Association-Swimming -Boys		0.00	0.00	0.00	400.00	0.00	-400.00
CM 2989.400-06-7012	Athletic Association-Swimming -Girls		0.00	0.00	0.00	200.00	00.0	-200.00
CM 2989.400-06-7019	Class of 2027		0.00	0.00	0.00	3,911.33	0.00	-3,911_33
CM 2989.400-06-7020	Class of 2026		0.00	00.0	0.00	237.11	0.00	-237.11
CM 2989.400-06-7022	Class of 2024		0.00	0.00	0.00	13,119.30	0.00	-13,119.30
CM 2989.400-06-7023	Class of 2023		0.00	0.00	0.00	34,748.56	0.00	-34,748.56
CM 2989.400-06-7024	Class of 2022		0.00	0.00	0.00	4,394.34	0.00	-4,394.34
CM 2989 400-06-7026	Dance Team		0.00	0.00	0.00	327.72	0.00	-327.72
CM 2989.400-06-7027	DECA		0.00	0.00	0.00	347.00	0.00	-347.00
CM 2989.400-06-7029	Future Business Leaders of America		0.00	0.00	0.00	2,415.87	0.00	-2,415.87
CM 2989.400-06-7032	General Organization-Student G.O. Fund	q	0.00	0.00	0.00	45,949.79	0.00	-45,949.79
CM 2989.400-06-7034	General Store		00'0	0.00	0.00	4,577.31	00'0	-4,577.31
CM 2989.400-06-7037	International Thespian Honor		0.00	0.00	0.00	1,210.75	0.00	-1,210.75
CM 2989.400-06-7038	Italian Club		0.00	0.00	0.00	254.08	0.00	-254.08
CM 2989.400-06-7040	Key Club		0.00	0.00	0.00	3,389.41	0.00	-3,389.41
09/13/2023 08:30 AM							Page	Je 22/32

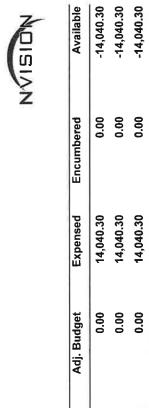
SOCES
ğ
it Nassau
a
onsite
UFSD
NGH
ANT/
Š



	Z	1
1	0	
	ហ	
	2	
	2	

Account	Description	Budget	Adjustments	Adj. Budget	Expensed	Encumbered	Available
CM 2989.400-06-7042	Model Congress	00.00	00.0	0.00	107.00	0.00	-107.00
CM 2989.400-06-7043	Music Organization - Band	00.00	00.0	0.00	48,774.04	00.0	-48,774.04
CM 2989.400-06-7044	Music Organization - Chorus	0.00	0.00	0.00	56,217.12	0.00	-56,217.12
CM 2989.400-06-7045	Music Organization - Orchestra	00.00	00.0	0.00	40,678.66	0.00	-40,678.66
CM 2989.400-06-7046	Music Organization - Tri-M Honor Society	00.00	00.00	0.00	1,239,28	0.00	-1,239.28
CM 2989.400-06-7048	Nat'l Art Honor Society	00"0	0.00	0.00	1,451.77	00'00	-1,451.77
CM 2989.400-06-7049	Nat'l Bus Honor Society	00.00	0.00	0.00	400.00	0.00	-400.00
CM 2989.400-06-7050	Nat'l English Honor Society	0.00	0.00	0.00	851.17	0.00	-851.17
CM 2989.400-06-7051	Nat'l Honor Society	00.0	0.00	00.00	4,250.31	00.0	-4,250.31
CM 2989,400-06-7055	Science Olympiad	00.0	0.00	0,00	1,161.70	00'00	-1,161.70
CM 2989.400-06-7056	Science Nat'l Honor Society	00.0	0.00	0.00	949.80	00.0	-949.80
CM 2989.400-06-7058	Sportsnite	00.0	0.00	0.00	8,475.44	0.00	-8,475.44
CM 2989.400-06-7059	Theatre Arts	00.0	00'0	0.00	25,502.77	0.00	-25,502.77
CM 2989.400-06-7060	W.A. R.R.	00.0	0.00	0.00	271.44	0.00	-271.44
CM 2989.400-06-7063	World Food Club	00.00	0.00	00.00	1,296.69	0.00	-1,296.69
CM 2989.400-06-7066	Class of 2028	00.00	0.00	0.00	591.21	0.00	-591.21
CM 2989.400-06-7068	e -Sprots Club	0.00	00.00	0.00	540.00	0.00	-540.00
CM 2989.400-06-7069	Class of 2029	00'0	00.00	0.00	608.08	0.00	-608.08
CM 2989.400-06-7070	Health Occupation Students of America	0.00	0.00	0.00	85.00	0.00	-85.00
2989	*	0.00	00.0	0.00	442,598.63	0.00	-442,598.63
29	**	0.00	00.0	0.00	442,598.63	0.00	-442,598.63
2	***	0.00	0.00	0.00	442,598.63	0.00	-442,598.63
	Fund CMTotals:	0.00	0.00	0.00	442,598.63	0.00	-442,598.63
CM2 298.9.4-01	Scholarship Payments - NCSBO Scholarship	0.00	0.00	0.00	1,000.00	0.00	-1,000.00
CM2 298.9.4-03	Scholarship Payments - John Pisani Scholarship	0.00	00.00	0.0	100,00	0.00	-100.00
298	*	0.00	0.00	0.00	1,100.00	0.00	-1,100.00
2	**	00.0	00.0	0.00	1,100.00	0.00	-1,100.00
	***	0.00	0.00	0.00	1,100.00	0.00	-1,100.00
	Fund CM2Totals:	0.00	0.00	0.00	1,100.00	0.00	-1,100.00
F 1988.400-07-0000	DISALLOWANCE OF STATE AID	0.00	00.0	0.00	14,040.30	00'0	-14,040.30
09/13/2023 08:30 AM						6 6	Page 23/32

SOCES
lassau E
nsite at N
UFSD oi
ANTAGH
Ň



Account	Description	Budget	Adjustments	Adj. Budget	Expensed	Encumbered	Available
1988	÷	0.00	0.00	0.00	14,040.30	0.00	-14,040.30
19	**	0.00	0.00	0.00	14,040.30	0.00	-14,040.30
-	***	0.00	0.00	0.00	14,040.30	0.00	-14,040.30
F 2070.150-23-0147	TITLE 2A (22/23) - PROFESSIONAL DEVELOPMENT SALARIES	7,533.00	0.00	7,533.00	7,533.00	00.00	0.00
F 2070 150-23-0425	TRACT (22/23) INST SALARIES	41,600.00	5,400.00	47,000.00	44,500.00	00,00	2,500.00
F 2070.400-23-0147	TITLE 2A (22/23) - PROFESSIONAL DEVELOPMENT	30,000.00	-29,100.00	00.006	00.006	0.00	0.00
F 2070.400-23-0425	TRACT (22/23) CONTRATUAL	16,200.00	-5,400.00	10,800.00	8,100.00	0.00	2,700.00
F 2070.450-23-0425	TRACT (22/23) SUPPLIES	1,178.00	0.00	1,178.00	1,008.30	00.0	169.70
F 2070 460-23-0425	TRACT (22/23) TRAVEL	1,100.00	00.00	1,100.00	274.19	0.00	825.81
F 2070.490-23-0147	TITLE 2A (22/23) - BOCES PROFESSIONAL DEVELOPMENT	0.00	29,100.00	29,100.00	29,100.00	0.00	0.00
F 2070.800-23-0425	TRACT (22/23) BENEFITS	6,860.00	00.0	6,860.00	6,860.00	00.0	00.0
2070	INSERVICE TRAINING-INSTRUCTION *	104,471.00	0.00	104,471.00	98,275.49	0.00	6,195.51
20	**	104,471.00	0.00	104,471.00	98,275.49	0.00	6,195.51
F 2110.150-07-AFSC	ARP FUNDS-INSTRUCTIONAL SALARIES- AFTER SCHOOL PROGRAM	-0.60	0.00	-0.60	0.00	0.00	-0.60
F 2110.150-07-LOTI	ARP FUNDS-INSTRUCTIONAL SALARIES- LOST INSTRUCTIONAL TIME	222,636.18	2,502.07	225,138.25	225,132.58	0.00	5.67
F 2110.150-07-SSCH	ARP FUNDS-INSTRUCTIONAL SALARIES- SUMMER ENRICHMENT	40,070.00	6,810.00	46,880.00	46,250.00	0.00	630.00
F 2110 150-21-0021	TITLE 1 (20/21) INSTUCTIONAL SALARY	0.00	00,00	0.00	0.00	00.00	00.00
F 2110.450-07-LOTI	ARP FUNDS-SUPPLIES & MATERIALS-LOST INSTRUCTIONAL TIME	2,307.85	44,856.53	47,164.38	46,078.76	00.00	1,085.62
F 2110.450-07-SSCH	ARP FUNDS-SUPPLIES & MATERIALS- SUMMER ENRICHMENT	6,810.00	-6,810.00	0.00	0.00	0.00	0.00
F 2110.450-22-0635	NYS SEAL OF BILITERACY-SUPPLIES	0.00	2,400.00	2,400,00	2,400.00	0.0	00'0
2110	INSTRUCTION - GENERAL EDUCATION *	271,823.43	49,758.60	321,582.03	319,861.34	0.00	1,720.69
21	**	271,823.43	49,758.60	321,582.03	319,861.34	0.00	1,720.69
F 2250.150-07-0000	HCWB PAYMENT	0.00	00.00	0.0	12,000.00	0.00	-12,000.00
F 2250.150-23-0032	SEC 611 (22/23) INST SALARIES & TESTING COORD	530,041.00	39,347.00	569,388.00	569,387.80	0.00	0.20
F 2250.150-23-611A	SEC 611-ARP (22/23) INST SALARIES	00.0	39,075.00	39,075.00	39,075.00	0.00	0.00
F 2250.160-22-0032	SEC 611 (21/22) AIDES	00.00	00.00	0.00	0.00	0.00	00.0
F 2250.160-22-0033	SEC 619 (21/22) AIDES	00'0	0.00	00.00	0.00	0.00	0.00
09/13/2023 08:30 AM							Page 24/32

SOCES
ы
at Nassau
onsite
UFSD
ITAGH
WAN

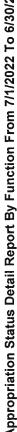
E2361 (662-3400) SE (681 (2223), AUES 24,4400 0.00 24,0000 24,0000 24,0000 0.00 115 E2361 (662-3400) SE (681 (2223), AUES 21,444,00 0.00 11,5000 0.00 11,5000 0.00 11,5000 0.00 11,5000 0.00 11,5000 0.00 11,5000 0.00 11,5000 0.00 11,5000 0.00 11,5000 0.00 11,5000 0.00 11,5000 0.00 11,5000 0.00 11,5000 0.00 11,5000 0.00 11,5000 0.00 11,5000 0.00 11,5000 0.00 0.00 11,5000 0.00 0.00 11,5000 0.00 0.00 11,5000 0.00 0.00 11,5000 0.00 <td< th=""><th>Account</th><th>Description</th><th>Budget</th><th>Adjustments</th><th>Adj. Budget</th><th>Expensed</th><th>Encumbered</th><th>Available</th></td<>	Account	Description	Budget	Adjustments	Adj. Budget	Expensed	Encumbered	Available
SEC 616 (2223) AIDES 21,44.00 20,697.60 0.00 14,40.0 20,697.60 0.00 0.00 FOWE FYINEHT 0.00 16,200 0.00 16,556.00 17,50.00 0.00	F 2250.160-23-0032	SEC 611 (22/23) AIDES	24,000.00	0.00	24,000,00	24,000.07	0.00	-0.07
HOWB PAYMENT 0.00 0.00 11,60.00 0.00	F 2250.160-23-0033	SEC 619 (22/23) AIDES	21,444.00	0.00	21,444.00	20,697.60	00'0	746.40
SEC 611 (2223) CONTRACTUAL 51 (602.00 000 51 (601.8) 000 SEC 611 (2223) CONTRACTUAL (6.756.00 7.660.00 7.660.00 7.660.00 0.00 SEC 611 (2223) CONTRACTUAL (6.756.00 7.660.00 7.660.00 7.660.00 0.00 SEC 611 (2223) CONTRACTUAL (7.760 7.660.00 7.660.00 7.660.00 0.00 SEC 611 (2223) SUPPLIES (7.760 7.700 12.575.00 1660.00 7.860.00 0.00 SEC 611 (2223) TRAVEL (1.470.00 -7.275.00 1660.00 7.860.00 0.00 SEC 611 (2223) TRAVEL (1.470.00 -7.275.00 1660.00 7.860.00 0.00 SEC 611 (2223) TRAVEL (1.470.00 -1.275.00 1660.00 7.860.00 0.00 NEXTOR - SEC 611 (2223) TRAVEL (1.470.00 -1.275.00 195.00 196.00 0.00 NEXTOR - SEC 611 (APC / 2023) TRAVEL (1.470.00 -1.275.00 195.00 196.00 0.00 NEXTOR - SEC 611 (APC / 2023) TRAVEL (1.470.00 -1.275.00 195.02 10.00	F 2250.161-07-0000	HCWB PAYMENT	0.00	0.00	00.0	11,500.00	0.00	-11,500.00
SEC 619 47232) CONTRACTUAL 16,756.00 16,756.00 16,756.00 0.00 SEC 611-AFP 22232) CONTRACTUAL 13,400.00 24,600.00 0.00 SEC 611-AFP 22233) SUPPLIES 13,266.00 -577.00 12,673.00 678.36 2652.00 SEC 611-AFP 22233) SUPPLIES 13,266.00 -577.00 12,673.00 678.36 2652.00 SEC 611-AFP 22233) SUPPLIES 5,140.00 -5,820.00 678.36 2652.00 0.00 SEC 611-AFP 22233) SUPPLIES 5,140.00 1,560.00 16,66.00 0.00 SEC 611-AFP 22233) SUPPLIES 5,140.00 16,60.00 0.00 0.00 SEC 611-AFP 22233) SUPPLIES 5,140.00 16,60.00 16,66.00 0.00 SEC 611-AFP 23237 0.00 92,320.00 92,323.00 0.00 NRSTRUCTION - FFECAL EDUCATION 92,730.00 10,000.00 96.06.50 0.00 PARISS (2223) PRUCPIAL 1,700.00 1,600.00 0.00 0.00 PARISS (2223) DIVISE	F 2250.400-23-0032	SEC 611 (22/23) CONTRACTUAL	51,602.00	0.00	51,602.00	51,601.98	0.00	0.02
SEC 611-ARP (22/23) CONTRACTUAL 62,4000 37,8000 24,6000 24,6000 24,6000 000 SEC 611-ARP (22/23) SUPPLIES 14,082,00 577,00 15,982,00 000 SEC 611-ARP (22/23) SUPPLIES 14,082,00 0,00 14,680,00 16,60,00 0,00 SEC 611-ARP (22/23) SUPPLIES 25,400 0,00 25,97,00 15,920 466,00 SEC 611-ARP (22/23) SUPPLIES 25,400 0,00 25,97,00 15,920 466,00 SEC 611-ARP (22/23) FRAVEL 1,470,00 -1,775,00 156,00 0,00 0,00 PARISS (22/23) FRAVEL 1,470,00 -1,775,00 156,000 0,00 0,00 PARISS (22/23) FRAVEL 1,170,000 0,00 30,000,00 3,33557 0,00 PARISS (22/23) FRAVEL 1,1000,00 0,00 3,345,60 0,00 0,00 PARISS (22/23) FRAVEL 1,1000,00 0,00 3,345,60 0,00 0,00 PARISS (22/23) FRAVEL 4,500,00 0,00 2,793,60 0,00 0,00 PARISS (22/	F 2250.400-23-0033	SEC 619 (22/23) CONTRACTUAL	16,756.00	0.00	16,756,00	16,756.00	0.00	0.00
SEC 619-AFP (2223) CONTRACTUAL 14,082.00 0.00 15,82.00 0.00 SEC 611 (2223) SUPPLIES 13,256.00 -577.00 12,679.00 658.200 0.000 SEC 611 (2223) SUPPLIES 51,467.00 -577.00 15,592.00 0.666.2 2,832.00 SEC 611 (2223) SUPPLIES 5,140.00 -3,480.00 1,560.00 1,660.00 0.00 SEC 611 (2223) TRAVEL 1,470.00 -3,480.00 1,552.00 0.666.2 0.00 NEC 611 (2223) TRAVEL 1,470.00 -3,480.00 1,552.00 0.00 0.00 NET OCTOWARD 92,738.00 3,5,30.00 0.00 0.00 0.00 0.00 PARISS (2223) FRINCIPAL 1,470.00 0.00 0.00 0.00 0.00 0.00 PARISS (2223) FRINCIPAL 11,000.00 0.00 2,000.00 0.00 2,933.66 0.00 0.00 PARISS (2223) UNESE 4,500.00 0.00 0.00 0.00 0.00 0.00 0.00 PARISS (2223) UNESE 4,500.00 0.00 0.00	F 2250.400-23-611A	SEC 611-ARP (22/23) CONTRACTUAL	62,400.00	-37,800.00	24,600.00	24,600.00	00'0	0.00
SEC 611 (2223) SUPPLIES 13.25.00 -577.00 12.673.00 55.82.00 55.82.00 SEC 611 (2223) TANEL 1,470.00 5.440.00 1,560.00 1660.00 000 SEC 611 (2223) TANEL 1,470.00 -1,270.00 1,560.00 1060.00 000 SEC 611 (2223) TANEL 1,470.00 -1,240.00 35.340.00 156.00 0.00 SEC 611 (2223) TANEL 1,470.00 -1,270.00 156.00 0.00 0.00 SEC 611 (2223) TANEL 1,470.00 -1,270.00 33.035.07 0.00 0.00 NEST PRISE (2223) SPECT IT EACHERS 30.000.00 0.00 16.66.05 0.00 PARISE (2223) PRISE	F 2250.400-23-619A	SEC 619-ARP (22/23) CONTRACTUAL	14,082.00	0.00	14,082.00	5,582.00	00.0	8,500.00
SEC 611-ARP (2223) SUPPLIES 62.547.00 0.00 62.947.00 15.222.0 406.62 4 SEC 611-ARP (2223) TRAVEL 5,140.00 -3,480.00 196.00 196.00 0.00 SEC 611-ARP (2223) TRAVEL 5,140.00 -3,480.00 195.00 195.00 0.00 REC 611-ARP (2223) TRAVEL 1,470.00 -1,275.00 195.00 0.00 0.00 PARISS (2223) SPECH TEACHERS 30.00010 30.385.7 0.00 0.00 PARISS (2223) SPECH TEACHERS 10.00000 0.00 11.00000 9.005.50 0.00 PARISS (2223) SPECH TEACHERS 10.00000 0.00 11.00000 9.035.57 0.00 PARISS (2223) PRINCIPAL 11.00000 0.00 11.00000 7.375.60 0.00 PARISS (2223) PRINCIPAL 4.500.00 0.00 2.233.90 0.00 0.00 PARISS (2223) PRINCIPAL 4.500.00 0.00 2.233.90 0.00 0.00 PARISS (2223) PRINCIPAL 4.500.00 0.00 0.00 0.00 0.00 PARISS (2223)	F 2250.450-23-0032	SEC 611 (22/23) SUPPLIES	13,256.00	-577.00	12,679.00	678.98	2,632.00	9,368.02
SEC 611 (2223) TRAVEL 5,14.00 -3,48.00 1,66.00 1,66.00 0.00 SEC 611 (2223) TRAVEL 1,17.00 -1,275.00 3,48.00 1,66.00 1,66.00 0.00 SEC 611 -APP (2223) TRAVEL 1,470.00 -1,275.00 33,028.00 73,028.57 0.000 PARISS (2223) PRAVEL 1,700.00 0.00 1,000.00 96.99.50 0.00 PARISS (2223) PRIVE 1,000.00 0.00 1,000.00 96.99.50 0.00 PARISS (2223) PRIVE 1,1,000.00 0.00 1,000.00 96.99.50 0.00 PARISS (2223) PRIVE 1,1,000.00 0.00 1,000.00 1,67.60 0.00 PARISS (2223) PRIVE 1,1,000.00 0.00 1,000.00 2.283.55 0.00 PARISS (2223) PRIVE 1,450.00 0.00 1,000.00 2.283.55 0.00 PARISS (2223) PRIVE 1,450.00 0.00 1,000.00 2.283.55 0.00 PARISS (2223) PRIVE 1,450.00 0.00 0.00 0.00 0.00 0.00 <t< td=""><td>F 2250.450-23-611A</td><td>SEC 611-ARP (22/23) SUPPLIES</td><td>62,547.00</td><td>0.00</td><td>62,547.00</td><td>15,292.20</td><td>406.62</td><td>46,848.18</td></t<>	F 2250.450-23-611A	SEC 611-ARP (22/23) SUPPLIES	62,547.00	0.00	62,547.00	15,292.20	406.62	46,848.18
SEC 611-ARP (2223) TRAVEL 1,470.00 -1,275.00 195.00 195.00 0.00 NSTRUCTION - SPECIAL EDUCATION 80,2738.00 -1,275.00 195.00 195.00 0.00 PARISS (2223) FIGALE EDUCATION 80,2738.00 35,290.00 0.00 1,000.00 0.00 0.00 PARISS (2223) PRECH TEACHERS 10,000.00 0.00 11,000.00 0.00 15,75.00 0.00 PARISS (2223) PRIST 1 ALS 4,500.00 0.00 10,000.00 0.00 0.00 PARISS (2223) PRIST 1: AIDES 22,000.00 0.00 4,500.00 2,244.50 0.00 PARISS (2223) CULPATIONAL 4,500.00 0.00 2,000.00 0.00 0.00 0.00 PARISS (2223) CULPATIONAL 4,500.00 0.00 2,000.00 0.00 0.00 0.00 PARISS (2223) CULPATIONAL 4,500.00 0.00 2,000.00 0.00 0.00 0.00 PARISS (2223) CULPATIONAL 4,500.00 0.00 0.00 0.00 0.00 0.00 0.00 PARISS (2	F 2250.460-23-0032	SEC 611 (22/23) TRAVEL	5,140.00	-3,480.00	1,660.00	1,660.00	00.0	00.0
INSTRUCTION - SPECIAL EDUCATION 802,738,00 35,290.00 35,290.00 39,026.63 3,038.57 0.00 PARISS (2223) ICLESSFOOM TEACHERS 30,000.00 0.00 10,000.00 9609.59 0.00 PARISS (2223) ICLESSFOOM TEACHERS 30,000.00 0.00 11,000.00 7,875.00 0.00 PARISS (2223) INTSE 4,000.00 0.00 16,000.00 0.00 0.00 0.00 PARISS (2223) INTSE 2,000.00 0.00 0.00 16,756.05 0.00 PARISS (2223) INTSE 2,000.00 0.00 0.00 0.00 0.00 0.00 PARISS (2223) INTSE 2,000.00 0.00 0.00 0.00 0.00 0.00 PARISS (2223) CCUPATIONAL 4,500.00 0.00		SEC 611-ARP (22/23) TRAVEL	1,470.00	-1,275.00	195.00	195.00	0.00	0.00
PARISS (2223) CLASSROOM TEACHERS 30,000.00 0.00 30,385.57 0.00 PARISS (2223) SPEECH TEACHERS 10,000.00 0.00 11,000.00 9699.56 0.00 PARISS (2223) SPEECH TEACHERS 11,000.00 0.00 11,000.00 7.875.00 0.00 PARISS (2223) SPEICH TEACHERS 1,000.00 0.00 2.600.00 0.00 2.695.56 0.00 PARISS (2223) PRISC TABLE 4,500.00 0.00 2.2000.00 0.00 2.2000.00 0.00 PARISS (2223) PARIS 11 AIDES 20,000.00 0.00 2.2000.00 0.00	2250	INSTRUCTION - SPECIAL EDUCATION *	802,738.00	35,290.00	838,028.00	793,026.63	3,038.62	41,962.75
PARISS (22/23) SFECH TEACHERS 10,000:0 0.00 11,000:00 7,875.00 0.00 PARISS (22/23) FRINCIPAL 11,000:00 0.00 14,500:00 7,875.00 0.00 PARISS (22/23) FRINCIPAL 11,000:00 0.00 16,765.05 0.00 PARISS (22/23) NURSE 4,500:00 0.00 2,000:00 0.00 2,450:00 0.00 PARISS (22/23) NURSE 2,200:00 0.00 2,000:00 0.00 2,450:00 0.00 PARISS (22/23) PHYS. THERAPISTS 2,000:00 0.00 2,460:00 0.00 0.00 PARISS (22/23) PHYS. THERAPISTS 3,000:00 0.00 2,460:00 0.00 0.00 PARISS (22/23) PHYS. THERAPISTS 3,000:00 0.00 3,244:50 0.00 0.00 PARISS (22/23) SUPPLIES 0.00 0.00 3,000:00 0.00 0.00 0.00 PARISS (22/23) SUPPLIES 1,000:00 0.00 3,000:00 0.00 0.00 0.00 PARISS (22/23) SUPPLIES 1,000:00 0.00 0.00 0.00 0	F 2253 150-07-2023	PARISS (22/23) CLASSROOM TEACHERS	30,000.00	0.00	30,000.00	30,385.57	0.00	-385.57
PARISS (22/23) FRINCIPAL 11,000.00 0.00 1,55.00 0.00 7,875.00 0.00 0.00 7,875.00 0.00 0.00 7,875.00 0.00 0.00 7,875.00 0.00 0.00 7,875.00 0.00 0.00 17,000.00 0.00 0.00 2238.35 0.00 0.00 0.00 2,800.00 0.00<	F 2253.152-07-2023	PARISS (22/23) SPEECH TEACHERS	10,000.00	0.00	10,000.00	9,609.50	0.00	390.50
PARISS (22/23) NURSE 4,500.00 0.00 4,500.00 2,2335 0.00 PARISS (22/23) NURSE 24,500.00 0.00 22,000.00 0.00 20,000 0.00 PARISS (22/23) CLASSROOM AIDES 22,000.00 0.00 22,000.00 0.0	F 2253.157-07-2023	PARISS (22/23) PRINCIPAL	11,000.00	0.00	11,000.00	7,875.00	0.00	3,125.00
PARISS (2223) CLASSROOM AIDES 22,000,00 0.00 22,000,00 16,765.05 0.00 PARISS (2223) PARISS 1:1 AIDES 20,000,00 0.00 20,000,00 0.00	F 2253.160-07-2023	PARISS (22/23) NURSE	4,500.00	0.00	4,500.00	2,293.95	0.00	2,206.05
PARISS (22/23) PARISS 1:1 AIDES Z0,000.00 0.00 Z0,000.00 0.00 </td <td>F 2253.162-07-2023</td> <td>PARISS (22/23) CLASSROOM AIDES</td> <td>22,000.00</td> <td>0.00</td> <td>22,000.00</td> <td>16,765.05</td> <td>0.00</td> <td>5,234.95</td>	F 2253.162-07-2023	PARISS (22/23) CLASSROOM AIDES	22,000.00	0.00	22,000.00	16,765.05	0.00	5,234.95
(PARISS (22/23) OCCUPATIONAL THERAPISTS 4,500.00 0.00 4,500.00 3,244.50 0.00 PARISS (22/23) PHYS. THERAPISTS 3,000.00 0,00 3,000.00 4,449.60 0.00 PARISS (22/23) FHYS. THERAPISTS 3,000.00 0,00 3,000.00 0,00 0,00 0,00 PARISS (22/23) SUPPLIES 0,00 0,00 1,000.00 0,00 0,00 0,00 0,00 PARISS (22/23) SUPPLIES 1,000.00 0,00 0,00 0,00 0,00 0,00 0,00 PARISS (22/23) SUPPLIES 1,000.00 0,00	F 2253 163-07-2023	PARISS (22/23) PARISS 1:1 AIDES	20,000,00	0.00	20,000.00	0.00	0,00	20,000.00
PARISS (2223) PHYS. THERAPISTS 3,000.00 0.00 3,000.00 4,449.60 0.00 PARISS (2273) CONTRACTUAL 5,000.00 0.00 5,000.00 0.00 0.00 0.00 PARISS (2122) SUPPLIES 0.00 416.06 416.06 416.06 0.00 0.00 PARISS (2123) SUPPLIES 0.00 0.00 0.00 0.00 0.00 0.00 0.00 PARISS (2123) SUPPLIES 0.00	F 2253.164-07-2023	(PARISS (22/23) OCCUPATIONAL THERAPISTS	4,500.00	0.00	4,500.00	3,244.50	0.0	1,255.50
PARISS (22/23) CONTRACTUAL 5,000.00 0.00 5,000.00 0.00	F 2253.166-07-2023	PARISS (22/23) PHYS. THERAPISTS	3,000.00	0.00	3,000.00	4,449.60	0.00	-1,449.60
PARISS (21/22) SUPPLIES 0.00 416.06 416.06 416.06 0.00 PARISS (22/23) SUPPLIES 1,000.00 0.00 1,000.00 0.00 0.00 0.00 PARISS (22/23) SUPPLIES 1,000.00 0.00	F 2253.400-07-2023	PARISS (22/23) CONTRACTUAL	5,000.00	0.00	5,000,00	0.00	0.00	5,000.00
PARISS (22/23) SUPPLIES 1,000.00 0.00 1,000.00 0.00 0.00 SUMMER PUBLIC SCHOOL TUITION 60,000.00 0.00 60,000.00 32,977.00 0.00 SUMMER PUBLIC SCHOOL TUITION 0.00 0.00 0.00 0.00 0.00 0.00 SUMMER PUBLIC SCHOOL TUITION 0.00 0.00 0.00 0.00 0.00 0.00 0.00 SUMMER PUBLIC SCHOOL TUITION 0.00 0.00 0.00 0.00 0.00 0.00 0.00 0.00 SUMMER PRIVATE SCHOOL TUITION 0.00 0.00 0.00 0.00 0.00 0.00 0.00 SUMMER PRIVATE SCHOOL TUITION 0.00 0.00 0.00 0.00 0.00 0.00 0.00 SUMMER PRIVATE SCHOOL TUITION 0.00	F 2253.450-07-2022	PARISS (21/22) SUPPLIES	0.00	416.06	416.06	416.06	0.00	0.00
SUMMER PUBLIC SCHOOL TUITION 60,000.00 0.00 32,977.00 0.00 SUMMER PUBLIC SCHOOL TUITION 0.00 0.00 0.00 0.00 0.00 SUMMER PUBLIC SCHOOL TUITION 0.00 0.00 0.00 0.00 0.00 0.00 SUMMER PRIVATE SCHOOL TUITION 83,000.00 13,976.16 96,976.16 101,008.08 0.00 SUMMER PRIVATE SCHOOL TUITION 0.00 0.00 0.00 0.00 0.00 0.00 SUMMER PRIVATE SCHOOL TUITION 0.00 0.00 0.00 0.00 0.00 0.00 0.00 SUMMER PRIVATE SCHOOL TUITION 0.00 0.00 0.00 0.00 0.00 0.00 0.00 SUMMER PRIVATE SCHOOL TUITION 0.00 0.00 0.00 0.00 0.00 0.00 0.00 SUMMER PRIVATE SCHOOL TUITION 145,000.00 5,454.00 37,546.00 50,174.00 0.00 SUMMER PRIVATE SCHOUL TUITION 127,638.00 7,454.00 305,382.22 259,198.31 0.00 SECTION 4201 10-MONTH TUITION 127,638.00 32,578.74 160,216.74 160,216.56 0.00 <td>F 2253.450-07-2023</td> <td>PARISS (22/23) SUPPLIES</td> <td>1,000.00</td> <td>0.00</td> <td>1,000.00</td> <td>0.00</td> <td>0.00</td> <td>1,000.00</td>	F 2253.450-07-2023	PARISS (22/23) SUPPLIES	1,000.00	0.00	1,000.00	0.00	0.00	1,000.00
SUMMER PUBLIC SCHOOL TUITION 0,00 0.00 0.00 0.00 0.00 0.00 SUMMER PRIVATE SCHOOL TUITION 83,000.00 13,976.16 96,976.16 101,008.08 0.00 0.00 SUMMER PRIVATE SCHOOL TUITION 0.00 0.00 0.00 0.00 0.00 0.00 SUMMER PRIVATE SCHOOL TUITION 0.00 0.00 0.00 0.00 0.00 0.00 SUMMER PRIVATE SCHOOL TUITION 0.00 0.00 0.00 0.00 0.00 0.00 SUMMER PRIVATE SCHOOL TUITION 0.00 -7,454.00 37,546.00 0.00 0.00 DISTRICT SUMMER SPECIAL ED * 299,000.00 -7,454.00 37,546.00 50,174.00 0.00 PROGRAMS * 299,000.00 6,938.22 305,938.22 259,198.31 0.00 PROGRAMS * 127,638.00 32,578.74 160,216.74 160,216.56 0.00 SECTION 4201 * 1 160,216.74 160,216.56 0.00 ** 1,229,376.00 74,806.96 1,304,182.96 1,304,182.96 9.00	F 2253.471-07-0000	SUMMER PUBLIC SCHOOL TUITION	60,000.00	0.00	60,000.00	32,977.00	0.00	27,023.00
SUMMER PRIVATE SCHOOL TUITION 83,000:00 13,976.16 96,976.16 101,008.08 0.00 SUMMER PRIVATE SCHOOL TUITION 0.00 0.00 0.00 0.00 0.00 0.00 SUMMER PRIVATE SCHOOL TUITION 0.00 0.00 0.00 0.00 0.00 0.00 SUMMER BOCES TUITION 45,000.00 -7,454.00 37,546.00 0.00 0.00 0.00 SUMMER BOCES TUITION 45,000.00 -7,454.00 37,546.00 50,174.00 0.00 SUMMER BOCES TUITION 45,000.00 -7,454.00 37,546.00 50,174.00 0.00 PIORTRICT SUMMER SPECIAL ED * 299,000.00 -7,454.00 37,546.00 50,174.00 0.00 PIORTRICT SUMMER SPECIAL ED * 299,000.00 -7,456.00 50,174.00 0.00 PIORTRICT SUMMER SPECIAL ED * 299,000.00 32,578.74 160,216.74 160,216.56 0.00 SECTION 4201 * 127,638.00 32,578.74 160,216.76 0.00 0.00 ** 1,229,376.00 74,806.96 1,304,182.96 1,212,441.50 3,038.62 </td <td>F 2253.471-08-0000</td> <td>SUMMER PUBLIC SCHOOL TUITION</td> <td>00'0</td> <td>0.00</td> <td>0.00</td> <td>0.00</td> <td>0.00</td> <td>0.00</td>	F 2253.471-08-0000	SUMMER PUBLIC SCHOOL TUITION	00'0	0.00	0.00	0.00	0.00	0.00
SUMMER PRIVATE SCHOOL TUITION 0.00 0.00 0.00 0.00 0.00 0.00 0.00 SUMMER BOCES TUITION 45,000.00 -7,454.00 37,546.00 50,174.00 0.00 0.00 SUMMER BOCES TUITION 45,000.00 -7,454.00 37,546.00 50,174.00 0.00 DISTRICT SUMMER SPECIAL ED * 299,000.00 6,938.22 305,938.22 259,198.31 0.00 PROGRAMS 10000000 6,938.22 305,938.22 259,198.31 0.00 0.00 SECTION 4201 10-MONTH TUITION 127,638.00 32,578.74 160,216.74 160,216.56 0.00 SECTION 4201 * 127,638.00 32,578.74 160,216.74 160,216.56 0.00 ** 1,229,376.00 74,806.96 1,304,182.96 1,212,411.50 3,038.62	F 2253.472-07-0000	SUMMER PRIVATE SCHOOL TUITION	83,000.00	13,976.16	96,976.16	101,008.08	0.00	-4,031.92
SUMMER BOCES TUITION 45,000.00 -7,454.00 37,546,00 50,174.00 0.00 DISTRICT SUMMER SPECIAL ED * 299,000.00 6,938.22 305,938.22 259,198.31 0.00 DISTRICT SUMMER SPECIAL ED * 299,000.00 6,938.22 305,938.22 259,198.31 0.00 PROGRAMS 127,638.00 32,578.74 160,216.74 160,216.56 0.00 SECTION 4201 * 127,638.00 32,578.74 160,216.74 160,216.56 0.00 SECTION 4201 * 1,27,638.00 32,578.74 160,216.74 160,216.56 0.00 SECTION 4201 * 1,229,376.00 74,806.96 1,304,182.96 1,304,182.96 3,038.62	F 2253.472-08-0000	SUMMER PRIVATE SCHOOL TUITION	00.00	0.00	0.00	0.00	0.00	0.00
DISTRICT SUMMER SPECIAL ED * 299,000.00 6,938.22 305,938.22 259,198.31 0.00 PROGRAMS 127,638.00 32,578.74 160,216.74 160,216.56 0.00 SECTION 4201 * 127,638.00 32,578.74 160,216.74 160,216.56 0.00 SECTION 4201 * 127,638.00 32,578.74 160,216.74 160,216.56 0.00 SECTION 4201 * 127,638.00 74,806.96 1,304,182.96 1,212,441.50 3,038.62	F 2253.490-07-0000	SUMMER BOCES TUITION	45,000.00	-7,454.00	37,546,00	50,174.00	0.00	-12,628.00
SECTION 4201 10-MONTH TUITION 127,638.00 32,578.74 160,216.74 160,216.56 0.00 SECTION 4201 * 127,638.00 32,578.74 160,216.74 160,216.56 0.00 ** 1,229,376.00 74,806.96 1,304,182.96 1,212,441.50 3,038.62	2253	JMMER SPECIAL ED	299,000.00	6,938.22	305,938.22	259,198.31	0.00	46,739.91
54 SECTION 4201 * 127,638.00 32,578.74 160,216.74 160,216.56 0.00 ** 1,229,376.00 74,806.96 1,304,182.96 1,212,441.50 3,038.62	F 2254.474-07-4201	SECTION 4201 10-MONTH TUITION	127,638.00	32,578.74	160,216.74	160,216.56	0.00	0.18
** 1,229,376.00 74,806.96 1,304,182.96 1,212,441.50 3,038.62	2254		127,638.00	32,578.74	160,216.74	160,216.56	0.00	0.18
	22	**	1,229,376.00	74,806.96	1,304,182.96	1,212,441.50	3,038.62	88,702.84

Appropriation Statu	Appropriation Status Detail Report By Function From 7/1/2022 To 6/30/2023	o 6/30/2023		
Account	Description	Budget	Budget Adjustments	Ad
F 2510 400-23-9299	UNIVERSAL PRE-K 22-23-CONTRACTUAL- FEDERAL FUNDED	577,800.00	-232,200.00	r n

Account	Description	Budget	Adjustments	Adj. Budget	Expensed	Encumbered	Available
F 2510 400-23-9299	UNIVERSAL PRE-K 22-23-CONTRACTUAL- FEDERAL FUNDED	577,800.00	-232,200.00	345,600.00	345,600.00	00.0	0.00
F 2510.400-23-9623	UNIVERSAL PRE-K 22-23-CONTRACTUAL- STATE FUNDED	0.00	232,200.00	232,200.00	230,040.00	00.0	2,160.00
2510	*	577,800.00	0.00	577,800.00	575,640.00	0.00	2,160.00
25	**	577,800.00	0.00	577,800.00	575,640.00	00.0	2,160.00
F 2815.150-07-0000	HCWB PAYMENT	0.00	00.0	0.00	19,500.00	0.00	-19,500.00
2815	*	0.00	0.00	0.00	19,500.00	0.00	-19,500.00
F 2820.150-07-0000	HCWB PAYMENT	0.00	00.0	0.00	7,500.00	0.00	-7,500.00
2820	*	0.00	0.00	0.00	7,500.00	00.0	-7,500.00
F 2825.150-07-0000	HCWB PAYMENT	0.00	0.00	0.00	1,500.00	0.00	-1,500.00
2825	*	0.00	0.00	0.00	1,500.00	0.00	-1,500.00
28	**	0.00	0.00	0.00	28,500.00	0.00	-28,500.00
2 T EE11 160 07 0000	INSTRUCTIONAL & PUPIL SERVICES	2,183,470.43	124,565.56	2,308,035.99 2,000,00	2,234,718.33	3,038.62	70,279.04
F 5511.160-08-0000		0.00	0.00	00.0	0.00	0.00	00.0
5511	*	3,000.00	0.00	3,000.00	2,190.00	0.00	810.00
F 5541.400-07-0000	SUMMER CONTRACT TRANSPORTATION	120,000.00	00.00	120,000.00	98,674.86	00.0	21,325,14
5541 F 5582.490-07-0000	CONTRACT TRANSPORTATION * SUMMER BOCES TRANSPORTATION	120,000.00 15,000.00	0.00 13,169.00	120,000.00 28,169.00	98,674.86 28,169.00	0.0 0	21,325.14 0.00
5582	*	15,000.00	13,169.00	28,169.00	28,169.00	0.00	0.00
55	**	138,000.00	13,169.00	151,169.00	129,033.86	0.00	22,135.14
5	TRANSPORTATION	138,000.00	13,169.00	151,169.00	129,033.86	0.00	22,135.14
F 9030.800-07-HCWB	FICA - HEALTH CARE WORKER BONUS PROGRAM	0.00	0.00	0.00	3,978.00	0.00	-3,978.00
9030	*	0.00	00.0	0.00	3,978.00	0.00	-3,978.00
06	**	0.00	0.00	0.00	3,978.00	0.00	-3,978.00
F 9901.900-00-0000	INTERFUND TRANSFER TO GENERAL FUND	0.00	0.00	0.00	96,407.47	0.00	-96,407.47
9901	*	0.00	00.0	0.00	96,407.47	0.00	-96,407.47
66	**	0.00	0.00	0.00	96,407.47	0.00	-96,407.47
6	***	0.00	0.00	0.00	100,385.47	0.00	-100,385.47
	Fund FTotals:	2,321,470.43	137,734.56	2,459,204.99	2,478,177.96	3,038.62	-22,011.59
HN 2000.201-06-0523	CAP RES-CONSTR MGR-HS SCOREBOARD	0.00	2,550.00	2,550.00	0.00	0.00	2,550.00

NOISIAN

26/32 Page



Ł	
121	
ž	

Account	Description	Budget	Adjustments	Adj. Budget	Expensed	Encumbered	Available
HN 2000.240-06-0523	CAP RES-ADMIN-HS SCOREBOARD	0.00	1,000.00	1,000.00	0.0	0.00	1,000.00
HN 2000.245-06-0523	CAP RES-ARCHITECT-HS SCOREBOARD	0.00	6,100.00	6,100.00	0.00	00'00	6,100.00
HN 2000.293-05-0523	CAP RES-GEN CONSTR-WMS-CEILING REPLC	0.00	275,000.00	275,000.00	0.00	274,078.80	921.20
HN 2000.293-06-0523	CAP RES-GEN CONSTR-HS SCOREBOARD	0.00	90,350,00	90,350.00	0.00	70,290,00	20,060.00
HN 2000.999-06-0522	CAP RES-HS GYM RENOV	584,998.00	-600,000.00	-15,002.00	-15,002.00	0.00	0.00
2000	CAPITAL RESERVE	584,998.00	-225,000.00	359,998.00	-15,002.00	344,368.80	30,631.20
HN 2018.245-02-0523	CAP RES-ARCHITECT-MES-EXTERIOR DOORS	00.0	12,000.00	12,000.00	0.00	0.00	12,000.00
HN 2018.293-02-0523	CAP RES-GENL CONSTR-MES-EXTERIOR DOORS	0.00	178,000.00	178,000.00	00'0	0.00	178,000.00
2018	MES EXTERIOR DOORS	0.00	190,000.00	190,000.00	0.00	0.00	190,000.00
HN 2022.245-01-0523	CAP RES-ARCHITECT-FL-EXTERIOR DOORS	0.00	13,500.00	13,500.00	0.00	00.0	13,500.00
HN 2022.293-01-0523	CAP RES-GENL CONSTR-FL-EXTERIOR DOORS	0.00	196,500.00	196,500.00	0.00	0.00	196,500.00
2022	FL EXTERIOR DOORS	0.00	210,000.00	210,000.00	0.00	0.00	210,000.00
HN 2023.201-04-0523	CAP RES-CONSTR MGR-WES PARTIAL ROOF REPL	0.00	17,610.00	17,610.00	0.00	0.00	17,610.00
HN 2023.240-04-0523	CAP RES-ADMIN-WES PARTIAL ROOF REPL	00.00	2,000,00	2,000.00	0.00	0.00	2,000.00
HN 2023.245-04-0523	CAP RES-ARCHITECT-WES PARTIAL ROOF REPL	00.0	38,390.00	38,390.00	0.00	0.00	38,390.00
HN 2023.293-04-0523	CAP RES-GENL CONSTR-WES PARTIAL ROOF REPL	0.00	587,000.00	587,000.00	0.00	0.00	587,000.00
2023	WES PARTIAL ROOF REPLACEMENT *	0.00	645,000.00	645,000.00	00.0	0.00	645,000.00
HN 2025.245-04-0523	CAP RES-ARCHITECT-WES-EXTERIOR DOORS	0.00	5,700.00	5,700.00	0.00	0.00	5,700.00
HN 2025.293-04-0523	CAP RES-GENL CONSTR-WES-EXTERIOR DOORS	0.00	94,300.00	94,300.00	0.00	0.00	94,300.00
2025	WES EXTERIOR DOORS	0.00	100,000.00	100,000.00	00.0	0.00	100,000.00
HN 2029.245-05-0523	CAP RES-ARCHITECT-WMS-EXTERIOR DOORS	0.0	4,020.00	4,020.00	0.00	00.0	4,020.00
HN 2029.293-05-0523	CAP RES-GENL CONSTR-WMS-EXTERIOR DOORS	0.00	66,500.00	66,500.00	0.00	0'00	66,500.00
2029	WMS EXTERIOR DOORS	0.00	70,520.00	70,520.00	0.00	0.00	70,520.00
HN 2039.201-06-0522	CAP RES-CONSTR MGR-WHS GYM RENOV	0.00	16,500.00	16,500.00	3,252.73	13,247.27	0.00
HN 2039.240-06-0522	CAP RES-ADMIN-WHS GYM RENOV	00.00	5,000.00	5,000.00	759.00	0.00	4,241.00
HN 2039.245-06-0522	CAP RES-ARCHITECT-WHS GYM RENOV	00.00	33,000.00	33,000.00	20,002.67	12,997.33	0.00
09/13/2023 08:30 AM						Ра	Page 27/32

VANTAGH UFSD onsite at Nassau BOCES	propriation Status Detail Report By Function From 7/1/2022 To 6/30/2023
WANTAGH UFSD onsite	Appropriation Status Detail Re

NVISION

Account	Description	Budget	Adjustments	Adj. Budget	Expensed	Encumbered	Available
HN 2039.293-06-0522	CAP RES-GENERAL CONSTRUCTION-WHS GYM RENOV	0.00	438,800.00	438,800.00	29,121.86	409,678.14	0.00
HN 2039.293-06-0523	CAP RES-GENERAL CONSTRUCTION-WHS GYM RENOV	0.00	394,990.00	394,990.00	0.00	140,736.00	254,254.00
HN 2039.294-06-0522	CAP RES-HVAC-WHS GYM RENOV	0.00	72,400.00	72,400.00	0.00	0.00	72,400.00
HN 2039.296-06-0522	CAP RES-ELECTRICAL-WHS GYM RENOV	0.00	34,300.00	34,300.00	0.00	0.00	34,300.00
2039 Wi HN 2043.245-06-0523	WHS GYM RENOVATION CAP RES-ARCHITECT-WHS-EXTERIOR DOORS	0.00	994,990.00 3,990.00	994,990.00 3,990.00	53,136.26 0.00	576,658.74 0.00	365,195.00 3,990.00
HN 2043,293-06-0523	CAP RES-GENL CONSTR-WHS-EXTERIOR DOORS	0.00	66,500.00	66,500.00	0.00	0.00	66,500.00
-	WHS EXTERIOR DOORS	0.00	70,490.00	70,490.00	0.00	0.00	70,490.00
HN 2044.201-06-0523	CAP RES-CONSTR MGR-WHS PARTIAL ROOF REPL	0.00	26,730.00	26,730.00	0.00	0.00	26,730.00
HN 2044.240-06-0523	CAP RES-ADMIN-WHS PARTIAL ROOF REPL	0.00	2,000.00	2,000.00	0.00	0.00	2,000.00
HN 2044.245-06-0523	CAP RES-ARCHITECT-WHS PARTIAL ROOF REPL	0.00	60,270.00	60,270.00	0.00	0.00	60,270.00
HN 2044.293-06-0523	CAP RES-GENL CONSTR-WHS PARTIAL ROOF REPL	0.00	891,000.00	891,000.00	0.00	15,000.00	876,000.00
2044 WI	WHS PARTIAL ROOF REPLACEMENT	0.00	980,000.00	980,000.00	0.00	15,000.00	965,000.00
20	**	584,998.00	3,036,000.00	3,620,998.00	38,134.26	936,027.54	2,646,836.20
2 C/	CAPITAL RESERVE FUNDED PROJECTS ***	584,998.00	3,036,000.00	3,620,998.00	38,134.26	936,027.54	2,646,836.20
HN 3015.201-02-0222	GFXFR-CONSTR MGR-MES GYM	10,500.00	0.00	10,500.00	5,814.00	4,298.00	388.00
HN 3015.240-02-0222	GFXFR-ADMIN-MES GYM	3,000.00	0.00	3,000.00	1,441.00	0.00	1,559.00
HN 3015.245-02-0222	GFXFR-ARCHITECT-MES GYM	21,000.00	0.00	21,000.00	15,362.82	5,637.18	0.00
HN 3015.293-02-0222	GFXFR-GEN CONSTR-MES GYM	350,000.00	20,465.62	370,465.62	230,056.76	140,408.86	0.00
HN 3015.999-02-0222	GFXFR-MES GYM	115,500.00	-20,465.62	95,034.38	0.00	00.00	95,034.38
3015 ME	MES EMERGENCY GYM REPAIR *	500,000.00	0.00	500,000.00	252,674.58	150,344.04	96,981.38
HN 3026.200-05-DSNY	DASNY-WMS SCI ROOM RENOV- FURNITURE	0.00	225,800.00	225,800.00	0.00	0.00	225,800.00
HN 3026.201-05-DSNY	DASNY-WMS SCI ROOM RENOV- CONSTRUCTION MANAGER	00.0	7,700.00	7,700.00	00.0	7,700.00	0.00
HN 3026.245-05-DSNY	DASNY-WMS SCI ROOM RENOV- ARCHITECT	0.00	14,000.00	14,000.00	9,601.20	4,398.80	0.00
3026 WI	WMS SCIENCE ROOM RENOVATIONS * (DASNY)	0.00	247,500.00	247,500.00	9,601.20	12,098.80	225,800.00
HN 3038.245-06-1819	GFXFR-HS LIBRARY HVAC-ARCHITECT	5,073,61	00.0	5,073.61	0.00	0.00	5,073.61
09/13/2023 08:30 AM						ď	Page 28/32

Account	Description	Budget	Adjustments	Adj. Budget	Expensed	Encumbered	Available
HN 3038.294-06-1819	GFXFR-HS LIBRARY HVAC	79,000,00	64,804.22	143,804.22	4,454.77	0.00	139,349.45
3038 W	WHS LIBRARY HVAC REPLACEMENT *	84,073.61	64,804.22	148,877.83	4,454.77	0.00	144,423.06
HN 3040.200-06-DSNY	DASNY-WHS SCI ROOM RENOV-FURNITURE	E 0.00	225,800.00	225,800.00	0.00	0.00	225,800.00
HN 3040.201-06-DSNY	DASNY-WHS SCI ROOM RENOV- CONSTRUCTION MANAGER	0.00	7,700.00	7,700.00	0.00	7,700.00	0.00
HN 3040.245-06-DSNY	DASNY-WHS SCI ROOM RENOV-ARCHITECT	Т 0.00	14,000.00	14,000,00	9,072.00	4,928.00	0.00
3040 W	WHS SCIENCE ROOM RENOVATIONS * (DASNY)	0.00	247,500.00	247,500.00	9,072.00	12,628.00	225,800.00
30	**	584,073.61	559,804.22	1,143,877.83	275,802.55	175,070.84	693,004.44
HN 3999.999-07-1819	BALANCE 1819 APPROPRIATIONS	310,000.00	0.00	310,000.00	0.00	00.00	310,000.00
3999 B	BUDGET TRANSFER FUNDING ACCOUNT *	310,000.00	0.00	310,000.00	0.00	00.0	310,000.00
39	**	310,000.00	0.00	310,000.00	0.00	0.00	310,000.00
3 3	BUDGET FUNDED PROJECTS ***	894,073.61	559,804.22	1,453,877.83	275,802.55	175,070.84	1,003,004.44
HN 4001.201-07-1222	PROP 1-CONSTRUCTION MANAGER	00'0	1,053,000.00	1,053,000.00	56,700.00	996,300.00	0.00
HN 4001.240-07-1222	PROP 1-ADMIN EXPENSES	0.00	47,000.00	47,000.00	22,586.42	00.0	24,413.58
HN 4001.245-07-1222	PROP 1-ARCHITECT	0.00	2,400,000.00	2,400,000.00	261,665.82	2,138,334.18	0.00
HN 4001 293-07-1222	PROP 1-GENERAL CONSTRUCTION	0.00	15,000,000.00	15,000,000.00	0.00	00'0	15,000,000.00
HN 4001.294-07-1222	PROP 1-HVAC	0.00	18,000,000.00	18,000,000.00	0.00	00'0	18,000,000.00
HN 4001 296-07-1222	PROP 1-ELECTRIC	0.00	3,000,000.00	3,000,000.00	0.00	0.00	3,000,000.00
4001 P	PROPOSITION 1 (12/6/22) TO BE ALLOCATED	0.00	39,500,000.00	39,500,000.00	340,952.24	3,134,634.18	36,024,413.58
HN 4003.201-07-1222	PROP 3-CONSTRUCTION MANAGER	0.00	374,659.00	374,659.00	0.00	374,659.00	0.00
HN 4003.240-07-1222	PROP 3-ADMIN EXPENSES	0.00	32,064.00	32,064.00	8,062.41	00'0	24,001.59
HN 4003.245-07-1222	PROP 3-ARCHITECT	0.00	590,094.00	590,094.00	26,805.00	563,289.00	0.00
HN 4003.293-07-1222	PROP 3-GENERAL CONSTRUCTION	0.00	7,865,399.00	7,865,399.00	0.00	0.00	7,865,399.00
HN 4003.295-07-1222	PROP 3-PLUMBING	0.00	2,373,304.00	2,373,304.00	0.00	0.00	2,373,304.00
4003 P	PROPOSITION 3 (12/6/22) TO BE ALLOCATED	0.00	11,235,520.00	11,235,520.00	34,867.41	937,948.00	10,262,704.59
HN 4016.201-02-1222	PROP 3-CONSTR MGR-MES-BATHROOM RENOV	0.00	14,357.00	14,357.00	308.54	14,048.46	00.0
HN 4016.240-02-1222	PROP 3-ADMIN-MES-BATHROOM RENOV	0.00	4,151.00	4,151.00	0.00	0.00	4,151,00
HN 4016.245-02-1222	PROP 3-ARCHITECT-MES-BATHROOM RENOV	0.00	31,728.00	31,728.00	00.0	31,728.00	0.00
HN 4016.293-02-1222	PROP 3-GENL CONSTR-MES-BATHROOM RENOV	0.00	311,067.00	311,067.00	4,694.75	0.00	306,372.25
HN 4016.294-02-1222	PROP 3-HVAC-MES-BATHROOM RENOV	00.00	47,856.00	47,856.00	0.00	0.00	47,856.00

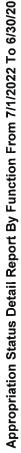
NOISINN

WANTAGH UFSD onsite at Nassau BOCES



Account	Description	Budget	Adjustments	Adj. Budget	Expensed	Encumbered	Available
HN 4016.295-02-1222	PROP 3-PLUMBING-MES-BATHROOM RENOV	0.00	71,785.00	71,785.00	0.00	0.00	71,785.00
HN 4016.296-02-1222	PROP 3-ELECTRIC-MES-BATHROOM RENOV	0.00	47,856.00	47,856.00	0.00	0.00	47,856.00
4016 M	MES BATHROOM RENOVATIONS *	0.00	528,800.00	528,800.00	5,003.29	45,776.46	478,020.25
HN 4020 201-01-1222	PROP 3-CONSTR MGR-FL-BATHROOM RENOV	0.00	14,357.00	14,357.00	308.54	14,048.46	0.00
HN 4020.240-01-1222	PROP 3-ADMIN-FL-BATHROOM RENOV	0.00	4,151.00	4,151.00	0.00	0.00	4,151.00
HN 4020.245-01-1222	PROP 3-ARCHITECT-FL-BATHROOM RENOV	0.00	31,728.00	31,728.00	0.00	31,728.00	00.00
HN 4020 293-01-1222	PROP 3-GENL CONSTR-FL-BATHROOM RENOV	0.00	311,067.00	311,067.00	4,900.50	0.00	306,166.50
HN 4020.294-01-1222	PROP 3-HVAC-FL-BATHROOM RENOV	0.00	47,856.00	47,856.00	00.0	0.00	47,856.00
HN 4020.295-01-1222	PROP 3-PLUMBING-FL-BATHROOM RENOV	00.0	71,785.00	71,785.00	00.0	0.00	71,785.00
HN 4020.296-01-1222	PROP 3-ELECTRIC-FL-BATHROOM RENOV	00.00	47,856.00	47,856.00	0.00	0.00	47,856.00
4020 FI	FL BATHROOMS / MES ELECTRICAL * UPGRADES	0.00	528,800.00	528,800.00	5,209.04	45,776.46	477,814.50
HN 4021.201-04-1222	PROP 3-CONSTR MGR-WES-BATHROOM RENOV	0.00	10,521.00	10,521.00	226.10	10,294.90	0.00
HN 4021.240-04-1222	PROP 3-ADMIN-WES-BATHROOM RENOV	0.00	1,752.00	1,752.00	0.00	0.00	1,752.00
HN 4021.245-04-1222	PROP 3-ARCHITECT-WES-BATHROOM RENOV	00.0	21,041.00	21,041.00	0.00	21,041.00	0.00
HN 4021.293-04-1222	PROP 3-GENL CONSTR-WES-BATHROOM RENOV	0.00	227,945.00	227,945.00	1,578.50	0.00	226,366.50
HN 4021.294-04-1222	PROP 3-HVAC-WES-BATHROOM RENOV	00:0	35,069.00	35,069.00	0.00	0.00	35,069.00
HN 4021 295-04-1222	PROP 3-PLUMBING-WES-BATHROOM RENOV	0.00	52,603.00	52,603.00	0.00	0.00	52,603.00
HN 4021.296-04-1222	PROP 3-ELECTRIC-WES-BATHROOM RENOV	0.00	35,069.00	35,069.00	0.00	0.00	35,069.00
4021 F	FL HVAC UPGRADES / WES BATHROOM * RENOVATIONS	00.0	384,000.00	384,000.00	1,804.60	31,335.90	350,859.50
HN 4027.201-05-1222	PROP 3-CONSTR MGR-WMS-BATHROOM RENOV	00.0	15,244.00	15,244.00	327.60	14,916.40	0.00
HN 4027.240-05-1222	PROP 3-ADMIN-WMS-BATHROOM RENOV	00.00	4,406.00	4,406.00	0.00	00.00	4,406.00
HN 4027.245-05-1222	PROP 3-ARCHITECT-WMS-BATHROOM RENOV	00'0	33,686.00	33,686.00	00.00	33,686.00	0.00
HN 4027.293-05-1222	PROP 3-GENL CONSTR-WMS-BATHROOM RENOV	0.00	330,268.00	330,268.00	3,214.25	00.0	327,053.75
HN 4027.294-05-1222	PROP 3-HVAC-WMS-BATHROOM RENOV	00.00	50,810.00	50,810.00	0.00	0.00	50,810.00
09/13/2023 08:30 AM						à	Page 30/32

BOCES	
Nassau I	
onsite at	
VGH UFSD	
WANTA	



To 6/30/2023				z	NUISINN
Budget	Adjustments	Adj. Budget	Expensed	Encumbered	Available
0.00	76,216.00	76,216.00	00.0	0.00	76,216.00
00.0	50,810.00	50,810.00	0.00	00.00	50,810.00
0.00	561,440.00	561,440.00	3,541.85	48,602.40	509,295.75
0.00	20,862.00	20,862.00	448.32	20,413.68	00.0
0.00	3,476.00	3,476.00	0.00	0.00	3,476.00
0.00	41,723.00	41,723.00	0.00	41,723.00	0.00
00'0	451,996.00	451,996.00	4,898.50	0.00	447,097.50

Account	Description	Budget	Adjustments	Adj. Budget	Expensed	Encumbered	Available
HN 4027.295-05-1222	PROP 3-PLUMBING-WMS-BATHROOM RENOV	0.00	76,216.00	76,216.00	0.00	00.00	76,216.00
HN 4027.296-05-1222	PROP 3-ELECTRIC-WMS-BATHROOM RENOV	0.00	50,810.00	50,810.00	0.00	0.00	50,810.00
4027 HN 4041.201-06-1222	WMS BATHROOM RENOVATIONS * PROP 3-CONSTR MGR-WHS-BATHROOM RENOV	0.00	561,440.00 20,862.00	561,440.00 20,862.00	3,541.85 448.32	48,602.40 20,413.68	509,295.75 0.00
HN 4041.240-06-1222	PROP 3-ADMIN-WHS-BATHROOM RENOV	0.00	3,476.00	3,476.00	0.00	0.00	3,476.00
HN 4041.245-06-1222	PROP 3-ARCHITECT-WHS-BATHROOM RENOV	0.00	41,723.00	41,723.00	0.00	41,723.00	0.00
HN 4041.293-06-1222	PROP 3-GENL CONSTR-WHS-BATHROOM RENOV	0,00	451,996.00	451,996.00	4,898.50	0.00	447,097.50
HN 4041.294-06-1222	PROP 3-HVAC-WHS-BATHROOM RENOV	0.00	69,538.00	69,538.00	0.00	00.0	69,538.00
HN 4041.295-06-1222	PROP 3-PLUMBING-WHS-BATHROOM RENOV	0.00	104,307.00	104,307.00	0.00	00.0	104,307.00
HN 4041.296-06-1222	PROP 3-ELECTRIC-WHS-BATHROOM RENOV	0.00	69,538.00	69,538,00	0.00	00.0	69,538.00
4041	WHS BATHROOM RENOVATIONS *	00.0	761,440.00	761,440.00	5,346.82	62,136.68	693,956.50
40	**	0.00	53,500,000.00	53,500,000.00	396,725.25	4,306,210.08	48,797,064.67
4 HN 9901.900-00-0000	BOND FUNDED PROJECTS *** TRANSFER TO GENERAL FUND	0.00	53,500,000.00 0.00	53,500,000.00 0.00	396,725.25 454,423.06	4,306,210.08 0.00	48,797,064.67 -454,423.06
9901	TRANSFERS TO OTHER FUNDS *	00.0	0.00	0.00	454,423.06	0.00	-454,423.06
66	**	00.0	00.0	0.00	454,423.06	0.00	-454,423.06
6	TRANSFERS TO OTHER FUNDS	0.00	0.00	0.00	454,423.06	0.00	-454,423.06
	Fund HNTotals:	1,479,071.61	57,095,804.22	58,574,875.83	1,165,085.12	5,417,308.46	51,992,482.25
TC 1935	PAYMENTS TO WANTAGH PUBLIC LIBRARY	2,770,950.00	0.00	2,770,950.00	2,770,950.00	0.00	0.00
1935	*	2,770,950.00	00.0	2,770,950.00	2,770,950.00	0.00	0.00
19	**	2,770,950.00	00.0	2,770,950.00	2,770,950.00	0.00	0.00
-	***	2,770,950.00	00.0	2,770,950.00	2,770,950.00	0.00	0.00
	Fund TCTotals:	2,770,950.00	0.00	2,770,950.00	2,770,950.00	0.00	0.00
V 9901.900-00-0000	TRANSFER TO GENERAL FUND	0.00	0.00	0.00	110,000.00	0.00	-110,000.00
9901	*	0.00	00.0	00.0	110,000.00	0.00	-110,000.00
V 9950.900-00-0000	TRANSFER TO CAPITAL FUND	0.00	0.00	0.00	00.0	0.00	00.0
09/13/2023 08:30 AM							Page 31/32

BOCES	
it Nassau	
onsite a	
HUFSD	
WANTAG	

Appropriation Status Detail Report By Function From 7/1/2022 To 6/30/2023



Account	Description		Budget	Adjustments	Adj. Budget	Expensed	Encumbered	Available
9950		*	0.00	00.0	0.00	0.00	0.00	0.00
66		**	0.00	0.00	0.00	110,000.00	00.0	-110,000.00
0		***	0.00	00.0	0.00	110,000.00	00.0	-110,000.00
	Fund VTotals:		00.0	0.00	0.00	110,000.00	0.00	-110,000.00
١۵	Grand Totals:		92,738,104.04	61,737,705.95	61,737,705.95 154,475,809.99	95,401,158.26	5,992,530.08	53,082,121.65

32/32

Kevenue Status Kepol	Kevenue Status Keport By Function From 1/11/2023 10 1/31/2023					
Account	Description	Budget	Adjustments	Revised Budget	Revenue Earned	Unearned Revenue
A 1001	TAXES	60,775,383,00	00.0	60,775,383.00	0.00	60,775,383.00
A 1081	PAYMENTS IN LIEU OF TAXES	1,112,991.00	00.00	1,112,991.00	00.0	1,112,991.00
A 1085	SCHOOL TAX RELIEF REIMBURSEMENT	4,500,000.00	0.00	4,500,000.00	00.0	4,500,000.00
A 1090	INTEREST & PENALTY ON TAXES	20,000.00	0.00	20,000.00	00.0	20,000.00
A 1335	STUDENT FEES & CHARGES	21,000.00	00.00	21,000.00	135.86	20,864.14
A 1488	DRIVER'S ED FEES	125,000.00	0.00	125,000.00	00.0	125,000.00
A 2389	SERVICES OTHER DISTS & GOVTS	910.00	00.0	910.00	00.0	910.00
A 2401	INTEREST	270,000.00	0.00	270,000.00	63,439.48	206,560.52
A 2440	FACILITIES USE	125,000.00	00.00	125,000.00	1,875.00	123,125.00
A 2450	COMISSIONS	1,000.00	0.00	1,000.00	2,567.78	-1,567.78
A 2701	REFUND PRIOR YRS BOCES AIDABLE EXP	110,000.00	0.00	110,000.00	00.0	110,000.00
A 2703	REFUND PRIOR YEAR'S EXPENSES	81,000.00	0.00	81,000.00	174.00	80,826.00
A 2770	UNCLASSIFIED REVENUES	7,500.00	00 0	7,500.00	2,160.00	5,340,00
A 3101	GENERAL AID	13,379,100.00	00.00	13,379,100.00	00.00	13,379,100.00
A 3101.B	EXCESS COST AID	3,300,000.00	00.00	3,300,000.00	0.00	3,300,000.00
<u>A 3102</u>	LOTTERY AID	2,450,000.00	00.0	2,450,000.00	0.00	2,450,000.00
<u>A 3102.B</u>	VLT LOTTERY AID	600,000.00	00.00	600,000.00	0.00	600,000.00
<u>A 3103</u>	BOCES AID	1,800,000.00	00.00	1,800,000.00	0.00	1,800,000.00
A 3104	TUITION AID	100,000.00	00.00	100,000.00	0.00	100,000.00
A 3260	TEXTBOOK AID	175,500.00	00.00	175,500.00	0.00	175,500.00
A 3262	COMPUTER SOFTWARE AID	41,500.00	00.00	41,500.00	0.00	41,500.00
<u>A 3262.B</u>	COMPUTER HARDWARE AID	36,900.00	00.00	36,900.00	0.00	36,900.00
<u>A 3263</u>	LIBRARY & A.V. AID	17,000.00	00.0	17,000.00	0.00	17,000.00
A 4601	MEDICAID MANAGEMENT	20,000.00	00.0	20,000.00	5,216.28	14,783.72
A 5031	INTERFUND TRANSFERS	52,762.00	0.00	52,762.00	0.00	52,762.00
	A Totals:	89,122,546.00	0.00	89,122,546.00	75,568.40	89,046,977.60
C 2401	INTEREST	0.00	0.00	0.00	2,056.76	-2,056.76
	C Totals:	0.00	0.00	0.00	2,056.76	-2,056.76
F 3289	STATE AID - SUMMER PROGRAMS	0.00	0.00	0.00	4,306.00	-4,306.00
F 3289 TRC 23	TRACT (22/23)	0.00	0.00	0.00	16,422.00	-16,422.00
	F Totals:	0.00	00.0	0.00	20,728.00	-20,728.00
09/13/2023 08:27 AM						Page 1/2

NUISINN

WANTAGH UFSD onsite at Nassau BOCES

¹²

BOCES	
sau BO	
at Nass	
onsite a	
UFSD (
VANTAGH	
WAN	



Grand Totaks: 89,122,546.00 00 89,122,546.00 92,353.16 89,024,122.44	89,122,546.00 89,122,546.00	Description	uoi		Budget	Adjustments	Revised Budget	Revenue Earned	Unearned Revenue
				Grand Totals:	89,122,546.00	0.00	89,122,546.00	98,353.16	89,024,192.84

212

VANTAGH UFSD onsite at Nassau BOCES	Revenue Status Report By Function From 7/1/2022 To 6/30/2023
WANTAGH (Revenue Status

NUISIAN

Account	Description	Budget	Adjustments	Revised Budget	Revenue Earned	Unearned Revenue
A 1001	TAXES	58,591,702.00	243,843.00	58,835,545.00	58,835,545.00	0.0
A 1081	PAYMENTS IN LIEU OF TAXES	1,073,500.00	0.00	1,073,500,00	1,090,718.36	-17,218.36
<u>A 1085</u>	SCHOOL TAX RELIEF REIMBURSEMENT	5,050,000.00	-243,843.00	4,806,157.00	4,806,157.00	0.00
A 1090	INTEREST & PENALTY ON TAXES	15,000.00	0.00	15,000.00	7,316.31	7,683.69
A 1335	STUDENT FEES & CHARGES	21,000.00	00 0	21,000.00	2,805.87	18,194.13
A 1488	DRIVER'S ED FEES	125,000.00	0.00	125,000.00	61,683.65	63,316.35
A 2389	SERVICES OTHER DISTS & GOVTS	910.00	0.00	910.00	1,750.00	-840.00
A 2401	INTEREST	25,000.00	0.00	25,000.00	558,954.72	-533,954.72
<u>A 2440</u>	FACILITIES USE	125,000.00	0.00	125,000.00	130,865.82	-5,865.82
<u>A 2450</u>	COMISSIONS	1,000.00	0.00	1,000.00	4,317.12	-3,317.12
A 2650	SALE OF SCRAP & EXCESS MATERIALS	0.00	0.00	00.0	152.00	-152.00
A 2684	WORKERS' COMP RECOVERIES	00.00	0.00	0.00	17,649.17	-17,649.17
<u>A 2701</u>	REFUND PRIOR YRS BOCES AIDABLE EXP	110,000.00	0.00	110,000.00	170,702.89	-60,702.89
A 2703	REFUND PRIOR YEAR'S EXPENSES	81,000.00	0.00	81,000.00	253,103.76	-172,103.76
A 2705	GIFTS & DONATIONS	0.00	1,000.00	1,000.00	5,690.62	-4,690.62
A 2770	UNCLASSIFIED REVENUES	7,500.00	0.00	7,500.00	37,296.41	-29,796.41
<u>A 2771</u>	FOREST LAKE BOCES PROGRAMS	0.00	0.00	0.00	4,195.00	-4,195.00
<u>A 2772</u>	MANDALAY BOCES PROGRAMS	0.00	0.00	0.00	6,150.00	-6,150.00
A 2774	WES BOCES PROGRAMS	0.00	0.00	0.00	1,595.00	-1,595.00
A 3101	GENERAL AID	11,132,500.00	0.00	11,132,500.00	9,815,501.46	1,316,998.54
<u>A 3101.B</u>	EXCESS COST AID	3,200,000.00	0.00	3,200,000.00	3,409,070.00	-209,070.00
A 3102	LOTTERY AID	2,450,000.00	0.00	2,450,000.00	3,135,328.25	-685,328.25
A 3102.B	VLT LOTTERY AID	600,000.00	0.00	600,000.00	698,519.29	-98,519.29
A 3103	BOCES AID	1,500,000.00	0.00	1,500,000.00	1,815,739.00	-315,739.00
A 3104	TUITION AID	100,000.00	0.00	100,000.00	68,567.00	31,433.00
A 3260	TEXTBOOK AID	174,000.00	0.00	174,000.00	173,760.00	240.00
A 3262	COMPUTER SOFTWARE AID	41,500.00	0.00	41,500.00	41,540.00	-40.00
A 3262.B	COMPUTER HARDWARE AID	35,000.00	0.00	35,000.00	35,231.00	-231.00
A 3263	LIBRARY & A.V. AID	17,000.00	0.00	17,000.00	17,331.00	-331.00
A 3289.SLG	OTHER STATE AID-SPECIAL LEGISLATIVE GRANTS	0.00	0.00	0.00	183,384.00	-183,384.00
A 4601	MEDICAID MANAGEMENT	20,000.00	0.00	20,000.00	66,224.80	-46,224.80
<u>A 5031</u>	INTERFUND TRANSFERS	110,000.00	0.00	110,000.00	660,830.53	-550,830.53

09/13/2023 08:29 AM

Page

14

OCES	
ssau B(
te at Na	
FSD onsi	
AGH UF	
WANT	

Revenue Status Report By Function From 7/1/2022 To 6/30/2023



A Totalis A Totalis A Gene, ST. 100 A (A) (A) (A) (A) (A) (A) (A) (A) (A) (A	Account	Description	Budget	Adjustments	Revised Budget	Revenue Earned	Unearned Revenue
TYPE A LUNCH SALES 00 00 000 364, 197, 00 364 TYPE A LUNCH SALES 000 000 000 366650 384 TYPE A LUNCH SALES 000 000 000 366650 384 TYPE A LUNCH STREMENT 000 000 000 557307 384 STATE LUNCH REMENTSEMENT 000 000 000 557307 384 STATE LUNCH REMENTSEMENT 000 000 000 557307 384 STATE LUNCH REMENTSEMENT 000 000 000 557307 384 STATE REMENTSEMENT 000 000 000 000 3674034 384 STATE LUNCH REMENTSEMENT 000 000 000 000 2973269 374 STATE LUNCH REMENTSEMENT 000 000 000 2973269 374 STATE LUNCH REMENTSEMENT 000 000 000 2973269 374 STATE LUNCH REMENTSEMENT 000 000 000 000 21373269		A Totals:	84,606,612.00	1,000.00	84,607,612.00	86,117,675.03	-1,510,063.03
TYPE A BREAKTAST SALES 000	C 1440	TYPE A LUNCH SALES	0.00	0.00	0.00	354,197.00	-354,197.00
International 000 000 265,305,4 286 International 5171 EREAKTAST REIMBURSEMENT 0.00 0.00 65,7397 265 STATE EREAKTAST REIMBURSEMENT 0.00 0.00 0.00 65,7397 265 STATE EREAKTAST REIMBURSEMENT 0.00 0.00 0.00 1014.00 265,7337 265 STATE EREAKTAST REIMBURSEMENT 0.00 0.00 0.00 1014.00 267,733 265 STATE EREAKTAST REIMBURSEMENT 0.00 0.00 0.00 2010 201 STATE EREAKTAST REIMBURSEMENT 0.00 0.00 0.00 211729.60 211 STATE EREAKTAST REIMBURSEMENT 0.00 0.00 0.00 211729.60 212 STATE PREAKTAST REIMBURSEMENT 0.00 0.00 0.00 211729.60 212 STATE PREAKTAST REIMBURSEMENT 0.00 0.00 211778.60 212 STATE PREAKTAST REIMBURSEMENT 0.00 0.00 211778.60 212 STATE PREAKTAST REIMBURSEMENT 0.00 0.00	C 1441	TYPE A BREAKFAST SALES	0.00	00.0	0.00	35,065.00	-35,065.00
INTEREST 000 000 657397 4 TATE LUNCH REMURSEMENT 000 000 657397 4 STATE LUNCH REMURSEMENT 000 000 657397 4 STATE LUNCH REMURSEMENT 000 000 657397 4 STATE ENRISEMENT 000 000 000 101400 4 STATE ERRAUESTREMUSEMENT 000 000 000 211739.00 4 FEDERAL AID - SURPLUS FOOD 000 000 000 211739.00 4 REFELAID - SURPLUS FOOD 000 000 000 211739.00 4 INTERTUNCH REMOURSEMENT 000 000 000 211739.00 4 REFELAID - SURPLUS FORM 000 000 000 211739.00 4 REFELAID Alheic Association- Sociat 000 000 2000 2000 223000 23131.00 23131.00 23131.00 23131.00 23131.00 23131.00 23131.00 23131.00 23131.00 23131.00 23131.00 <td><u>C 1445</u></td> <td>OTHER FOOD SALES</td> <td>0.00</td> <td>00.00</td> <td>0.00</td> <td>285,305.34</td> <td>-285,305.34</td>	<u>C 1445</u>	OTHER FOOD SALES	0.00	00.00	0.00	285,305.34	-285,305.34
STATE LUNCH REIMBURSEMENT 0.00 0.00 0.00 0.00 0.4400 STATE LUNCH REIMBURSEMENT 0.00 0.00 0.00 0.00 0.00 1.4104.00 1.410 FEDERAL ALD: SURPLUS FINDUNCERNENT 0.00 0.00 0.00 0.00 21/7.25.00 21 FEDERAL ALD: SURPLUS FOOD 0.00 0.00 0.00 0.00 39.740.34 55 FEDERAL ALD: SURPLUS FOOD 0.00 0.00 0.00 20.00 31.741 55 FEDERAL ALD: SURPLUS FOOD 0.00 0.00 0.00 20.00 31.741 TERFAL BRUNCKSEMENT 0.00 0.00 0.00 20.00 31.741 55 TERFAL BRUNCKSEMENT 0.00 0.00 0.00 20.00 31.741 55 31.741 55 31.741 55 31.741 55 31.741 55 31.741 55 31.741 55 31.741 55 31.741 55 31.741 55 31.741 55 31.741 55 31.741 <td>C 2401</td> <td>INTEREST</td> <td>0.00</td> <td>0.00</td> <td>0.00</td> <td>6,573.97</td> <td>-6,573.97</td>	C 2401	INTEREST	0.00	0.00	0.00	6,573.97	-6,573.97
STATE BREAKFAST REIMBURSEMENT 0.00 0.00 1014.00 1014.00 1014.00 1014.00 1014.00 1014.00 1014.00 1014.00 1014.00 1014.00 1014.00 1014.00 1014.00 201	C 3190	STATE LUNCH REIMBURSEMENT	0.00	0.00	0.00	8,488.00	-8,488.00
FEDERAL LUNCH REINBURSEMENT 0.00 0.00 2.11.728.56 2.21 FEDERAL LUNCH REINBURSEMENT 0.00 0.00 0.01 0.01 2.17.28.56 2.31 FEDERAL JUNCH REINBURSEMENT 0.00 0.00 0.00 0.00 5.40.34 -5.40.34 FEDERAL JUNCH REINBURSEMENT 0.00 0.00 0.00 0.00 2.47.29.56 -5.60 TEDERAL ATENCYST REINBURSEMENT 0.00 0.00 0.00 0.00 2.47.205.66 -5.60 0.7010 Atheir Association- Fothal 0.00 0.00 0.00 2.47.205.66 -2.60 0.7011 Atheir Association- Fothal 0.00 0.00 0.00 2.47.205.66 -2.60 0.7012 Atheir Association- Fothal 0.00 0.00 0.00 2.47.205.60 -2.60 0.7011 Atheir Association- Fothal 0.00 0.00 0.00 2.47.205.60 -2.60 0.7012 Atheir Association- Fothal 0.00 0.00 0.00 2.70.00 -7.200 0.711 Athe	C 3192	STATE BREAKFAST REIMBURSEMENT	0.00	0.00	0.00	1,014.00	-1,014.00
FEDERAL AID - SURPLUS FOOD 000 000 000 090 09740.34 -56 FEDERAL AID - SURPLUS FOOD 000 0.00	C 4190	FEDERAL LUNCH REIMBURSEMENT	0.00	0.00	0.00	211,729.50	-211,729.50
FEDERAL BREAKFAST REIMBURSEMENT 0.00 0.00 0.00 0.3723,50 33 TEDERAL BREAKFAST REIMBURSEMENT 0.00 0.00 0.00 0.00 0.3723,50 33 INTERFUND TRANSFERS 0.00 0.00 0.00 1.200,046,51 1.200 204 208 200 Athletic Association- Baseball 0.00 0.00 0.00 0.00 1.200,046,51 -1.200 Athletic Association- Baseball 0.00 0.00 0.00 0.00 218(600 -20 Athletic Association- Baseball 0.00 0.00 0.00 0.00 218(600 -20 Athletic Association- Sociation- Sociation	C 4191	FEDERAL AID - SURPLUS FOOD	0.00	0.00	00'0	59,740.34	-59,740.34
INTERFUND TRANSFERS 0.00 0.00 204,209.86 200 C Totals: 0.00 0.00 0.00 2,400.86 200 Athletic Association - Baseball 0.00 0.00 0.00 2,416.00 2.00 Athletic Association - Football 0.00 0.00 0.00 2,1816.00 2.0 Athletic Association - Sociation - Football 0.00 0.00 0.00 0.00 2,1816.00 2.0 Athletic Association - Sociation - Sociatio	C 4192	FEDERAL BREAKFAST REIMBURSEMENT	0.00	0.00	0.00	33,723.50	-33,723.50
C Totals: 0.00 0.00 1,200,046.51 1,200 Athletic Association- Feotball 0.00 0.00 1,200,046.51 1,200 Athletic Association- Feotball 0.00 0.00 0.00 21,816.00 -22 Athletic Association- Feotball 0.00 0.00 0.00 21,816.00 -22 Athletic Association- Societ 0.00 0.00 0.00 0.00 21,816.00 -22 Athletic Association- Societ 0.00 0.00 0.00 0.00 20,810.0 -22 Athletic Association- Societ 0.00 0.00 0.00 103.00 -22 <t< td=""><td>C 5031</td><td>INTERFUND TRANSFERS</td><td>0.00</td><td>00.00</td><td>0.00</td><td>204,209.86</td><td>-204,209.86</td></t<>	C 5031	INTERFUND TRANSFERS	0.00	00.00	0.00	204,209.86	-204,209.86
Athletic Association- Baseball 0.00 0.00 21316.00 -2 Athletic Association- Football 0.00 0.00 2008.00 -2 Athletic Association- Football 0.00 0.00 200 528.00 -2 Athletic Association- Soccer 0.00 0.00 0.00 528.00 -2 Athletic Association- Socter 0.00 0.00 0.00 20.00 23.00 -2 Athletic Association- Socter 0.00 0.00 0.00 2000 23.00 -2 Athletic Association- Soften 0.00 0.00 0.00 17.000 -2 Athletic Association- Soften 0.00 0.00 0.00 23.317.41 -3 Athletic Association- Soften 0.00 0.00 0.00 175.00 -3 Athletic Association- Soften 0.00 0.00 0.00 175.00 -3 Athletic Association- Wrestling 0.00 0.00 0.00 175.00 -7 Class of 2025 Class of 2023 0.00 0		C Totals:	0.00	0.00	0.00	1,200,046.51	-1,200,046.51
Athletic Association- Football 0.00 0.00 20,008.00 -20 Athletic Association- Societ 0.00 0.00 528.00 528.00 528.00 528.00 528.00 528.00 528.00 528.00 528.00 528.00 60.00 0.00 0.00 528.00 703.00 103.00 103.00 103.00 528.00 703.00 528.00 703.00 528.00 703.00 207.00 103.00 207.00 277	CM 2770.700.1	Athletic Association- Basebail	0.00	0.00	00.0	21,816.00	-21,816.00
Athletic Association - Soccer 0.00 0.00 528.00 Athletic Association - Soccer 0.00 0.00 103.00 Athletic Association - Socthal 0.00 0.00 103.00 Athletic Association - Softhal 0.00 0.00 103.00 Athletic Association - Softhal 0.00 0.00 227.00 Athletic Association - Swimming- Boys 0.00 0.00 103.00 Athletic Association - Winning- Boys 0.00 0.00 103.00 Athletic Association - Winning- Boys 0.00 0.00 103.00 Athletic Association - Winning- Boys 0.00 0.00 103.00 Class of 2025 0.00 0.00 0.00 175.00 Class of 2025 0.00 0.00 0.00 175.00 Class of 2025 0.00 0.00 0.00 175.00 Class of 2023 0.00 0.00 0.00 175.00 DECA DECA 0.00 0.00 0.00 175.00 Class of 2023 DECA 0.00 <	CM 2770.700.4	Athletic Association- Football	0.00	0.00	0.00	20,008.00	-20,008.00
Athletic Association- Softball 0.00 0.00 103.00 Athletic Association- Swimming- Boys 0.00 0.00 1200.00 227.00 Athletic Association- Wirestling 0.00 0.00 0.00 1.200.00 277.00 Athletic Association-Wrestling 0.00 0.00 0.00 1.200.00 277.00 Athletic Association-Wrestling 0.00 0.00 0.00 0.00 1.75.00 Class of 2025 0.00 0.00 0.00 0.00 1.75.00 1.75.00 Class of 2025 0.00 0.00 0.00 0.00 1.75.00 2.77.00 Class of 2025 0.00 0.00 0.00 0.00 1.75.00 2.77.00 Class of 2025 0.00 0.00 0.00 0.00 1.75.00 3.13.1.00 -3 Class of 2024 0.00 0.00 0.00 0.00 1.79.88.27 -1 Class of 2023 DECA 0.00 0.00 0.00 31.331.00 -3 DECA Euture	CM 2770.700 9	Athletic Association- Soccer	0.00	0.00	0.00	528.00	-528.00
Athletic Association - Swimming- Boys 0.00 0.00 227.00 Athletic Association - Wrestling 0.00 0.00 1,200.00 Athletic Association - Wrestling 0.00 0.00 0.00 1,200.00 Athletic Association - Wrestling 0.00 0.00 0.00 1,200.00 Class of 2025 0.00 0.00 0.00 0.00 3,317.41 Class of 2025 0.00 0.00 0.00 0.00 175.00 Class of 2024 0.00 0.00 0.00 175.982.77 Class of 2025 0.00 0.00 0.00 175.982.77 Class of 2025 0.00 0.00 0.00 175.982.77 Decret 1.00 0.00 0.00 0.00 16.90.956.13 Uture Business	CM 2770.701.0	Athletic Association- Softball	00'0	00.0	00'0	103.00	-103,00
Athletic Association-Wrestling 0.00 0.00 1,200.00 Class of 2027 0.00 0.00 0.00 3,317.41 Class of 2026 0.00 0.00 0.00 3,317.41 Class of 2025 0.00 0.00 0.00 3,317.41 Class of 2025 0.00 0.00 0.00 175.00 Class of 2025 0.00 0.00 0.00 175.983.27 Class of 2025 0.00 0.00 0.00 17.983.27 DECA 0.00 0.00 0.00 31.331.00 DECA 0.00 0.00 0.00 31.31.00 Inture Business Leaders of America 0.00 0.00 1.510.00 General Organization-Student G.O. Fund 0.00 0.00 45.66.13 Interest Income 0.00 0.00<	CM 2770.701.1	Athletic Association- Swimming- Boys	0.00	0.00	0.00	227.00	-227.00
Class of 2027 0.00 0.00 3,317,41 Class of 2026 0.00 0.00 175,00 175,00 Class of 2025 0.00 0.00 0.00 175,00 175,00 Class of 2025 0.00 0.00 0.00 175,00 175,00 175,00 Class of 2024 0.00 0.00 0.00 0.00 31,31,00 31,31,00 Class of 2023 0.00 0.00 0.00 0.00 31,331,00	CM 2770.701.4	Athletic Association-Wrestling	0.00	0.00	0.00	1,200.00	-1,200.00
Class of 2026 0.00 0.00 175.00 Class of 2025 0.00 0.00 270.00 Class of 2024 0.00 0.00 270.00 Class of 2024 0.00 0.00 0.00 270.00 Class of 2024 0.00 0.00 0.00 17,988.27 Class of 2023 0.00 0.00 0.00 31,331.00 DECA 0.00 0.00 0.00 31,331.00 DECA 0.00 0.00 0.00 31,331.00 DECA 0.00 0.00 0.00 31,331.00 Tutue Business Leaders of America 0.00 0.00 0.00 31,331.00 DECA 0.00 0.00 0.00 0.00 31,331.00 General Organization-Student G.O. Fund 0.00 0.00 0.00 4,569.64 General Store 0.00 0.00 0.00 0.00 4,566.13 Interest Income 0.00 0.00 0.00 0.00 4,256.13 Interest Income 0.00 0.00 0.00 2,330.00 Key Club <td< td=""><td>CM 2770.701.9</td><td>Class of 2027</td><td>0.00</td><td>00.00</td><td>00.0</td><td>3,317,41</td><td>-3,317.41</td></td<>	CM 2770.701.9	Class of 2027	0.00	00.00	00.0	3,317,41	-3,317.41
Class of 2025 0.00 0.00 270.00 Class of 2024 0.00 0.00 270.00 Class of 2024 0.00 0.00 0.00 270.00 Class of 2023 0.00 0.00 0.00 31,331.00 Class of 2023 0.00 0.00 0.00 31,331.00 DECA 0.00 0.00 0.00 31,331.00 DECA 0.00 0.00 0.00 31,331.00 DECA 0.00 0.00 0.00 31,331.00 Puture Business Leaders of America 0.00 0.00 0.00 332.00 General Organization-Student G.O. Fund 0.00 0.00 0.00 45,059.64 General Store 0.00 0.00 0.00 45,059.64 Interest Income 0.00 0.00 0.00 45,059.64 Interest Income 0.00 0.00 0.00 23,050.00 Key Club 0.00 0.00 0.00 0.00 2,330.00 Key Club 0.00	CM 2770.702.0	Class of 2026	0.00	00.0	0.00	175.00	-175.00
Class of 2024 0.00 0.00 17,988.27 Class of 2023 0.00 0.00 31,331.00 DECA 0.00 0.00 0.00 34,331.00 DECA 0.00 0.00 0.00 34,331.00 DECA 0.00 0.00 0.00 34,00 Future Business Leaders of America 0.00 0.00 1,510.00 General Organization-Student G.O. Fund 0.00 0.00 4,505.64 General Store 0.00 0.00 0.00 4,556.13 Interest Income 0.00 0.00 0.00 4,256.13 Interest Income 0.00 0.00 0.00 2,330.00 Key Club 0.00 0.00 0.00 2,330.00 Model Congress 0.00 0.00 0.00 2,330.00	CM 2770.702.1	Class of 2025	0.00	0.00	0.00	270.00	-270.00
Class of 2023 0.00 0.00 31,331.00 DECA 0.00 0.00 31,331.00 DECA 0.00 0.00 0.00 392.00 Future Business Leaders of America 0.00 0.00 1,510.00 392.00 Future Business Leaders of America 0.00 0.00 0.00 45,059.64 General Organization-Student G.O. Fund 0.00 0.00 0.00 4,506.13 Interest Income 0.00 0.00 0.00 0.00 4,256.13 Interest Income 0.00 0.00 0.00 2,330.00 Key Club 0.00 0.00 0.00 2,330.00 Model Congress 0.00 0.00 0.00 1,08.00	CM 2770.702.2	Class of 2024	0.00	00.0	0.00	17,988.27	-17,988.27
DECA 0.00 0.00 392.00 Future Business Leaders of America 0.00 0.00 1,510.00 Future Business Leaders of America 0.00 0.00 1,510.00 General Organization-Student G.O. Fund 0.00 0.00 4,5059.64 General Store 0.00 0.00 0.00 4,256.13 Interest Income 0.00 0.00 0.00 5,330.00 Key Club 0.00 0.00 0.00 3,596.00 Model Congress 0.00 0.00 0.00 108.00	CM 2770.702.3	Class of 2023	0.00	0.00	0.00	31,331.00	-31,331.00
Future Business Leaders of America 0.00 0.00 1,510.00 General Organization-Student G.O. Fund 0.00 0.00 0.00 45,059.64 General Store 0.00 0.00 0.00 45,059.64 - Interest Income 0.00 0.00 0.00 4,256.13 Interest Income 0.00 0.00 0.00 531.72 International Thespain Honor 0.00 0.00 0.00 2,330.00 Key Club 0.00 0.00 0.00 3,596.00 Model Congress 0.00 0.00 0.00 108.00	CM 2770.702.7	DECA	0.00	0.00	0.00	392.00	-392.00
General Organization-Student G.O. Fund 0.00 0.00 45,059,64 L General Store 0.00 0.00 0.00 4,256.13 Interest Income 0.00 0.00 0.00 631.72 International Thespain Honor 0.00 0.00 0.00 5,330.00 Key Club 0.00 0.00 0.00 3,596.00 Model Congress 0.00 0.00 0.00 108.00	CM 2770.702.9	Future Business Leaders of America	0.00	0.00	0.00	1,510.00	-1,510.00
General Store 0.00 0.00 4,256.13 Interest Income 0.00 0.00 631.72 International Thespain Honor 0.00 0.00 0.00 531.72 Key Club 0.00 0.00 0.00 3,596.00 Model Congress 0.00 0.00 0.00 108.00	CM 2770.703.2	General Organization-Student G.O. Fund	0.00	00.0	0.00	45,059.64	-45,059.64
Interest Income 0.00 0.00 631.72 International Thespain Honor 0.00 0.00 631.72 Key Club 0.00 0.00 2,330.00 Model Congress 0.00 0.00 3,556.00	CM 2770.703.4	General Store	0.00	00.00	0.00	4,256.13	-4,256.13
International Thespain Honor 0.00 0.00 2,330.00 Key Club 0.00 0.00 3,596.00 Model Congress 0.00 0.00 0.00 3,596.00	CM 2770.703.5	Interest Income	0.00	0.00	0.00	631.72	-631.72
Key Club 0.00 0.00 3,596.00 Model Congress 0.00 0.00 108.00	CM 2770.703.7	International Thespain Honor	0.00	00.0	0.00	2,330.00	-2,330.00
Model Congress 0.00 0.00 108.00 108.00	CM 2770.704.0	Key Club	0.00	0.00	0.00	3,596.00	-3,596.00
	CM 2770.704.2	Model Congress	0.00	0.00	0.00	108.00	-108.00

BOCES	
BO	
Vassau	
atl	
onsite	
UFSD	
TAGH	
WAN	

Revenue Status Report By Function From 7/1/2022 To 6/30/2023

1	1	Z	-	
		ע 2		
		Z		

Account	Description	Budget	Adjustments	Revised Budget	Revenue Earned	Unearned Revenue
CM 2770.704.3	Music Organization- Band	0.00	0.00	0.00	51,137.00	-51,137.00
CM 2770.704.4	Music Organization- Chorus	00'0	0.00	00.00	58,292.42	-58,292.42
CM 2770.704.5	Music Organization- Orchestra	0.00	0.00	0.00	41,300.63	-41,300.63
CM 2770.704.6	Music Organization- Tri-M Honor Society	0.00	0.00	0.00	940.00	-940.00
CM 2770.704.8	Nat'l Art Honor Society	0.00	0.00	0.00	2,890.00	-2,890.00
CM 2770.704.9	Nat'l Bus Honor Society	0.00	0.00	0.00	665.00	-665.00
CM 2770.705.0	Nat'l English Honor Society	0.00	0.00	0.00	753.31	-753.31
CM 2770.705.1	Nat'l Honor Society	0.00	0.00	0.00	2,360.00	-2,360.00
CM 2770.705.5	Science Olympiad	0.00	00.00	0.00	230.00	-230,00
CM 2770.705.6	Science National Honor Society	0.00	0.00	0.00	250.00	-250.00
CM 2770 705.8	Sportsnite	0.00	0.00	0.00	8,358.75	-8,358.75
CM 2770.705.9	Theatre Arts	0.00	0.00	0.00	29,460.18	-29,460.18
CM 2770.706.0	W.A.R.R.	00'0	0.00	0.00	79.00	-79.00
CM 2770.706.2	Warrior Wellness	0.00	0.00	0.00	106.00	-106.00
CM 2770.706.3	World Food Club	0.00	0.00	0.00	1,164.33	-1,164.33
CM 2770.706.6	Class of 2028	0.00	0.00	0.00	1,700.84	-1,700.84
CM 2770 706.7	Green Thumbs	0.00	0.00	0.00	-1.86	1.86
CM 2770.706.8	e -Sports Club	0.00	0.00	0.00	540.00	-540.00
CM 2770.706.9	Class of 2029	0.00	0.00	0.00	9,538.34	-9,538.34
CM 2770.707.0	Health Occupation Students of America	0.00	0.00	0.00	150.00	-150.00
CM 2770.750.3	M.S. Dance Team	0.00	00.00	0.0	650.00	-650.00
CM 2770.750.4	M.S., Drama Club	0.00	0.00	0.00	30,277.01	-30,277.01
CM 2770.750.5	M.S. General Store	0.00	0.00	0.00	11,270.77	-11,270.77
CM 2770.750.6	M.S. Home & Careers	0.00	0.00	0.00	144.00	-144.00
CM 2770.750.7	M.S. Yearbook	0.00	00.0	0.00	40,135.00	-40,135.00
CM 2770.751.0	M.S. Student Council	0.00	00.00	0.00	600.00	-600.00
CM 2770.751.1	M.S. Tri-M Honor Society	0.00	0.00	0.00	18,745.00	-18,745.00
	CM Totals:	0.00	0.00	0.0	466,582.89	-466,582.89
CM2 270.51	GIFTS AND DONATIONS-NCSBO SCHOLARSHIP	0.00	0.00	0.00	77.97	77.97
	CM2 Totals:	0.00	0.00	0.00	77.97	77.97
F 3289	STATE AID - SUMMER PROGRAMS	0.00	-7,454.00	-7,454.00	396,800.21	-404,254.21
09/13/2023 08:29 AM						Page 3/4

NANTAGH UFSD onsite at Nassau BOCES	ue Status Report By Function From 7/1/2022 To 6/30/2023
WANTAGH	Revenue Sta

NUISIAN

Account	Description	Budget	Adjustments	Revised Budget	Revenue Earned	Unearned Revenue
F 3289.SBL.22	SEAL OF BILITERACY (21/22)	0.00	00.0	00.0	2,400.00	-2,400.00
F 3289.TRC.23	TRACT (22/23)	66,938.00	0.00	66,938.00	60,742.00	6,196.00
F 3289.UPK	OTHER STATE AID-UNIVERSAL PRE-K (GSPS)	0.00	0.00	0.00	230,040.00	-230,040.00
F 4256.230.03.2	SEC 611 (22/23)	0.00	0.00	00.00	726,490.00	-726,490.00
F 4256.230.03.3	SEC 619 (22/23)	0.00	00*00	00'0	43,036.00	-43,036.00
F 4289	OTHER FEDERAL AID - UNIVERSAL PRE-K	0.00	00'0	00.00	442,007.47	-442,007.47
F 4289LO.TI	ARP FUNDS-LOST INSTRUCTIONAL TIME	0.00	0.00	0.00	271,211.63	-271,211.63
F 4289SS.CH	ARP FUNDS-SUMMER SCHOOL PROGRAM	0.00	0.00	0.00	46,251.00	-46,251.00
F 4289.220.14.7	TITLE 2A (21/22)	0.00	0.00	00'0	37,533.00	-37,533.00
F 5031	INTERFUND TRANSFERS	0.00	0.00	0.00	221,667.47	-221,667.47
	F Totals:	66,938.00	-7,454.00	59,484.00	2,478,178.78	-2,418,694.78
HN 5031	REVENUE FROM GENERAL FUND	0.00	00'0	0.00	3,036,000.00	-3,036,000.00
	HN Totals:	0.00	0.00	0.00	3,036,000.00	-3,036,000.00
TC 1001	PROPERTY TAX RECEIPTS FROM TOH	2,770,950.00	0.00	2,770,950.00	2,770,950.00	0.00
	TC Totals:	2,770,950.00	0.00	2,770,950.00	2,770,950.00	0.00
	Grand Totals:	87,444,500.00	-6,454.00	87,438,046.00	96,069,511.18	-8,631,465.18

4/4



Account	Description	Debits	Credits
2001	CASH CHECKING TD BANK **20	2,014,259.37	0.00
2001PAY	CASH CHECKING TD BANK **53 payroll	1,095.34	0.00
2001TA	CASH CHECKING TD BANK **29 trust and agency	39,858.49	0.00
2002	CASH DEPOSIT ACCOUNT TD BANK **02	961,704.08	0.00
2008	CASH ONLINE DEPOSITS	275,004.66	0.00
2009	TD RISK RETENTION	23,642.97	0.00
2011	CASH DEPOSIT ACCOUNT NYCLASS	9,032,365.85	0.00
2012	CASH DEPOSIT ACCOUNT HANOVER	513,141.67	0.00
210	PETTY CASH	0.00	54.89
250	TAXES RECEIVABLE, CURRENT	1,082,806.16	0.00
3801	DUE FROM WEE FRIENDS NURSERY SCHOOL	0.00	1,833.21
3802	ACCOUNTS RECEIVABLE (FACILITIES)	2,600.00	0.00
3803	ACCOUNTS RECEIVABLE BENEFITS GROUP INSURANCE	15,855.76	0.00
3911	DUE FROM CAPITAL H-FUND	579,764.85	0.00
3913	DUE FROM LUNCH FUND	943,929.75	0.00
3914	DUE FROM FEDERAL FUND	647,484.50	0.00
410	DUE FROM STATE & FEDERAL GOV'TS	1,331,361.90	0.00
440	DUE FROM OTHER GOV'TS	9,383.43	0.00
510	ESTIMATED REVENUES	89,122,546.00	0.00
521	ENCUMBRANCES	18,861,574.51	0.00
522	EXPENDITURES	3,634,725.31	0.00
599	APPROPRIATED FUND BALANCE	947,183.00	0.00
600	ACCOUNTS PAYABLE	5,542.37	0.00
601	ACCRUED LIABILITIES	0.00	537,619.17
6301	DUE TO CAPITAL FUND	0.00	3,036,000.00
6307	DUE TO CUSTODIAL FUND	471,108.34	0.00
631	DUE TO OTHER GOV'TS	0.00	195,220.09
632	DUE TO TEACHERS' RETIREMENT SYSTEM	0.00	4,067,677.31
637	DUE TO EMPLOYEES' RETIREMENT SYSTEM	0.00	260,126.00
687	COMPENSATED ABSENCES	0.00	47,934.62
691	DEFERRED REVENUES	0.00	15,028.78
718.1	EMPLOYEE RETIREMENT ERS	0.00	8,215.17
718.2	EMPLOYEE RETIREMENT TRS	0.00	2,346.35
720.1	GROUP INSURANCE MEDICAL ACTIVE EMPLOYEES and LOA	26,818.49	0.00
720.10	LIFE INSURANCE	0.00	532.14
720.11	GROUP INSURANCE AFLAC	0.00	5,785.15
720.2	GROUP INSURANCE MEDICAL RETIREES	0.00	31,943.87
720.3	GROUP INSURANCE MEDICAL SURVIVING SPOUSES	49,564.68	0.00
720.4	GROUP INSURANCE MEDICAL COBRA	13,803.28	0.00
720.5	DENTAL	0.00	2,584.13
720.6	GROUP INSURANCE EXCESS MAJOR MEDICAL	0.00	10,773.74
720.8	FLEXIBLE SPENDING ACCOUNT - MEDICAL	0.00	1,204.36
720.9	CSEA VISION	353.94	0.00
721	NYS INCOME TAX	243.29	0.00
722	FEDERAL INCOME TAX	872.45	0.00
726FICA	FICA TAX	485.18	0.00
9/11/2023 11:26	AM		



Account	Description	Debits	Credits
A 726MED	MEDICARE TAX	113.47	0.00
727.1	ERS RETIREMENT LOAN	0.00	4,366.00
738.FL2023	FIELD TRIPS-FL CLASS OF 2023	303.84	0.00
738.FL2024	FIELD TRIPS-FL CLASS OF 2024	0.00	557.58
738.FL2025	FIELD TRIPS-FL CLASS OF 2025	0.00	532.47
738.FL2026	FIELD TRIPS-FL CLASS OF 2026	0.00	166.42
738.FL2027	FIELD TRIPS-FL CLASS OF 2027	48.41	0.00
738.FL2028	FIELD TRIPS-FL CLASS OF 2028	132.40	0.00
738.FLBLDG	FIELD TRIPS-FL BUILDING WIDE	0.00	3.32
738.GUIDANCE	STUDENT DEPOSITS-GUIDANCE	0.00	24,731.40
738.HORIZONS	FIELD TRIPS-HORIZONS	0.00	52.00
738.LIFESKILL	LIFE SKILLS PROGRAM	0.00	2,477.98
738.MES2023	FIELD TRIPS-MES CLASS OF 2023	0.00	389.30
738.MES2024	FIELD TRIPS-MES CLASS OF 2024	0.00	27.22
738.MES2025	FIELD TRIPS-MES CLASS OF 2025	0.00	88.59
738.ME\$2026	FIELD TRIPS-MES CLASS OF 2026	0.00	308.90
738.MES2027	FIELD TRIPS-MES CLASS OF 2027	0.00	14.42
738.MES2028	FIELD TRIPS-MES CLASS OF 2028	0.00	374.10
738.MUSIC	STUDENT DEPOSITS-MUSIC	0.00	16,047.38
738.WES2023	FIELD TRIPS-WES CLASS OF 2023	0.00	206.38
738.WES2024	FIELD TRIPS-WES CLASS OF 2024	0.00	2,113.85
738.WES2025	FIELD TRIPS-WES CLASS OF 2025	0.00	1,457.90
738.WES2026	FIELD TRIPS-WES CLASS OF 2026	0.00	1,890.40
738.WES2027	FIELD TRIPS-WES CLASS OF 2027	0.00	42.60
738.WES2028	FIELD TRIPS-WES CLASS OF 2028	0.00	275.00
814	WORKERS' COMP RESERVE	0.00	495,000.00
815	UNEMPLOYMENT RESERVE	0.00	300,000.00
821	RESERVE FOR ENCUMBRANCES	0.00	18,861,574.51
827	RESERVE FOR RETIREMENT CONTRIBUTIONS (ERS)	0.00	2,000,000.00
828	RESERVE FOR RETIREMENT CONTRIBUTIONS (TRS)	0.00	2,095,000.00
867	RESERVE FOR EMP BENEFITS & ACCD LIAB.	0.00	2,900,000.00
878.2	CAPITAL RESERVE #2 - \$7.5m Exp 051428	0.00	1,277,347.32
882	REPAIR RESERVE - 050318	0.00	102,372.32
909	FUND BALANCE	0.00	4,152,084.00
960	APPROPRIATIONS	0.00	90,069,729.00
980	REVENUES	0.00	75,568.40
	A Fund Totals:	130,609,677.74	130,609,677.74
2001	CASH IN TD BANK	1,138,838.77	0.00
391	DUE FROM GENERAL FUND	185,409.00	0.00
410	STATE & FEDERAL AID RECEIVABLE	1,700.00	0.00
446	FOOD INVENTORIES	1,997.48	0.00
522	EXPENDITURES	2,643.68	0.00
599	APPROPRIATED FUND BALANCE	1,295,000.00	0.00
630	DUE TO GENERAL FUND	0.00	1,129,338.75
631	DUE TO OTHER GOV'TS - SALES TAX	0.00	1,422.32
691	COLLECTIONS IN ADVANCE	0.00	143,608.42
9/11/2023 11·26 AM			Page



Account	Description	Debits	Credits
C 821	RESERVE FOR ENCUMBRANCES	0.00	74,886.79
C 845	RESERVE FOR FOOD INVENTORIES	0.00	1,997.48
; 909	FUND BALANCE	22,721.59	0.00
; 960	APPROPRIATIONS	0.00	1,295,000.00
980	REVENUES	0.00	2,056.76
	C Fund Totals:	2,648,310.52	2,648,310.52
CM 2002	ECA Cash	210,357.79	0.00
CM 909	Fund Balance, Unreserved	0.00	210,357.79
	CM Fund Totals:	210,357.79	210,357.79
M2 200	CASH TD BANK CHECKING (**1145)	58.01	0.00
M2 909	Fund Balance, Unreserved	972.03	0.00
M2 9231	NCSBO SCHOLARSHIP	0.00	922.03
M2 9234	Wm. F LAWRENCE MEMORIAL SCHOLARSHIP	0.00	4.13
M2 9235	JOHN PISANI SCHOLARSHIP FUND	0.00	103.88
	CM2 Fund Totals:	1,030.04	1,030.04
2001	CASH IN TD BANK	41,784.22	0.00
410	DUE FROM STATE & FEDERAL GOV'TS MISC	64,804.00	0.00
410 TITLE	DUE FROM STATE & FEDERAL GOV'TS ALL TITLE GRANTS	30,027.00	0.00
410 TRACT	DUE FROM STATE & FEDERAL GOV'TS TRACT	16,422.00	0.00
410 UPK	DUE FROM STATE & FEDERAL GOV'TS UPK GRANT	21,060.00	0.00
410.4201	DUE FROM STATE & FEDERAL GOV'TS SUMMER 4201	56,362.00	0.00
410.4408	DUE FROM STATE & FEDERAL GOV'TS-SUMMER 4408	101,590.00	0.00
410.611	DUE FROM STATE & FEDERAL GOV'TS-IDEA 611	256,601.41	0.00
410.619	DUE FROM STATE & FEDERAL GOV'TS-IDEA 619	2,766.56	0.00
440	DUE FROM OTHER GOV'TS	31,723.01	0.00
521	ENCUMBRANCES	302,788.85	0.00
522	EXPENDITURES	45,073.06	0.00
599	APPROPRIATED FUND BALANCE	827,843.44	0.00
630	DUE TO GENERAL FUND	0.00	647,484.44
821	RESERVE FOR ENCUMBRANCES	0.00	304,940.85
909	FUND BALANCE	2,151.18	0.00
960	ESTIMATED APPROPRIATIONS	0.00	827,843.44
980	REVENUES	0.00	20,728.00
	F Fund Totals:	1,800,996.73	1,800,996.73
N 200	TD CHECKING CAPITAL - 11	966,673.86	0.00
N 380	Accounts Receivable	18,673.20	0.00
N 391	DUE FROM GENERAL FUND	3,036,000.00	0.00
N 521	Encumbrances	5,417,308.46	0.00
N 599	Appropriated Fund Balance	57,864,213.77	0.00
N 630	DUE TO GENERAL FUND	0.00	579,764.85
N 691.1	DEFERRED INFLOW OF RESOURCES	0.00	18,673.20
N 821	Reserve for Encumbrances	0.00	5,417,308.46
N 909	Fund Balance, Unreserved	0.00	3,422,909.01
N 960	Appropriations	0.00	57,864,213.77
	HN Fund Totals:	67,302,869.29	67,302,869.29
2001	CASH IN TD DEBT SERVICE ACCT	54,140.14	0.00



Account	Description	Debits	Credits
V 909	FUND BALANCE, UNRESERVED	0.00	54,140.14
	V Fund Totals:	54,140.14	54,140.14
	Grand Totals:	202,627,382.25	202,627,382.25



Account	Description	Debits	Credits
A 2001	CASH CHECKING TD BANK **20	1,404,168.45	0.00
2001PAY	CASH CHECKING TD BANK **53 payroll	784.95	0.00
2001TA	CASH CHECKING TD BANK **29 trust and agency	47,831.17	0.00
2002	CASH DEPOSIT ACCOUNT TD BANK **02	1,371,919.94	0.00
2008	CASH ONLINE DEPOSITS	272,472.94	0.00
2009	TD RISK RETENTION	0.00	2,406.57
2011	CASH DEPOSIT ACCOUNT NYCLASS	14,980,544.85	0.00
2012	CASH DEPOSIT ACCOUNT HANOVER	511,401.45	0.00
210	PETTY CASH	45.11	0.00
250	TAXES RECEIVABLE, CURRENT	1,082,806.16	0.00
3801	DUE FROM WEE FRIENDS NURSERY SCHOOL	6,584.29	0.00
3802	ACCOUNTS RECEIVABLE (FACILITIES)	2,600.00	0.00
3803	ACCOUNTS RECEIVABLE BENEFITS GROUP INSURANCE	8,607.46	0.00
3911	DUE FROM CAPITAL H-FUND	577,449.81	0.00
3913	DUE FROM LUNCH FUND	771,146.52	0.00
3914	DUE FROM FEDERAL FUND	825,308.91	0.00
410	DUE FROM STATE & FEDERAL GOV'TS	1,331,361.90	0.00
440	DUE FROM OTHER GOV'TS	9,383.43	0.00
600	ACCOUNTS PAYABLE	0.00	34,188.65
601	ACCRUED LIABILITIES	0.00	753,396.92
6301	DUE TO CAPITAL FUND	0.00	3,036,000.00
631	DUE TO OTHER GOV'TS	0.00	1,152,509.50
632	DUE TO TEACHERS' RETIREMENT SYSTEM	0.00	4,067,677.31
637	DUE TO EMPLOYEES' RETIREMENT SYSTEM	0.00	260,126.00
687	COMPENSATED ABSENCES	0.00	250,590.12
691	DEFERRED REVENUES	0.00	16,903.78
718.1	EMPLOYEE RETIREMENT ERS	0.00	15,258.37
720.1	GROUP INSURANCE MEDICAL ACTIVE EMPLOYEES and LOA	0.00	252,003.05
720.10	LIFE INSURANCE	0.00	503.84
720.11	GROUP INSURANCE AFLAC	0.00	8,479.56
720.2	GROUP INSURANCE MEDICAL RETIREES	0.00	27,806.88
720.3	GROUP INSURANCE MEDICAL SURVIVING SPOUSES	52,344.92	0.00
720.4	GROUP INSURANCE MEDICAL COBRA	11,186.60	0.00
720.5	DENTAL	0.00	4,468.67
720.6	GROUP INSURANCE EXCESS MAJOR MEDICAL	0.00	9,732.01
720.8	FLEXIBLE SPENDING ACCOUNT - MEDICAL	0.00	1,204.36
721	NYS INCOME TAX	243.29	0.00
722	FEDERAL INCOME TAX	872.45	0.00
726FICA	FICA TAX	485.18	0.00
726MED	MEDICARE TAX	113.47	0.00
727.1	ERS RETIREMENT LOAN	0.00	5,378.50
738.FL2023	FIELD TRIPS-FL CLASS OF 2023	303.84	0.00
738.FL2024	FIELD TRIPS-FL CLASS OF 2024	0.00	557.58
738.FL2025	FIELD TRIPS-FL CLASS OF 2025	0.00	532.47
738.FL2026	FIELD TRIPS-FL CLASS OF 2026	0.00	166.42
738.FL2027	FIELD TRIPS-FL CLASS OF 2027	48.41	0.00
9/13/2023 8:31 A	SM		Page



Account	Description	Debits	Credits
A 738.FL2028	FIELD TRIPS-FL CLASS OF 2028	132.40	0.00
A 738.FLBLDG	FIELD TRIPS-FL BUILDING WIDE	0.00	3.32
A 738.GUIDANCE	STUDENT DEPOSITS-GUIDANCE	0.00	24,731.40
A 738.HORIZONS	FIELD TRIPS-HORIZONS	0.00	52.00
A 738.LIFESKILL	LIFE SKILLS PROGRAM	0.00	2,477.98
A 738.MES2023	FIELD TRIPS-MES CLASS OF 2023	0.00	389.30
A 738.MES2024	FIELD TRIPS-MES CLASS OF 2024	0.00	27.22
A 738.MES2025	FIELD TRIPS-MES CLASS OF 2025	0.00	88.59
A 738.MES2026	FIELD TRIPS-MES CLASS OF 2026	0.00	308.90
A 738.ME\$2027	FIELD TRIPS-MES CLASS OF 2027	0.00	14.42
A 738.MES2028	FIELD TRIPS-MES CLASS OF 2028	0.00	374.10
A 738.MUSIC	STUDENT DEPOSITS-MUSIC	0.00	14,000.34
A 738.WES2023	FIELD TRIPS-WES CLASS OF 2023	0.00	206.38
A 738 WES2024	FIELD TRIPS-WES CLASS OF 2024	0.00	2,113.85
A 738.WES2025	FIELD TRIPS-WES CLASS OF 2025	0.00	1,457.90
A 738.WES2026	FIELD TRIPS-WES CLASS OF 2026	0.00	1,890.40
A 738.WES2027	FIELD TRIPS-WES CLASS OF 2027	0.00	42.60
A 738.WES2028	FIELD TRIPS-WES CLASS OF 2028	0.00	275.00
A 814	WORKERS' COMP RESERVE	0.00	495,000.00
A 815		0.00	300,000.00
× 821	RESERVE FOR ENCUMBRANCES	0.00	572,183.00
		0.00	2,000,000.00
A 827	RESERVE FOR RETIREMENT CONTRIBUTIONS (ERS)	0.00	2,095,000.00
A 828	RESERVE FOR RETIREMENT CONTRIBUTIONS (TRS)		
A 867	RESERVE FOR EMP BENEFITS & ACCD LIAB.	0.00	2,900,000.00
A 878.2	CAPITAL RESERVE #2 - \$7.5m Exp 051428	0.00	1,277,347.32
A 882	REPAIR RESERVE - 050318	0.00	102,372.32
A 909	FUND BALANCE	0.00	3,579,901.00
2 2004	A Fund Totals: CASH IN TD BANK	23,270,147.90 1,129,318.21	23,270,147.90 0.00
2001			,
391		185,409.00	0.00
C 410	STATE & FEDERAL AID RECEIVABLE	14,562.00	0.00
C 446	FOOD INVENTORIES	1,997.48	0.00
C 510	ESTIMATED REVENUE	0.00	0.00
C 600	ACCOUNTS PAYABLE	0.00	175,797.35
C 630	DUE TO GENERAL FUND	0.00	956,555.52
C 631	DUE TO OTHER GOV'TS - SALES TAX	0.00	1,422.32
C 691	COLLECTIONS IN ADVANCE	0.00	143,348.82
C 821	RESERVE FOR ENCUMBRANCES	0.00	74,886.79
C 845	RESERVE FOR FOOD INVENTORIES	0.00	1,997.48
C 909	FUND BALANCE	22,721.59	0.00
	C Fund Totals:	1,354,008.28	1,354,008.28
		210,357.79	0.00
CM 2002	ECA Cash	210,001.10	
CM 2002 CM 510	ECA Cash Estimated Revenue	0.00	0.00
CM 510			
	Estimated Revenue	0.00	0.00 0.00 0.00



Account	Description	Debits	Credits
CM 960	Appropriations	0.00	0.00
	CM Fund Totals:	210,357.79	210,357.79
CM2 200	CASH TD BANK CHECKING (**1145)	58.01	0.00
CM2 510	Estimated Revenue	0.00	0.00
M2 521	Encumbrances	0.00	0.00
CM2 599	Appropriated Fund Balance	0.00	0.00
CM2 909	Fund Balance, Unreserved	972.03	0.00
M2 9231	NCSBO SCHOLARSHIP	0.00	922.03
M2 9234	Wm. F LAWRENCE MEMORIAL SCHOLARSHIP	0.00	4.13
M2 9235	JOHN PISANI SCHOLARSHIP FUND	0.00	103.88
M2 960	Appropriations	0.00	0.00
	CM2 Fund Totals:	1,030.04	1,030.04
2001	CASH IN TD BANK	40,434.22	0.00
410	DUE FROM STATE & FEDERAL GOV'TS MISC	64,804.00	0.00
410 TITLE	DUE FROM STATE & FEDERAL GOV'TS ALL TITLE GRANTS	30,027.00	0.00
410 TRACT	DUE FROM STATE & FEDERAL GOV'TS TRACT	16,422.00	0.00
410 UPK	DUE FROM STATE & FEDERAL GOV'TS UPK GRANT	117,510.00	0.00
410.4201	DUE FROM STATE & FEDERAL GOV'TS SUMMER 4201	56,362.00	0.00
410.4408	DUE FROM STATE & FEDERAL GOV'TS-SUMMER 4408	101,590.00	0.00
410.611	DUE FROM STATE & FEDERAL GOV'TS-IDEA 611	256,601.41	0.00
410.619	DUE FROM STATE & FEDERAL GOV'TS-IDEA 619	7,486.56	0.00
440	DUE FROM OTHER GOV'TS	148,130.48	0.00
600	ACCOUNTS PAYABLE	0.00	14,058.00
630	DUE TO GENERAL FUND	0.00	825,308.85
821	RESERVE FOR ENCUMBRANCES	0.00	5,190.62
909	FUND BALANCE	5,189.80	0.00
	F Fund Totals:	844,557.47	844,557.47
N 200	TD CHECKING CAPITAL - 11	964,358.82	0.00
N 380	Accounts Receivable	18,673.20	0.00
N 391	DUE FROM GENERAL FUND	3,036,000.00	0.00
N 510	Estimated Revenue	0.00	0.00
IN 630	DUE TO GENERAL FUND	0.00	577,449.81
N 691.1	DEFERRED INFLOW OF RESOURCES	0.00	18,673.20
N 821	Reserve for Encumbrances	0.00	5,417,308.46
N 909	Fund Balance, Unreserved	1,994,399.45	0.00
0.504	HN Fund Totals:	6,013,431.47	6,013,431.47
C 521	Encumbrances	0.00	0.00
C 909	Fund Balance, Unreserved	0.00	0.00
2001		0.00 54,140.14	0.00 0.00
2001	CASH IN TD DEBT SERVICE ACCT	54, 140. 14 0.00	0.00
' 510 ' 501	ESTIMATED REVENUE	0.00	0.00
7521			
7 599		0.00	0.00
/ 909	FUND BALANCE, UNRESERVED	0.00	54,140.14
/ 960	APPROPRIATIONS	0.00	0.00
980	REVENUES	0.00	0,00
/13/2023 8:31 A	M		Page





Account	Description		Debits	Credits
		V Fund Totals:	54,140.14	54,140.14
		Grand Totals:	31,747,673.09	31,747,673.09

4/4